

# A G E N D A BOARD OF EDUCATION MEETING RIVERSIDE UNIFIED SCHOOL DISTRICT Board Room 6735 Magnolia Avenue, Riverside, California

BOARD OF EDUCATION:
MRS. PATRICIA
LOCK-DAWSON,
PRESIDENT
MR. TOM HUNT,
VICE PRESIDENT
MRS. KATHY ALLAVIE,
CLERK
MRS. GAYLE CLOUD
AND MR. BRENT LEE,
MEMBERS

Closed Session – 4:30 p.m.

August 11, 2014

Open Session – 5:30 p.m.

Upon request, this agenda will be made available in appropriate alternative formats to persons with disabilities, as required by Section 202 of the Americans with Disabilities Act of 1990. Any person with a disability who requires a modification of accommodation in order to participate in a meeting should direct such request to the District Superintendent at 788-7135, Ext. 80402 at least 48 hours before the meeting, if possible.

As required by Government Code 54957.5, agenda materials can be reviewed by the public at the District's administrative offices, Reception Area, First Floor, 3380 Fourteenth Street, Riverside, California.

At approximately 9:00 p.m., the Board of Education will determine which of the remaining agenda items can be considered and acted upon prior to 9:30 p.m., and may continue all other items on which additional time is required until a future meeting. All meetings are scheduled to end at 9:30 p.m.

CALL MEETING TO ORDER - 4:30 p.m.

# ESTABLISHMENT OF A QUORUM OF THE BOARD OF EDUCATION

### PUBLIC PARTICIPATION ON CLOSED SESSION MATTERS

### **CLOSED SESSION**

The Board of Education will recess to Closed Session at 4:30 p.m. to discuss:

- 1. Consideration of Pupil Services Matters Pursuant to Education Code Sections 35146 and 48918
- 2. Consideration of Public Employee Appointments Pursuant to Government Code Section 54957.6

Title: Elementary School Assistant Principal, Middle School Assistant Principal, and Assistant Director Mechanical and Communications Trades

#### **RECONVENE OPEN SESSION**

The Board of Education will convene in Open Session at 5:30 p.m.

### PLEDGE OF ALLEGIANCE

The Pledge of Allegiance to our flag will be led by Board Vice President Tom Hunt.

### <u>SECTION A – DISTRICT SUPERINTENDENT'S REPORT</u>

### **SECTION B – PUBLIC INPUT**

Public Input provides an opportunity for citizens to make suggestions, identify concerns, or request information about matters affecting the school District for items <u>NOT</u> on the agenda. Complaints against employees will normally be heard in Closed Session, and the District's complaint procedure should be followed before discussion with the Board.

Individuals or groups who wish to address the Board are requested to fill out a "Request to Address the Board of Education" card located on the table at the back of the Board Room. Comments or presentations should be limited to three minutes or less.

Pursuant to the Brown Act, Board of Education members cannot discuss or take action on any item which does not appear on the Consent and Action Calendars of the agenda. The Board of Education may provide a reference to staff or other resources of information, request staff to report back at a subsequent meeting, or direct staff to place an item on a future agenda.

### SECTION C – DISTRICT EMPLOYEE GROUP REPORT

C.1 RCTA Presentation by Mr. Tim Martin, President, Riverside City Teachers Association

District Superintendent

Mr. Tim Martin will report on the activities and accomplishments of the Riverside City Teachers Association (RCTA).

### **SECTION D - CONSENT**

Marrad	Cocondod	Viota	
Moved	Seconded	Vote	

All items listed under the Consent Calendar are considered by the Board to be routine and will be enacted by the Board in one motion. There will be no discussion of these items prior to the time the Board votes on the motion unless members of the Board request specific items to be removed from the Consent Calendar.

### **D.1** Minutes of Board Meeting

District Superintendent Consent 1-6

July 28, 2014 – Regular Board Meeting

# D.2 Employment Agreement for the Assistant Superintendent, Curriculum and Instruction, K-12

District Superintendent Consent

The Board of Education will consider the approval of the Employment Agreement for the Assistant Superintendent, Curriculum and Instruction, K-12.

D.3 Warrant List No. 2

Deputy Supt. Business Consent 8-14

The payment for the purchase of goods, materials, and services is done in school districts with checks called warrants.

Warrant lists are presented to the Board of Education for ratification.

**D.4** Change Orders

Deputy Supt. Business

Consent 15-29

Approval of Change Order No. 1 – Bid No. 2013/14-15 – Category 10 – Glass and Glazing – Liberty Elementary School Wing Addition

A change is recommended in the scope of work for the Glass and Glazing category at the Liberty Elementary School Wing Addition.

Approval of Change Order No. 3 – Bid No. 2013/14-19 – Category 14 – Electrical – Liberty Elementary School Wing Addition

A change is recommended in the scope of work for the Electrical category at the Liberty Elementary School Wing Addition.

Approval of Change Order No. 1 – Bid No. 2013/14-51 – Security Upgrades – Group C – Castle View Elementary School and John W. North High School.

A change is recommended in the scope of work for the Security Upgrades Project – Group C – Castle View Elementary School and John W. North High School.

Approval of Change Order No. 1 – Bid No. 2013/14-52 – Restroom Renovation – Monroe Elementary School

A change is recommended in the scope of work for the Restroom Renovation at Monroe Elementary School.

D.5 Investment Report for Quarter Ending June 30, 2014

Deputy Supt. Business Consent 3

30-54

A status report on the District's funds and investments may be prepared on a quarterly basis for the Superintendent's and the Board of Education's information.

# D.6 Approval of a Memorandum of Understanding Between Riverside Unified School District and Its Employees Represented by the Riverside City Teachers Association

Deputy Supt. Consent Business

It is recommended that the Board of Education approve a Memorandum of Understanding for employees represented by the Riverside City Teachers Association.

# D.7 Recommended Actions From the Administrative Hearing Panel and/or the Executive Director, Pupil Services/SELPA and Adoption of the Findings of Fact for All Approved Cases

Exec. Director Consent Confidential Pupil Serv./SELPA Insert

55-56

### **Case for Denial of Readmission After Expulsion**

Education Code Section 48916 requires a review of all expelled students for readmission. Students who have not satisfied the conditions of the Rehabilitation Plan that was ordered when the student was expelled or who continue to pose a danger to students or staff or of disruption to the instructional process, may be denied readmission to the schools of the district.

The Board of Education must act to continue the assignment of the student to an alternative educational placement per Rules & Regulations #5144.1.

Student Case: #2012-04P

### **Case for Reinstatement After Suspended Expulsion**

Education Code Section 48917 provides that a student on a suspended expulsion may be reinstated by action of the Board of Education when the student has satisfactorily completed the conditions identified in the Rehabilitation Plan ordered at the time the student was expelled.

Student Case: #2013-009

### D.8 Certificated Personnel Assignment Order CE 2014/15-02

Asst. Supt. Consent 57-64 Personnel

The latest District's management, certificated personnel actions are presented to the Board of Education for approval.

# D.9 Classified/Non-Classified Personnel Assignment Order CL 2014/15-02

The latest District's classified personnel actions are presented to the Board of Education for approval.

Asst. Supt. Co Personnel

Consent 65-73

### **SECTION E – REPORT/DISCUSSION**

# E.1 Update From REACH Leadership Academy School of Math, Science and Technology

Deputy Supt. Business Report 74-89

REACH Leadership Academy School of Math, Science and Technology will present an update to the Board of Education.

# **E.2** Early Childhood Programs and Head Start Governance Training

Deputy Supt. Business Report 90-110

The Program Development staff will present an overview of the District's Early Childhood programs and provide required Head Start Governance Training.

### **E.3** Summer Work Projects Update

Asst. Supt. Operations

Report 111-121

The Board of Education will receive an update on the Operations Division Summer Projects.

# SECTION F - CONCLUSION

- **F.1** Board Members' Comments
- F.2 Agenda Items for Future Meetings Monday, September 2, 2014 – Regular Board Meeting

### **ADJOURNMENT**

The next regular meeting of the Board of Education is scheduled for Monday, September 2, 2014. The meeting will be called to order at 4:30 p.m. in the Board Room at 6735 Magnolia Avenue, Riverside, California. The Board will adjourn to Closed Session from 4:30 to 5:30 p.m., at which time the Board of Education will reconvene in Open Session.

This is an uncorrected copy of Board Minutes. The Minutes do not become official until they are approved by the Board at the next meeting.

# RIVERSIDE UNIFIED SCHOOL DISTRICT MINUTES OF THE REGULAR MEETING OF THE BOARD OF EDUCATION MONDAY, JULY 28, 2014 BOARD ROOM 6735 MAGNOLIA AVENUE, RIVERSIDE, CALIFORNIA

### **CALL THE MEETING TO ORDER**

Mrs. Lock-Dawson, Board President, called the meeting to order at 4:00 p.m.

### **MEMBERS PRESENT**

Mrs. Lock-Dawson, President; Mr. Tom Hunt, Vice President; Mrs. Kathy Allavie, Board Clerk; Mrs. Gayle Cloud, Member; and Mr. Brent Lee, Member.

Also present were District Superintendent, Dr. David C. Hansen, members of the staff, and other interested citizens.

### **PUBLIC PARTICIPATION ON CLOSED SESSION MATTERS**

There were no requests received to address the Board members regarding Closed Session items.

The Board adjourned to Closed Session at 4:02 p.m.

### **CLOSED SESSION**

- Consideration of Pupil Services Matters Pursuant to Education Code Sections 35146 and 48918
- 2. Conference With Labor Negotiator Pursuant to Government Code Section 54957.6

District Representative: David C. Hansen, Ed.D., District Superintendent

Employee Organization: Riverside City Teachers Association

California School Employees Association

3. Conference With Labor Negotiator Pursuant to Government Code Section 54957.6

District Representative: David C. Hansen, Ed.D., District Superintendent

Unrepresented Employees: Deputy and Assistant Superintendents

4. Consideration of Public Employee Appointment Pursuant to Government Code Section 54957.6

Title: Elementary School Principal, High School Assistant Principal, Lincoln Continuation School Principal, and Assistant Superintendent, Curriculum and Instruction K-12

5. Consideration of Public Employee Discipline/Dismissal/Release Pursuant to Government Code Section 54957

### **RECONVENE OPEN SESSION**

The Board reconvened in Open Session at 5:37 p.m. Mrs. Lock-Dawson announced that the following actions were taken by the Board during Closed Session as introduced by Dr. Hansen:

It was moved by Mrs. Allavie and seconded by Mrs. Cloud to appoint Ms. Patricia Tran, Principal, Louisa May Alcott Elementary School; Ms. Pamela Mshana, Principal, Abraham Lincoln Continuation School; Ms. Diana Ochoa, Assistant Principal, John W. North High School; and Mr. Antonio Garcia, Assistant Superintendent, Curriculum and Instruction, K-12:

AYES: Cloud, Hunt, Lee, Allavie, Lock-Dawson

NOES: None ABSENT: None ABSTAIN: None

### PLEDGE OF ALLEGIANCE

The Pledge of Allegiance to our flag was led by Mr. Antonio Garcia, Assistant Superintendent, Curriculum and Instruction, K-12.

### **SECTION A - PRESENTATION**

### A.1 Southern California Gas Company Rebate Check

The Southern California Gas Company presented the District with a rebate check in the amount of \$60,251.16.

### **SECTION B – District Superintendent's Report**

Dr. Hansen stated that he was excited and a little nervous with this being his first Board meeting. He reported that he has started his 90 meetings in 90 days plus visiting various sites throughout the District. Dr. Hansen reminded the Board of the upcoming governance workshops, two before the end of the year and two during the first part of next year. He thanked Mrs. Susan Mills, Assistant Superintendent, Department of Personnel Leadership and Development, and her team for their hard work in the hiring of so many outstanding certificated and classified employees. He introduced Mrs. Lynn Carmen Day, Chief Academic Officer, who gave a brief overview of the two reports that will be given during the Report/Discussion portion of the agenda and the two Action items.

### **SECTION C - PUBLIC INPUT**

The following individual addressed the Board members: Ms. Bianca Washington spoke to the Board regarding Common Core.

### SECTION D – DISTRICT EMPLOYEE GROUP REPORTS

**D.1** Riverside Council PTA Presentation by Ms. Sandie Page, President No report was given by the Riverside Council PTA

# D.2 CSEA Presentation by Daniel Rudd, President, Riverside Unified School District, Chapter #506

Mr. Daniel Rudd reported on the activities and accomplishments of the California School Employees Association (CSEA)

### **SECTION E – CONSENT**

Approval of the Consent Calendar was moved by Mr. Lee and seconded by Mrs. Allavie and approved by members present, with the exception of Item E-3 which was pulled for discussion, with the following roll call vote:

AYES: Cloud, Hunt, Lee, Allavie, Lock-Dawson

NOES: None ABSENT: None ABSTAIN: None

<u>Items in the Consent Calendar have been published with the agenda and copies are on file in the District administrative offices.</u>

### ITEM PULLED FOR DISCUSSION

E.3 Employment Agreements for the Deputy and Assistant Superintendents Item E.3 was moved by Mr. Hunt and seconded by Mrs. Cloud and was unanimously approved by members present with the following roll call vote:

AYES: Cloud, Hunt, Lee, Allavie, Lock-Dawson

NOES: None ABSENT: None ABSTAIN: None

### SECTION F - REPORT/DISCUSSION

### F.1 STEM Vision Ad Hoc Committee Report

Mrs. Lynn Carmen Day, Chief Academic Officer, indicated that the STEM Vision Ad Hoc Committee was providing a report on the mission, directional statements, site visitations and facility needs. She thanked the Committee, led by Mrs. Allavie, and recognized them for all their hard work. Mrs. Carmen Day introduced Mrs. Cheryl Simmons, Director, Secondary Education, Mr. Dale Moore, Principal, Riverside STEM Academy, Mr. Eric Mayhew, Riverside STEM Academy Teacher and Mr. Jon Mills, Principal, LPA Architects, Inc. who reviewed the PowerPoint presentation.

The following individuals addressed the Board members regarding this item: Ms. Bette Rowe discussed modular classrooms. She then introduced Mr. Michael Schmid who shared a video, as well as a packet on Gen 7 sustainable modular buildings, for the STEM Academy.

### F.2 Central Middle School – School of Arts, Innovation, and Choice

Mrs. Lynn Carmen Day, Chief Academic Officer, introduced Mrs. Lynn McCown, Principal, Central Middle School. Mrs. McCown reported on the Central Middle School – School of Arts, Innovation, and Choice along with a PowerPoint presentation.

# F.3 Disclosure of a Memorandum of Understanding Between Riverside Unified School District and Its Employees Represented by the Riverside City Teachers Association

Mr. Michael Fine, Deputy Superintendent, Business and Governmental Relations, explained that this Memorandum of Understanding addresses language regarding Article XVI-Leaves Section 3.A. It states that for purposes of accrual and use, one day

of sick leave equals 7  $\frac{1}{2}$  hours. He noted that this will be brought back at the next Board meeting for approval.

### **SECTION G – ACTION**

### G.1 Curricula Adoption for Moderate/Severe Special Education Programs

Mrs. Lynn Carmen Day, Chief Academic Officer, introduced Mrs. Connie Wahlin, Program Specialist, Special Education, Mrs. Cyndi Hartshorn, Program Specialist, and Mr. Andy Stetkevich, Staff Development Specialist, Special Education, who shared a PowerPoint presentation recommending approval of Common Core English Language Arts and Mathematics Curricula for moderate/severe special education K-adult programs. They noted that materials were on display at the District Office from June 19 – July 18, 2014.

The item was moved by Mrs. Cloud and seconded by Mr. Lee and was approved by the following roll call vote to adopt the Curricula Adoption for Moderate/Severe Special Education Programs as presented:

AYES: Cloud, Hunt, Lee, Allavie, Lock-Dawson

NOES: None ABSENT: None ABSTAIN: None

# G.2 Secondary Mathematics Options for Students With Individualized Education Plans (IEPs)

Mrs. Lynn Carmen Day, Chief Academic Officer, introduced Mrs. Theresa Butler, Instructional Services Specialist, 7-12 Mathematics, who reviewed a PowerPoint presentation requesting approval for students in special education math classes to take Math 1 for four semesters (2 years) with eligibility to earn 10 credits per year.

The item was moved by Mrs. Cloud and seconded by Mr. Lee and was approved by the following roll call vote to adopt the Secondary Mathematics Options for Students With Individualized Education Plans (IEP's) as presented:

AYES: Cloud, Hunt, Lee, Allavie, Lock-Dawson

NOES: None ABSENT: None ABSTAIN: None

# G.3 Resolution No. 2014/15-01 – Resolution of the Board of Education of the Riverside Unified School District Approving the Layoff of Classified Personnel

Mrs. Susan Mills, Assistant Superintendent, Department of Personnel Leadership and Development discussed that she was requesting the Board to adopt Resolution No. 2014/15-01 approving the layoff of classified personnel. She explained that these positions were being eliminated due to a lack of work or lack of funds; however a letter was sent to these employees that were affected giving them the opportunity to apply for positions that had already closed, and they had two weeks to apply.

The item was moved by Mr. Hunt and seconded by Mrs. Cloud and was approved by the following roll call vote to adopt Resolution No. 2014/15-01 — Resolution of the Board of Education of the Riverside Unified School District Approving the Layoff of Classified Personnel as presented:

AYES: Cloud, Hunt, Lee, Allavie, Lock-Dawson

NOES: None ABSENT: None ABSTAIN: None

### G.4 2014-15 Declaration of Need for Fully Qualified Educators

Mrs. Susan Mills, Assistant Superintendent, Department of Personnel Leadership and Development is requesting approval of the 2014-15 Declaration of Need for Fully Qualified Educators and explained to the Board that each year, the California Commission on Teacher Credentialing requires all school districts to submit a Board approved Declaration of Need for Fully Qualified Educators prior to employing teachers with emergency permits and limited assignment permits.

The item was moved by Mr. Hunt and seconded by Mrs. Cloud and was approved by the following roll call vote to approve 2014-15 Declaration of Need for Fully Qualified Educators as presented:

AYES: Cloud, Hunt, Lee, Allavie, Lock-Dawson

NOES: None ABSENT: None ABSTAIN: None

### **SECTION H – CONCLUSION**

### H.1 Board Members' Comments

Mr. Brent Lee stated that he is greatful to the STEM Committee for all their hard work. He mentioned that last weekend his family joined the DLI parent activist group that meets regularly to arrange activities for their children. He said they met at Cellar Door Bookstore in the Canyon Crest Shopping Center where a UCR Professor read books to approximately 50 children. He noted after the reading that they all went to a local restaurant where they were spoken to in Spanish. In closing, Mr. Lee thanked Mrs. Allavie and Mr. Dale Moore for taking control of the STEM Academy, and he is looking forward to the Study Session.

Mrs. Allavie said that her husband was picking up their daughter from Malaysia after teaching there for a year. She stated that her daughter is very happy to be returning to the USA. Mrs. Allavie requested that the Board send a thinking of you letter to Cheryl Anderson who is recuperating. Mrs. Allavie is excited to watch STEM develop and for access to be made across the District, not only to STEM but other programs as well.

Mr. Hunt stated that he was very appreciative to those who provided the staff reports because they talked about research. He feels that this is very helpful for those that represent the public, and he thanked Mrs. Allavie as well for her involvement in the STEM process. Mr. Hunt is very excited about the partnerships that Mrs. McCown shared regarding the Central Middle School – School of Arts, Innovation and Choice.

Mrs. Cloud attended the K-2 Institute at Highland and stated how excited it was to see a room full of teachers and their principal learning how to teach reading. She said "hats off" to Andy Stetkevich and Judy Fuhrman whom everyone thought were great presenters. Mrs. Cloud read an excerpt from an article titled, "The Importance of Teaching Content by Karin Chenoweth, and will provide a copy of the article for each Board member.

Mrs. Lock-Dawson shared with the Board that she will not be in attendance at the August 11 Board meeting. She also said that she would like to thank the entire Board and Dr. Hanson for civility and productive discourse. She really appreciates the Board she sits on. Mrs. Lock-Dawson wishes all a happy rest of the summer.

# H.2 Next Board Meeting: August 11, 2014

#### **ADJOURNMENT**

Mrs. Lock-Dawson adjourned the Public Session at 7:45 p.m. in memory of Ms. Linda L. Thirion, former French teacher at Arlington High School.

Kathy Allavie Clerk Board of Education



# **Riverside Unified School District**

3380 14<sup>th</sup> Street • Riverside, CA • 92501

# **Board Meeting Agenda** August 11, 2014

Topic: Employment Agreement for the Assistant Superintendent, Curriculum and

Instruction, K-12

Presented by: David C. Hansen Ed.D., District Superintendent

Responsible

Party: David C. Hansen Ed.D., District Superintendent

Type of Item: Consent

Short Description: The Board of Education will consider the approval of the Employment

Agreement for the Assistant Superintendent, Curriculum and Instruction,

K-12.

### **DESCRIPTION OF AGENDA ITEM:**

The Board of Education is being asked to approve the employment agreement for the newly hired Assistant Superintendent of Curriculum and Instruction, K-12.

FISCAL IMPACT: None

**RECOMMENDATION:** It is recommended that the Board of Education approve the Employment Agreement for the Assistant Superintendent, Curriculum and Instruction, K-12.

**ADDITIONAL MATERIAL: None** 



# **Riverside Unified School District**

3380 14<sup>th</sup> Street • Riverside, CA • 92501

# Board Meeting Agenda August 11, 2014

Topic: Warrant List No. 2

Presented by: Jeannie Darnell, Account Clerk, Business Services

Responsible

Cabinet Member: Michael H. Fine, Deputy Superintendent Business Services and

Governmental Relations

Type of Item: Consent

Short Description: The payment for the purchase of goods, materials, and services is done in

school districts with checks called warrants. Warrant lists are presented to

the Board of Education for ratification.

### **DESCRIPTION OF AGENDA ITEM:**

B-Warrants in excess of \$2,000.00 issued since last period. Invoices for the claims have been checked and audited by the Business Office. Warrants for the claims have been prepared.

**FISCAL IMPACT:** \$8,798,140.20

**RECOMMENDATION:** It is recommended that the Board of Education approve the warrants.

**ADDITIONAL MATERIAL:** Warrant List No. 2

Attached: Yes

Consent Agenda — Page 1

# **RIVERSIDE UNIFIED SCHOOL DISTRICT**

# **Commercial Warrant Listing 2014 - 2015**

June 28, 2014 THRU July 18, 2014

B-Warrants In Excess of \$1,999.00 Issued Since Last Period
Fund Warrant Vendor Name

Claim	Date	Fund	Warrant	Vendor Name	Claim Amount
GENERAL FUND UNI			4.4005000	ADO GEDIVIGEO COMPANIV	<b>#</b> E 200 07
230072	07/01/2014	03	14805226	ARC SERVICES COMPANY	\$5,309.87
230074	07/01/2014	03	14805228	COPYLITE INC	\$3,963.10
230077	07/01/2014	03	14805230	SCHOOLWIRES, INC.	\$76,358.55
230082	07/01/2014	03	14805235	COMPLETE BUSINESS SYSTEMS	\$19,980.00
230085	07/01/2014	03	14805238	WAYFAIR LLC	\$2,776.32
230087	07/01/2014	03	14805240	SAN DIEGO MARRIOTT MISSION VALLEY	\$2,665.32
230089	07/01/2014	03	14805242	TOWN & COUNTRY HOTEL-CONVENTION CTR	\$3,593.94
230098	07/02/2014	03	14805770	WESTERN MUNICIPAL WATER DISTRICT	\$22,754.03
230113	07/02/2014	03	14805785	AT&T MOBILITY	\$6,512.56
230120	07/02/2014	03	14805792	AREY JONES EDUCATIONAL SOLUTIONS	\$2,009.14
230121	07/02/2014	03	14805793	AREY JONES EDUCATIONAL SOLUTIONS	\$7,673.45
230124	07/02/2014	03	14805796	AREY JONES EDUCATIONAL SOLUTIONS	\$3,388.01
230128	07/02/2014	03	14805800	AREY JONES EDUCATIONAL SOLUTIONS	\$2,745.50
230130	07/02/2014	03	14805802	AREY JONES EDUCATIONAL SOLUTIONS	\$2,770.13
230131	07/02/2014	03	14805803	AREY JONES EDUCATIONAL SOLUTIONS	\$6,891.94
230136	07/02/2014	03	14805808	AREY JONES EDUCATIONAL SOLUTIONS	\$4,561.35
230137	07/02/2014	03	14805809	AREY JONES EDUCATIONAL SOLUTIONS	\$4,561.35
230140	07/02/2014	03	14805812	AREY JONES EDUCATIONAL SOLUTIONS	\$2,447.70
230146	07/02/2014	03	14805817	AREY JONES EDUCATIONAL SOLUTIONS	\$4,297.93
230149	07/02/2014	03	14805820	AREY JONES EDUCATIONAL SOLUTIONS	\$6,057.05
230150	07/02/2014	03	14805821	AREY JONES EDUCATIONAL SOLUTIONS	\$3,780.00
230161	07/02/2014	03	14805832	ARC SERVICES COMPANY	\$2,953.03
230168	07/02/2014	03	14805839	BEESON, TAYLER & BODINE, ATTORNEY AT LAW	\$4,124.87
230169	07/02/2014	03	14805840	AREY JONES EDUCATIONAL SOLUTIONS	\$3,496.70
230197	07/03/2014	03	14807710	NORTHWEST MOSQUITO AND VECTOR CONTROL DISTRICT	\$2,260.80
230213	07/03/2014	03	14807726	ETS STAR TECH. ASST. CTR.	\$7,985.44
230233	07/03/2014	03	14807745	HILTON	\$2,893.32
230235	07/03/2014	03	14807747	EDALCHEMY, INC.	\$2,158.20
230271	07/03/2014	03	14807783	TOWN & COUNTRY HOTEL-CONVENTION CTR	\$5,782.74
230276	07/03/2014	03	14807788	DOUBLE TREE HOTEL	\$2,954.45
230300	07/07/2014	03	14808918	CANON BUSINESS SOLUTIONS, INC., WEST	\$2,332.80
230310	07/07/2014	03	14808928	GINA AIREY CONSULTING, INC.	\$33,201.35
230334	07/07/2014	03	14808952	REACH LEADERSHIP ACADEMY	\$11,793.16
230351	07/07/2014	03	14808968	B&H PHOTO	\$24,522.13
230358	07/07/2014	03	14808975	STUDENT TRANSPORTATION OF AMERICA	\$26,926.50
230359	07/07/2014	03	14808976	STUDENT TRANSPORTATION OF AMERICA	\$4,706.46
230360	07/07/2014	03	14808977	STUDENT TRANSPORTATION OF AMERICA	\$12,510.82
230361	07/07/2014	03	14808978	STUDENT TRANSPORTATION OF AMERICA	\$10,680.14
230362	07/07/2014	03	14808979	STUDENT TRANSPORTATION OF AMERICA	\$33,518.98
230364	07/07/2014	03	14808981	STUDENT TRANSPORTATION OF AMERICA	\$28,670.90
230365	07/07/2014	03	14808982	STUDENT TRANSPORTATION OF AMERICA	\$15,668.80
230366	07/07/2014	03	14808983	STUDENT TRANSPORTATION OF AMERICA	\$127,540.14
230368	07/07/2014	03	14808985	STUDENT TRANSPORTATION OF AMERICA	\$13,367.57
230369	07/07/2014	03	14808986	STUDENT TRANSPORTATION OF AMERICA	\$93,897.81
230370	07/07/2014	03	14808987	STUDENT TRANSPORTATION OF AMERICA	\$18,882.92
230373	07/07/2014	03	14808990	STUDENT TRANSPORTATION OF AMERICA	\$9,062.54
230374	07/07/2014	03	14808991	STUDENT TRANSPORTATION OF AMERICA	\$9,032.32
230375	07/07/2014	03	14808992	STUDENT TRANSPORTATION OF AMERICA	\$64,269.33
230384	07/08/2014	03	14809824	PARENT INSTITUTE FOR QUALITY EDUCAT	\$11,780.00
230387	07/08/2014	03	14809827	FAGEN FRIEDMAN & FULFROST, LLP	\$13,374.90
230393	07/08/2014	03	14809833	NIC PARTNERS CONFIDENTIAL	\$6,296.40

000404	07/00/004 (	00	4.4000004	THE DODING ODOUR	<b>67.400.07</b>
230421	07/08/2014	03	14809861	THE BODINE GROUP	\$7,468.27
230429	07/08/2014	03	14809869	DATA IMPRESSIONS	\$7,560.00
230476	07/09/2014	03	14810212	MARRIOTT	\$4,569.12
230495 230509	07/09/2014 07/09/2014	03 03	14810229 14810243	THE BODINE GROUP	\$5,102.71 \$6,769.16
230509	07/09/2014	03	14810243	HOUGHTON MIFFLIN CO.	\$6,768.16 \$55,373.97
230528	07/10/2014	03	14812023	SAN DIEGO COUNTY SCHOOLS VOLUNTARY EMPLOYEES	\$2,116.80
230538	07/10/2014	03	14812023	CCS PRESENTATION SYS	\$4,585.60
230539	07/10/2014	03	14812034	AREY JONES EDUCATIONAL SOLUTIONS	\$9,974.81
230540	07/10/2014	03	14812034	JIM'S MUSIC CENTER, INC	\$10,864.70
230541	07/10/2014	03	14812036	WAXIE SANITARY SUPPLY	\$21,805.46
230541	07/10/2014	03	14812030	AREY JONES EDUCATIONAL SOLUTIONS AREY JONES EDUCATIONAL SOLUTIONS	\$36,663.68
230580	07/10/2014	03	14812075		\$2,720.00
230596	07/10/2014	03	14812090	YOUM-TZIB SOFTWARE SOLUTIONS, INC. LIBOLT, BARBARA O	\$2,444.79
230629	07/14/2014	03	14812640	SOUTHERN CALIFORNIA EDISON CO	\$29,644.03
230633	07/14/2014	03	14812644	HILTON	\$4,842.54
230642	07/14/2014	03	14812653	LPA ARCHITECTS	\$2,500.00
230658	07/14/2014	03	14812669	SUNSHINE GROWERS NURSERY	\$2,710.80
230668	07/14/2014	03	14812679	CLOVER ENTERPRISES	\$2,814.66
230672	07/14/2014	03	14812683	RIVERSIDE, CITY OF	\$2,041.21
230673	07/14/2014	03	14812684	CLOVER ENTERPRISES	\$3,421.34
230675	07/14/2014	03	14812686	CLOVER ENTERPRISES	\$3,061.56
230677	07/14/2014	03	14812688	CLOVER ENTERPRISES	\$3,110.94
230678	07/14/2014	03	14812689	CLOVER ENTERPRISES	\$3,110.94
230680	07/14/2014	03	14812691	RITE-WAY ROOF CORPORATION	\$118,318.70
230684	07/14/2014	03	14812695	WESTERN MUNICIPAL WATER DISTRICT	\$26,110.16
230697	07/15/2014	03	14814164	SAN DIEGO MARRIOTT MISSION VALLEY	\$5,813.64
230701	07/15/2014	03	14814168	FOLLETT SCHOOL SOLUTIONS, INC.	\$85,301.31
230731	07/15/2014	03	14814198	AGUA MANSA MRF, LLC	\$14,191.77
230733	07/15/2014	03	14814200	COPYLITE INC	\$2,328.00
230744	07/15/2014	03	14814211	DOCUMENT TRACKING SERVICES	\$9,555.00
230753	07/15/2014	03	14814220	CALIFORNIA SCHOOL BOARDS ASSOCIATION	\$20,933.00
230754	07/15/2014	03	14814221	CALIFORNIA SCHOOL BOARDS ASSOCIATION	\$5,250.00
230762	07/15/2014	03	14814229	TURF STAR, INC.	\$13,570.29
230763	07/15/2014	03	14814230	PARENT INSTITUTE FOR QUALITY EDUCAT	\$14,100.00
230766	07/15/2014	03	14814233	RIVERSIDE COUNTY OFFICE OF ED.	\$10,000.00
230767	07/15/2014	03	14814234	RUSD REVOLVING FUND	\$3,228.65
230777	07/16/2014	03	14814679	D & M MARTIN CONSTRUCTION, INC.	\$13,872.00
230838	07/16/2014	03	14814740	TURF STAR, INC.	\$2,650.27
230849	07/17/2014	03	14815575	WAXIE SANITARY SUPPLY	\$19,621.55
230856	07/17/2014	03	14815582	ON TARGET VOICE AND DATA, INC.	\$800,156.54
230892	07/17/2014	03	14815613	STATE TEACHERS' RETIREMENT SYSTEM	\$8,534.78
230911	07/18/2014	03	14816803	RIVERSIDE, CITY OF	\$168,508.40
230915	07/18/2014	03	14816807	REACH LEADERSHIP ACADEMY	\$34,650.00
230920	07/18/2014	03	14816812	RIDDELL/ ALL AMERICAN SPORTS GROUP	\$7,273.08
230922	07/18/2014	03	14816814	POLY HIGH SCHOOL ASB	\$5,138.76
230925	07/18/2014	03	14816817	DOCUMENT TRACKING SERVICES	\$10,535.00
230927	07/18/2014	03	14816819	AMS.NET, INC	\$9,579.06
230928	07/18/2014	03	14816820	PORTER, REBECCA A	\$2,171.41
230931	07/18/2014	03	14816823	BB&T INSURANCE SERVICES OF CALIFORNIA, INC.	\$5,706.33
				TOTAL FOR FUND 03	\$2,454,116.55
GENERAL FUND RE					c - ·
230068	07/01/2014	06	14805222	AAA ELECTRIC MOTOR SALES	\$5,419.30
230069	07/01/2014	06	14805223	A.C.C.E.S.S., INC.	\$8,363.50
230070	07/01/2014	06	14805224	APPLIED BEHAVIOR CONSULTANTS, INC.	\$4,453.15
230073	07/01/2014	06	14805227	RIVERSIDE, CITY OF	\$10,991.12
230076	07/01/2014	06	14805229	UCR REGENTS	\$24,666.66

230081	07/01/2014	06	14805234	CODY EDUCATIONAL ENTERPRISES, INC.	\$7,768.95
230090	07/01/2014	06	14805243	SCHOLASTIC, INC.	\$56,987.93
230092	07/01/2014	06	14805245	SCHOLASTIC, INC.	\$38,135.14
230116	07/02/2014	06	14805788	APPLE INC.	\$5,673.18
230117	07/02/2014	06	14805789	APPLE INC.	\$2,920.39
230118	07/02/2014	06	14805790	M & M COLLISON CENTER	\$2,919.62
230119	07/02/2014	06	14805791	OAK GROVE INSTITUTE	\$13,061.86
230122	07/02/2014	06	14805794	MIND STREAMS, LLC	\$14,774.00
230132	07/02/2014	06	14805804	AREY JONES EDUCATIONAL SOLUTIONS	\$4,326.81
230141	07/02/2014	06	14805813	HOPE, INC.	\$2,951.51
230148	07/02/2014	06	14805819	CENTER FOR AUTISM C.A.R.D.	\$21,353.81
230151	07/02/2014	06	14805822	CENTER FOR AUTISM C.A.R.D.	\$9,222.08
230159	07/02/2014	06	14805830	OXFORD TUTORING CENTER	\$26,010.00
230164	07/02/2014	06	14805835	CONTAINER BARGINS	\$2,694.00
230179	07/02/2014	06	14805849	AREY JONES EDUCATIONAL SOLUTIONS	\$2,732.43
230187	07/02/2014	06	14805857	SOMERSET EDUCATIONAL SERVICES INC.	\$13,263.53
230188	07/02/2014	06	14805858	SOCO GROUP, INC.	\$28,178.13
230189	07/02/2014	06	14805859	STUDENTNEST.COM	\$2,264.75
230216	07/03/2014	06	14807729	KERN RESOURCE CENTER	\$2,200.00
230241	07/03/2014	06	14807753	LAWN MOWER CENTER	\$12,882.66
230249	07/03/2014	06	14807761	BONNETT IRRIGATION	\$3,936.52
230251	07/03/2014	06	14807763	AREY JONES EDUCATIONAL SOLUTIONS	\$2,698.78
230256	07/03/2014	06	14807768	BRIGHT FUTURES ACADEMY LLC	\$72,195.81
230275	07/03/2014	06	14807787	DOUBLE TREE HOTEL	\$3,768.16
230324	07/07/2014	06	14808942	MONTGOMERY HARDWARE COMPANY	\$2,293.89
230340	07/07/2014	06	14808957	AMTECH ELEVATORS	\$2,650.00
230355	07/07/2014	06	14808972	DOUBLE TREE HOTEL	\$2,363.56
230356	07/07/2014	06	14808973	DOUBLE TREE HOTEL	\$5,908.90
230376	07/07/2014	06	14808993	EMQ FAMILIES FIRST	\$2,818.80
230379	07/08/2014	06	14809819	STARTING GATE EDUCATIONAL SERVICES	\$102,188.53
230381	07/08/2014	06	14809821	UP & MOVIN' PEDIATRIC PHYSICAL THERAPY PC	\$2,742.50
230382	07/08/2014	06	14809822	RIVERSIDE, CITY OF	\$12,439.74
230385	07/08/2014	06	14809825	PRO AUDIO VIDEO, INC.	\$16,219.48
230386	07/08/2014	06	14809826	RIVERSIDE ARTS COUNCIL	\$3,477.22
230389	07/08/2014	06	14809829	GERAGHTY-JENKINS, CATHLEEN A.	\$6,000.00
230392	07/08/2014	06	14809832	BEST, BEST, & KRIEGER, LLP	\$24,198.00
230399	07/08/2014	06	14809839	CODY EDUCATIONAL ENTERPRISES, INC.	\$5,379.29
230401	07/08/2014	06	14809841	BOYS & GIRLS CLUBS OF GREATER REDLANDS-RIVERSIDE	\$24,734.97
230403	07/08/2014	06	14809843	BOYS & GIRLS CLUBS OF GREATER REDLANDS-RIVERSIDE	\$2,325.33
230409	07/08/2014	06	14809849	COYNE & ASSOCIATES EDUCATION CORP.	\$14,845.76
230410	07/08/2014	06	14809850	RISE INTERPRETING, INC.	\$7,697.50
230414	07/08/2014	06	14809854	COYNE & ASSOCIATES EDUCATION CORP.	\$20,193.85
230418	07/08/2014	06	14809858	SMARDAN SUPPLY CO.	\$2,341.28
230433	07/08/2014	06	14809873	BONNETT IRRIGATION	\$2,579.50
230462	07/08/2014	06	14809901	WATERLINE TECHNOLOGIES, INC.	\$2,449.01
230478	07/09/2014	06	14810214	RIVERSIDE PUBLISHING CO.	\$30,490.28
230490	07/09/2014	06	14810224	CAROLYN E. WYLIE CENTER	\$7,000.00
230491	07/09/2014	06	14810225	MISSION INN	\$8,000.00
230493	07/09/2014	06	14810227	BLEEKER GLASS	\$2,257.50
230496	07/09/2014	06	14810230	ADI	\$11,087.75
230505	07/09/2014	06	14810239	ABC SCHOOL EQUIPMENT, INC.	\$3,950.20
230517	07/09/2014	06	14810251	WATERLINE TECHNOLOGIES, INC.	\$3,125.95
230526	07/10/2014	06	14812021	GERAGHTY-JENKINS, CATHLEEN A.	\$8,500.00
230573	07/10/2014	06	14812068	YOUR TRAVEL CENTER INC.	\$2,023.50
230585	07/10/2014	06	14812079	HOUGHTON MIFFLIN CO.	\$4,763.55
230601	07/10/2014	06	14812095	PRIEBE, SUZANNE M	\$2,156.04
230603	07/10/2014	06	14812097	VITAL RESEARCH, LLC	\$2,500.00

230604					
	07/10/2014	06	14812098	WATERLINE TECHNOLOGIES, INC.	\$8,500.79
230606	07/10/2014	06	14812100	ROBERTSON INDUSTRIES, INC	\$8,296.29
230609	07/10/2014	06	14812103	PALOS SPORTS	\$26,843.25
230614	07/10/2014	06	14812108	BRIGHT FUTURES ACADEMY LLC	\$28,917.80
230615	07/10/2014	06	14812109	BONNETT IRRIGATION	\$8,440.96
230622	07/10/2014	06	14812116	COURTYARD BY MARRIOTT	\$4,134.37
230623	07/10/2014	06	14812117	DOUBLE TREE HOTEL	\$10,636.02
230627	07/11/2014	06	14812392	RIVERSIDE, CITY OF	\$7,910.98
230651	07/14/2014	06	14812662	J. GLENNA CONSTRUCTION INC.	\$83,070.00
230682	07/14/2014	06	14812693	RUSSO, FLECK AND ASSOCIATES	\$52,829.34
230690	07/14/2014	06	14812701	RSD/TOTAL CONTROL	\$3,910.69
230770	07/16/2014	06	14814672	OAK GROVE INSTITUTE	\$6,501.26
230784	07/16/2014	06	14814686	RTA - RAPID TRANSIT AGENCY	\$2,000.00
230833	07/16/2014	06	14814735	SOCCI SPORT LLC.	\$12,629.00
230858	07/17/2014	06	14815584	PALOS SPORTS	\$25,752.87
230862	07/17/2014	06	14815588	AUTISM BEHAVIOR CONSULTANTS	\$13,117.02
230863	07/17/2014	06	14815589	AUTISM BEHAVIOR CONSULTANTS	\$33,540.83
230864	07/17/2014	06	14815590	AUTISM BEHAVIOR CONSULTANTS	\$20,541.12
230870	07/17/2014	06	14815594	CENTER FOR AUTISM C.A.R.D.	\$19,354.30
230891	07/17/2014	06	14815612	INTERNATIONAL BACCALAUREATE	\$3,000.00
230904	07/18/2014	06	14816796	OVERDRIVE , INC.	\$10,000.00
230934	07/18/2014	06	14816826	AMBERWICK CORPORATION	\$2,142.40
				TOTAL FOR FUND 06	\$1,150,584.95
CAFETERIA SPEC	IAL REVENUE FU	JND 13			* 1,1 22,2 2 2 2 2
230144	07/02/2014	13	14805816	SYSCO RIVERSIDE, INC.	\$3,559.72
230147	07/02/2014	13	14805818	SYSCO RIVERSIDE, INC.	\$2,150.22
230244	07/03/2014	13	14807756	O.P. SCHUMAN & SONS, INC.	\$14,301.96
230248	07/03/2014	13	14807760	HOLLANDIA DAIRY	\$9,801.79
230250	07/03/2014	13	14807762	A & R WHOLESALE DISTRIBUTORS INC	\$4,442.30
230259	07/03/2014	13	14807771	A & R WHOLESALE DISTRIBUTORS INC	\$3,033.21
230291	07/03/2014	13	14807803	US FOODSERVICE, INC JOSEPH WEBB	\$5,201.88
230326	07/07/2014	13	14808944	A & R WHOLESALE DISTRIBUTORS INC	\$5,465.92
230339	07/07/2014	13	14808956	DEMATTEO'S PIZZA	\$3,880.00
		13	14808984	GOLD STAR FOODS, INC.	\$5,984.53
230367	07/07/2014	13		, -	
230367 230453		13	14809892	US FOODS, INC.	
230453	07/07/2014 07/08/2014	13		US FOODS, INC.	\$2,185.65
230453 230457	07/07/2014 07/08/2014 07/08/2014	13 13	14809892 14809896	US FOODS, INC.	\$2,185.65 \$2,293.10
230453 230457 230460	07/07/2014 07/08/2014 07/08/2014 07/08/2014	13 13 13	14809892 14809896 14809899	US FOODS, INC. US FOODS, INC.	\$2,185.65 \$2,293.10 \$2,079.91
230453 230457 230460 230497	07/07/2014 07/08/2014 07/08/2014 07/08/2014 07/09/2014	13 13 13 13	14809892 14809896 14809899 14810231	US FOODS, INC. US FOODS, INC. US FOODS, INC.	\$2,185.65 \$2,293.10 \$2,079.91 \$3,027.08
230453 230457 230460 230497 230502	07/07/2014 07/08/2014 07/08/2014 07/08/2014 07/09/2014 07/09/2014	13 13 13 13 13	14809892 14809896 14809899 14810231 14810236	US FOODS, INC. US FOODS, INC. US FOODS, INC. GOLD STAR FOODS, INC.	\$2,185.65 \$2,293.10 \$2,079.91 \$3,027.08 \$4,657.46
230453 230457 230460 230497 230502 230503	07/07/2014 07/08/2014 07/08/2014 07/08/2014 07/09/2014 07/09/2014 07/09/2014	13 13 13 13 13 13	14809892 14809896 14809899 14810231 14810236 14810237	US FOODS, INC. US FOODS, INC. US FOODS, INC. GOLD STAR FOODS, INC. GOLD STAR FOODS, INC.	\$2,185.65 \$2,293.10 \$2,079.91 \$3,027.08 \$4,657.46 \$21,495.70
230453 230457 230460 230497 230502 230503 230504	07/07/2014 07/08/2014 07/08/2014 07/08/2014 07/09/2014 07/09/2014 07/09/2014	13 13 13 13 13 13 13	14809892 14809896 14809899 14810231 14810237 14810238	US FOODS, INC. US FOODS, INC. US FOODS, INC. GOLD STAR FOODS, INC. GOLD STAR FOODS, INC. GOLD STAR FOODS, INC.	\$2,185.65 \$2,293.10 \$2,079.91 \$3,027.08 \$4,657.46 \$21,495.70 \$11,759.36
230453 230457 230460 230497 230502 230503 230504 230506	07/07/2014 07/08/2014 07/08/2014 07/08/2014 07/09/2014 07/09/2014 07/09/2014 07/09/2014	13 13 13 13 13 13 13	14809892 14809896 14809899 14810231 14810236 14810237 14810238 14810240	US FOODS, INC. US FOODS, INC. US FOODS, INC. GOLD STAR FOODS, INC. GOLD STAR FOODS, INC. GOLD STAR FOODS, INC. GOLD STAR FOODS, INC.	\$2,185.65 \$2,293.10 \$2,079.91 \$3,027.08 \$4,657.46 \$21,495.70 \$11,759.36 \$4,094.45
230453 230457 230460 230497 230502 230503 230504 230506 230507	07/07/2014 07/08/2014 07/08/2014 07/08/2014 07/09/2014 07/09/2014 07/09/2014 07/09/2014 07/09/2014	13 13 13 13 13 13 13 13 13	14809892 14809896 14809899 14810231 14810236 14810237 14810238 14810240 14810241	US FOODS, INC. US FOODS, INC. US FOODS, INC. GOLD STAR FOODS, INC.	\$2,185.65 \$2,293.10 \$2,079.91 \$3,027.08 \$4,657.46 \$21,495.70 \$11,759.36 \$4,094.45 \$13,967.50
230453 230457 230460 230497 230502 230503 230504 230506 230507 230508	07/07/2014 07/08/2014 07/08/2014 07/08/2014 07/09/2014 07/09/2014 07/09/2014 07/09/2014 07/09/2014 07/09/2014	13 13 13 13 13 13 13 13 13 13	14809892 14809896 14809899 14810231 14810236 14810237 14810238 14810240 14810241 14810242	US FOODS, INC. US FOODS, INC. US FOODS, INC. GOLD STAR FOODS, INC.	\$2,185.65 \$2,293.10 \$2,079.91 \$3,027.08 \$4,657.46 \$21,495.70 \$11,759.36 \$4,094.45 \$13,967.50 \$17,572.00
230453 230457 230460 230497 230502 230503 230504 230506 230507 230508 230510	07/07/2014 07/08/2014 07/08/2014 07/08/2014 07/09/2014 07/09/2014 07/09/2014 07/09/2014 07/09/2014 07/09/2014 07/09/2014	13 13 13 13 13 13 13 13 13 13 13	14809892 14809896 14809899 14810231 14810236 14810237 14810240 14810241 14810242 14810244	US FOODS, INC. US FOODS, INC. US FOODS, INC. GOLD STAR FOODS, INC.	\$2,185.65 \$2,293.10 \$2,079.91 \$3,027.08 \$4,657.46 \$21,495.70 \$11,759.36 \$4,094.45 \$13,967.50 \$17,572.00 \$10,747.58
230453 230457 230460 230497 230502 230503 230504 230506 230507 230508 230510 230516	07/07/2014 07/08/2014 07/08/2014 07/08/2014 07/09/2014 07/09/2014 07/09/2014 07/09/2014 07/09/2014 07/09/2014 07/09/2014 07/09/2014	13 13 13 13 13 13 13 13 13 13 13 13	14809892 14809896 14809899 14810231 14810237 14810238 14810240 14810241 14810244 14810250	US FOODS, INC. US FOODS, INC. US FOODS, INC. GOLD STAR FOODS, INC.	\$2,185.65 \$2,293.10 \$2,079.91 \$3,027.08 \$4,657.46 \$21,495.70 \$11,759.36 \$4,094.45 \$13,967.50 \$17,572.00 \$10,747.58 \$7,375.09
230453 230457 230460 230497 230502 230503 230504 230506 230507 230508 230510 230516 230521	07/07/2014 07/08/2014 07/08/2014 07/08/2014 07/09/2014 07/09/2014 07/09/2014 07/09/2014 07/09/2014 07/09/2014 07/09/2014 07/09/2014	13 13 13 13 13 13 13 13 13 13 13 13 13	14809892 14809896 14809899 14810231 14810236 14810237 14810240 14810241 14810242 14810244 14810250 14810255	US FOODS, INC. US FOODS, INC. US FOODS, INC. GOLD STAR FOODS, INC. LEABO FOODS DIST., INC.	\$2,185.65 \$2,293.10 \$2,079.91 \$3,027.08 \$4,657.46 \$21,495.70 \$11,759.36 \$4,094.45 \$13,967.50 \$17,572.00 \$10,747.58 \$7,375.09 \$15,153.70
230453 230457 230460 230497 230502 230503 230504 230506 230507 230508 230510 230516 230521 230524	07/07/2014 07/08/2014 07/08/2014 07/08/2014 07/09/2014 07/09/2014 07/09/2014 07/09/2014 07/09/2014 07/09/2014 07/09/2014 07/09/2014 07/09/2014 07/09/2014	13 13 13 13 13 13 13 13 13 13 13 13 13 1	14809892 14809896 14809899 14810231 14810236 14810237 14810240 14810241 14810242 14810244 14810250 14810255 14810258	US FOODS, INC. US FOODS, INC. US FOODS, INC. GOLD STAR FOODS, INC. LEABO FOODS DIST., INC. LEABO FOODS DIST., INC.	\$2,185.65 \$2,293.10 \$2,079.91 \$3,027.08 \$4,657.46 \$21,495.70 \$11,759.36 \$4,094.45 \$13,967.50 \$17,572.00 \$10,747.58 \$7,375.09 \$15,153.70 \$14,623.50
230453 230457 230460 230497 230502 230503 230504 230506 230507 230508 230510 230516 230521 230524 230534	07/07/2014 07/08/2014 07/08/2014 07/08/2014 07/09/2014 07/09/2014 07/09/2014 07/09/2014 07/09/2014 07/09/2014 07/09/2014 07/09/2014 07/09/2014 07/09/2014 07/09/2014 07/09/2014	13 13 13 13 13 13 13 13 13 13 13 13 13 1	14809892 14809896 14809899 14810231 14810236 14810238 14810240 14810241 14810242 14810250 14810255 14810258 14810258	US FOODS, INC. US FOODS, INC. US FOODS, INC. GOLD STAR FOODS, INC. LEABO FOODS DIST., INC. LEABO FOODS DIST., INC. GOLD STAR FOODS, INC.	\$2,185.65 \$2,293.10 \$2,079.91 \$3,027.08 \$4,657.46 \$21,495.70 \$11,759.36 \$4,094.45 \$13,967.50 \$17,572.00 \$10,747.58 \$7,375.09 \$15,153.70 \$14,623.50 \$5,684.41
230453 230457 230460 230497 230502 230503 230504 230506 230507 230508 230510 230516 230521 230524 230534 230537	07/07/2014 07/08/2014 07/08/2014 07/08/2014 07/09/2014 07/09/2014 07/09/2014 07/09/2014 07/09/2014 07/09/2014 07/09/2014 07/09/2014 07/09/2014 07/09/2014 07/09/2014 07/09/2014 07/09/2014 07/10/2014	13 13 13 13 13 13 13 13 13 13 13 13 13 1	14809892 14809896 14809899 14810231 14810236 14810237 14810240 14810241 14810242 14810244 14810255 14810258 14812029 14812032	US FOODS, INC. US FOODS, INC. US FOODS, INC. GOLD STAR FOODS, INC. LEABO FOODS DIST., INC. LEABO FOODS DIST., INC. GOLD STAR FOODS, INC. GOLD STAR FOODS, INC.	\$2,185.65 \$2,293.10 \$2,079.91 \$3,027.08 \$4,657.46 \$21,495.70 \$11,759.36 \$4,094.45 \$13,967.50 \$17,572.00 \$10,747.58 \$7,375.09 \$15,153.70 \$14,623.50 \$5,684.41 \$3,415.92
230453 230457 230460 230497 230502 230503 230504 230506 230507 230508 230510 230516 230521 230524 230534 230537 230546	07/07/2014 07/08/2014 07/08/2014 07/08/2014 07/09/2014 07/09/2014 07/09/2014 07/09/2014 07/09/2014 07/09/2014 07/09/2014 07/09/2014 07/09/2014 07/09/2014 07/09/2014 07/09/2014 07/09/2014 07/10/2014 07/10/2014	13 13 13 13 13 13 13 13 13 13 13 13 13 1	14809892 14809896 14809899 14810231 14810236 14810237 14810240 14810241 14810241 14810250 14810255 14810258 14812029 14812032 14812041	US FOODS, INC. US FOODS, INC. US FOODS, INC. GOLD STAR FOODS, INC. LEABO FOODS DIST., INC. LEABO FOODS DIST., INC. GOLD STAR FOODS, INC. GOLD STAR FOODS, INC. GOLD STAR FOODS, INC. GOLD STAR FOODS, INC.	\$2,185.65 \$2,293.10 \$2,079.91 \$3,027.08 \$4,657.46 \$21,495.70 \$11,759.36 \$4,094.45 \$13,967.50 \$17,572.00 \$10,747.58 \$7,375.09 \$15,153.70 \$14,623.50 \$5,684.41 \$3,415.92 \$4,436.98
230453 230457 230460 230497 230502 230503 230504 230506 230507 230508 230510 230516 230521 230521 230524 230534 230537 230546 230549	07/07/2014 07/08/2014 07/08/2014 07/08/2014 07/09/2014 07/09/2014 07/09/2014 07/09/2014 07/09/2014 07/09/2014 07/09/2014 07/09/2014 07/09/2014 07/09/2014 07/09/2014 07/09/2014 07/09/2014 07/10/2014 07/10/2014	13 13 13 13 13 13 13 13 13 13 13 13 13 1	14809892 14809896 14809899 14810231 14810236 14810237 14810240 14810241 14810241 14810250 14810255 14810258 14812029 14812032 14812041 14812044	US FOODS, INC. US FOODS, INC. US FOODS, INC. GOLD STAR FOODS, INC. LEABO FOODS DIST., INC. LEABO FOODS DIST., INC. GOLD STAR FOODS, INC.	\$2,185.65 \$2,293.10 \$2,079.91 \$3,027.08 \$4,657.46 \$21,495.70 \$11,759.36 \$4,094.45 \$13,967.50 \$17,572.00 \$10,747.58 \$7,375.09 \$15,153.70 \$14,623.50 \$5,684.41 \$3,415.92 \$4,436.98 \$6,345.69
230453 230457 230460 230497 230502 230503 230504 230506 230507 230508 230510 230516 230521 230524 230534 230534 230534 230537 230546 230549 230552	07/07/2014 07/08/2014 07/08/2014 07/08/2014 07/09/2014 07/09/2014 07/09/2014 07/09/2014 07/09/2014 07/09/2014 07/09/2014 07/09/2014 07/09/2014 07/09/2014 07/09/2014 07/10/2014 07/10/2014 07/10/2014 07/10/2014	13 13 13 13 13 13 13 13 13 13 13 13 13 1	14809892 14809896 14809899 14810231 14810236 14810237 14810240 14810241 14810241 14810250 14810255 14810258 14812029 14812032 14812041 14812044 14812047	US FOODS, INC. US FOODS, INC. US FOODS, INC. GOLD STAR FOODS, INC. LEABO FOODS DIST., INC. LEABO FOODS DIST., INC. LEABO FOODS DIST., INC. GOLD STAR FOODS, INC.	\$2,185.65 \$2,293.10 \$2,079.91 \$3,027.08 \$4,657.46 \$21,495.70 \$11,759.36 \$4,094.45 \$13,967.50 \$17,572.00 \$10,747.58 \$7,375.09 \$15,153.70 \$14,623.50 \$5,684.41 \$3,415.92 \$4,436.98 \$6,345.69 \$4,364.55
230453 230457 230460 230497 230502 230503 230504 230506 230507 230508 230510 230516 230521 230524 230534 230534 230534 230537 230546 230549 230552 230586	07/07/2014 07/08/2014 07/08/2014 07/08/2014 07/09/2014 07/09/2014 07/09/2014 07/09/2014 07/09/2014 07/09/2014 07/09/2014 07/09/2014 07/09/2014 07/09/2014 07/09/2014 07/09/2014 07/10/2014 07/10/2014 07/10/2014 07/10/2014 07/10/2014	13 13 13 13 13 13 13 13 13 13 13 13 13 1	14809892 14809896 14809899 14810231 14810236 14810237 14810240 14810241 14810242 14810255 14810255 14810258 14812029 14812032 14812041 14812044 14812047 14812080	US FOODS, INC. US FOODS, INC. US FOODS, INC. GOLD STAR FOODS, INC. LEABO FOODS DIST., INC. LEABO FOODS DIST., INC. GOLD STAR FOODS, INC.	\$2,185.65 \$2,293.10 \$2,079.91 \$3,027.08 \$4,657.46 \$21,495.70 \$11,759.36 \$4,094.45 \$13,967.50 \$17,572.00 \$10,747.58 \$7,375.09 \$15,153.70 \$14,623.50 \$5,684.41 \$3,415.92 \$4,436.98 \$6,345.69 \$4,364.55 \$2,005.19
230453 230457 230460 230497 230502 230503 230504 230506 230507 230508 230510 230516 230521 230524 230534 230537 230546 230549 230552 230586 230589	07/07/2014 07/08/2014 07/08/2014 07/08/2014 07/09/2014 07/09/2014 07/09/2014 07/09/2014 07/09/2014 07/09/2014 07/09/2014 07/09/2014 07/09/2014 07/09/2014 07/09/2014 07/09/2014 07/10/2014 07/10/2014 07/10/2014 07/10/2014 07/10/2014 07/10/2014	13 13 13 13 13 13 13 13 13 13 13 13 13 1	14809892 14809896 14809899 14810231 14810236 14810237 14810240 14810241 14810242 14810255 14810255 14810258 14812029 14812032 14812041 14812044 14812047 14812080 14812083	US FOODS, INC. US FOODS, INC. US FOODS, INC. GOLD STAR FOODS, INC. LEABO FOODS DIST., INC. LEABO FOODS DIST., INC. GOLD STAR FOODS, INC. GOLD STAR FOODS DIST., INC. SUNRISE PRODUCE COMPANY	\$2,185.65 \$2,293.10 \$2,079.91 \$3,027.08 \$4,657.46 \$21,495.70 \$11,759.36 \$4,094.45 \$13,967.50 \$17,572.00 \$10,747.58 \$7,375.09 \$15,153.70 \$14,623.50 \$5,684.41 \$3,415.92 \$4,436.98 \$6,345.69 \$4,364.55 \$2,005.19 \$5,043.00
230453 230457 230460 230497 230502 230503 230504 230506 230507 230508 230510 230516 230521 230524 230534 230534 230534 230537 230546 230549 230552 230586	07/07/2014 07/08/2014 07/08/2014 07/08/2014 07/09/2014 07/09/2014 07/09/2014 07/09/2014 07/09/2014 07/09/2014 07/09/2014 07/09/2014 07/09/2014 07/09/2014 07/09/2014 07/09/2014 07/10/2014 07/10/2014 07/10/2014 07/10/2014 07/10/2014	13 13 13 13 13 13 13 13 13 13 13 13 13 1	14809892 14809896 14809899 14810231 14810236 14810237 14810240 14810241 14810242 14810255 14810255 14810258 14812029 14812032 14812041 14812044 14812047 14812080	US FOODS, INC. US FOODS, INC. US FOODS, INC. GOLD STAR FOODS, INC. LEABO FOODS DIST., INC. LEABO FOODS DIST., INC. GOLD STAR FOODS, INC.	\$2,185.65 \$2,293.10 \$2,079.91 \$3,027.08 \$4,657.46 \$21,495.70 \$11,759.36 \$4,094.45 \$13,967.50 \$17,572.00 \$10,747.58 \$7,375.09 \$15,153.70 \$14,623.50 \$5,684.41 \$3,415.92 \$4,436.98 \$6,345.69 \$4,364.55 \$2,005.19

230626	07/15/2014	13	14814161	HOLLANDIA DAIRY	\$4,693.13
230661	07/14/2014	13	14812672	P & R PAPER SUPPLY	\$2,039.69
230663	07/14/2014	13	14812674	P & R PAPER SUPPLY	\$10,418.02
230665	07/14/2014	13	14812676	P & R PAPER SUPPLY	\$9,577.94
230772	07/16/2014	13	14814674	POWELL, DOUG	\$2,330.00
230773	07/16/2014	13	14814675	HOLLANDIA DAIRY	\$5,564.11
230826	07/16/2014	13	14814728	A & R WHOLESALE DISTRIBUTORS INC	\$2,873.01
230827	07/16/2014	13	14814729	ARYZTA LLC	\$2,275.20
230880	07/17/2014	13	14815604	HMC ARCHITECTS	\$27,062.72
230883	07/17/2014	13	14815607	STATE BOARD OF EQUALIZATION	\$5,062.00
230894	07/17/2014	13	14815615	DJ CO-OPS	\$4,982.43
230901	07/18/2014	13	14816793	WEBB FOODSERVICE DESIGN CONSULTANTS, INC.	\$17,500.00
230906	07/18/2014	13	14816798	RIVERSIDE, COUNTY OF	\$18,589.00
230909	07/18/2014	13	14816801	PCS REVENUE CONTROL SYSTEMS INC	\$29,696.00
230910	07/18/2014	13	14816802	PCS REVENUE CONTROL SYSTEMS INC	\$18,210.20
DINI DINIO FINID 04				TOTAL FOR FUND 13	\$396,926.26
BUILDING FUND 21		24	1.4000055	OOLDI TEQUINOLOGIEG ING	<b>#2.000.00</b>
230415	07/08/2014	21	14809855	COLBI TECHNOLOGIES, INC.	\$2,000.00
230639	07/14/2014	21	14812650	APPLE VALLEY COMMUNICATIONS, INC.	\$16,208.71
230640	07/14/2014	21	14812651	INLAND INSPECTIONS & CONSULTING	\$14,716.80
230645	07/14/2014	21	14812656	CALTEC CORP.	\$66,604.69
230646	07/14/2014	21	14812657	CALTEC CORP.	\$75,525.00
230655	07/14/2014	21	14812666	DALKE & SONS CONSTRUCTION, INC.	\$60,528.82
230726	07/15/2014	21	14814193	INLAND INSPECTIONS & CONSULTING	\$18,074.40
230779	07/16/2014	21	14814681	MUNRO COMPANIES, INC.	\$8,437.00
230780	07/16/2014	21	14814682	HMC ARCHITECTS	\$7,124.58
230790	07/16/2014	21	14814692	RITE-WAY ROOF CORPORATION	\$25,203.50
230792	07/16/2014	21	14814694	CHALLENGER SHEET METAL, INC.	\$4,583.27
230793	07/16/2014	21	14814695	INLAND BUILDING COMPANIES	\$2,141.77
230794	07/16/2014	21	14814696	QUEEN CITY GLASS CO.	\$67,556.40
230795	07/16/2014	21 21	14814697	J.G. TATE FIRE PROTECTION SYSTEMS, INC.	\$8,830.53
230797	07/16/2014		14814699	FRANKLIN MECHANICAL SYSTEMS, INC.	\$51,836.75
230800 230860	07/16/2014	21	14814702	PRINCIPLES CONTRACTING, INC.	\$2,945.00
	07/17/2014	21 21	14815586	TILDEN-COIL CONSTRUCTORS	\$32,199.05
230861	07/17/2014	21	14815587 14816816	TILDEN-COIL CONSTRUCTORS	\$46,303.14
230924	07/18/2014	21	14010010	NEFF CONSTRUCTION, INC.	\$23,350.00
CAPITAL FACILITIE	S ELIND 25			TOTAL FOR FUND 21	\$534,169.41
230206	07/03/2014	25	14807719	BEST, BEST, & KRIEGER, LLP	\$2,866.49
230220	07/03/2014	25 25	14807719		\$2,000.49
230644	07/14/2014	25	14812655	BEST, BEST, & KRIEGER, LLP LPA ARCHITECTS	\$7,087.50
200044	01/14/2014	25	14012000	TOTAL FOR FUND 25	\$12,033.69
COUNTY SCHOOL F	FACILITIES FUN	ID 35		TOTAL TOK TOND 23	φ12,033.09
230198	07/03/2014	35	14807711	ATKINSON, ANDELSON, LOYA, RUUD &	\$2,647.85
230648	07/14/2014	35	14812659	SIEMENS INDUSTRY, INC.	\$7,777.68
230781	07/16/2014	35	14814683	HMC ARCHITECTS	\$8,171.50
230783	07/16/2014	35	14814685	HMC ARCHITECTS	\$7,102.00
230785	07/16/2014	35	14814687	IRONCLAD GENERAL ENGINEERING, INC.	\$69,017.50
230788	07/16/2014	35	14814690	RC CONSTRUCTION, INC.	\$44,308.48
230789	07/16/2014	35	14814691	FATA CONSTRUCTION & DEVELOPMENT	\$96,204.60
230796	07/16/2014	35	14814698	SOUTHERN CALIFORNIA WEST COAST ELECTRIC INC.	\$163,145.88
230799	07/16/2014	35	14814701	ORANGE COUNTY PLASTERING COMPANY, INC.	\$174,910.44
230803	07/16/2014	35	14814705	EMPYREAN PLUMBING, INC.	\$42,474.01
230804	07/16/2014	35	14814706	EMPYREAN PLUMBING, INC.	\$2,235.49
230807	07/16/2014	35	14814709	INLAND BUILDING COMPANIES	\$57,970.90
230808	07/16/2014	35	14814710	INLAND BUILDING COMPANIES	\$3,051.10
230809	07/16/2014	35	14814711	RND CONTRACTORS INC.	\$2,746.26
				-	

SDECIAL DESERV	E ELIND EOD CA	DITAI	OUTLAY BBO	TOTAL FOR FUND 35	\$681,763.69
230643	07/14/2014	40	14812654		\$5,400.00
230778	07/14/2014	40	14814680	SLR CIVIL ENGINEERING, INC.	\$9,396.00
230859	07/17/2014	40	14815585	MUNRO COMPANIES, INC. VISIONARY CONSTRUCTION & CONSULTING INC.	\$65,666.85
230039	07/17/2014	40	14013303	TOTAL FOR FUND 40	\$80,462.85
SELF-INSURANCE	FUND 67			TOTAL TOK TOND 40	\$60,402.03
230066	07/01/2014	67	14805220	UNION BANK OF CALIFORNIA 2740029080	\$242,403.61
230084	07/01/2014	67	14805237	AON GLOBAL RISK CONSULTANTS	\$4,350.00
230170	07/02/2014	67	14805841	THOMPSON & COLEGATE	\$8,232.61
230236	07/03/2014	67	14807748	THOMPSON & COLEGATE	\$11,428.10
230245	07/03/2014	67	14807757	DEMSEY, FILLIGER & ASSOCIATES	\$5,000.00
230247	07/03/2014	67	14807759	AON CONSULTING, INC.	\$20,000.00
230333	07/07/2014	67	14808951	UNION BANK OF CALIFORNIA 2740029080	\$106,665.94
230454	07/08/2014	67	14809893	RUSD WORKER'S COMP TRUST	\$40,412.18
230467	07/09/2014	67	14810203	SAN DIEGO COUNTY SCHOOLS VOLUNTARY EMPLOYEES	\$46,063.81
230634	07/14/2014	67	14812645	THOMPSON & COLEGATE	\$10,324.40
230647	07/14/2014	67	14812658	UNION BANK OF CALIFORNIA 2740029080	\$178,169.54
230930	07/18/2014	67	14816822	COMMUNITY ACTION EMPLOYEE ASSISTANC	\$5,530.00
				TOTAL FOR FUND 67	\$678,580.19
MULTIPLE FUND C					
230133	07/02/2014		14805805	AREY JONES EDUCATIONAL SOLUTIONS	\$10,839.78
230193	07/02/2014		14805863	BEST, BEST, & KRIEGER, LLP	\$15,658.75
230243	07/03/2014		14807755	WAXIE SANITARY SUPPLY	\$11,394.10
230378	07/08/2014		14809818	BEST, BEST, & KRIEGER, LLP	\$26,252.50
230380	07/08/2014		14809820	FAGEN FRIEDMAN & FULFROST, LLP	\$6,399.20
230405	07/08/2014		14809845	OFFICE MAX	\$38,950.94
230406	07/08/2014		14809846	OFFICE MAX	\$6,264.09
230407	07/08/2014		14809847	OFFICE MAX	\$7,203.62
230408	07/08/2014		14809848	OFFICE MAX	\$5,270.97
230464	07/09/2014		14810200	SAN DIEGO COUNTY SCHOOLS VOLUNTARY EMPLOYEES	\$835,783.50
230465	07/09/2014		14810201	SAN DIEGO COUNTY SCHOOLS VOLUNTARY EMPLOYEES	\$515,909.41
230466	07/09/2014		14810202	SAN DIEGO COUNTY SCHOOLS VOLUNTARY EMPLOYEES	\$86,449.00
230471	07/09/2014		14810207	SOUTHERN CALIFORNIA SCHOOLS EMPLOYEE BENEFITS A	\$3,730.66
230472	07/09/2014		14810208	SOUTHERN CALIFORNIA SCHOOLS EMPLOYEE BENEFITS A	\$2,663.58
230480	07/09/2014		14810216	SOUTHERN CALIFORNIA SCHOOLS EMPLOYEE BENEFITS A	\$103,103.93
230481	07/09/2014		14810217	SOUTHERN CALIFORNIA SCHOOLS EMPLOYEE BENEFITS A	\$51,778.99
230482	07/09/2014		14810218	SOUTHERN CALIFORNIA SCHOOLS EMPLOYEE BENEFITS A	\$12,901.68
230483	07/09/2014		14810219	SOUTHERN CALIFORNIA SCHOOLS EMPLOYEE BENEFITS A	\$34,919.85
230498	07/09/2014		14810232	METROPOLITAN LIFE INSURANCE COMPANY	\$4,931.34
230499	07/09/2014		14810233	METROPOLITAN LIFE INSURANCE COMPANY	\$5,022.50
230531	07/10/2014		14812026	THE GAS COMPANY	\$9,099.85
230532	07/10/2014		14812027	RIVERSIDE, CITY OF	\$527,274.08
230566	07/10/2014		14812061	OFFICE MAX	\$17,847.14
230567	07/10/2014		14812062	OFFICE MAX	\$10,044.07
230568	07/10/2014		14812063	OFFICE MAX	\$6,686.28
230569	07/10/2014		14812064	OFFICE MAX	\$2,445.95
230576	07/10/2014		14812071	HOME DEPOT	\$7,091.43
230593	07/10/2014		14812087	MASCARI, ANGELA L	\$2,248.76
230635	07/14/2014		14812646	BEST, BEST, & KRIEGER, LLP	\$21,105.37
230851	07/17/2014		14815577	OFFICE MAX	\$18,287.62
230852	07/17/2014		14815578	OFFICE MAX	\$5,092.94
230875	07/17/2014		14815599	LPA ARCHITECTS	\$138,284.76
				TOTAL FOR VARIOUS FUND CODES	\$2,550,936.64
				TOTAL OF WARRANTS OVER \$1,999.00	\$8,539,574.23
				TOTAL OF WARRANTS UNDER \$1,999.00	\$258,565.97

\$8,798,140.20

**GRAND TOTAL OF WARRANTS** 



# **Riverside Unified School District**

3380 14<sup>th</sup> Street • Riverside, CA • 92501

# Board Meeting Agenda August 11, 2014

Topic: Approval of Change Order No. 1 – Bid No. 2013/14-15 – Category 10 –

Glass & Glazing – Liberty Elementary School Wing Addition

Presented by: Jane Jumnongsilp, Fiscal Services Manager

Procurement and Accounts Payable

Responsible

Cabinet Member: Michael H. Fine, Deputy Superintendent, Business Services and

Governmental Relations

Type of Item: Consent

Short Description: A change is recommended in the scope of work for the Glass & Glazing

category at the Liberty Elementary School Wing Addition.

#### **DESCRIPTION OF AGENDA ITEM:**

On December 9, 2013, the Board of Education approved Bid No. 2013/14-15 – Category 10 – Glass & Glazing – Liberty Elementary School Wing Addition. The bid was awarded to Queen City Glass Company, Inc. for the amount of \$132,830.00.

District staff is requesting a change in the scope of work for Change Order No. 1 to replace the transparent glass on the south side along the second floor with acid etched glass to obscure the vision into the adjacent juvenile detention center yard.

Change Order No 1, in the amount of \$7,719.00, brings the total amount of the purchase order to \$140,549.00. Funding for this project is fifty percent (50%) from State Funds and fifty percent (50%) from Community Facilities District No. 16 funds.

**FISCAL IMPACT:** Change order value of \$7,719.00 is included in the budget for this project.

**RECOMMENDATION:** It is recommended that the Board of Education approve Change Order No. 1 in the amount of \$7,719.00 to Queen City Glass Company, Inc., bringing the new total amount of the Purchase Order to \$140,549.00.

Consent Agenda — Page 1

**ADDITIONAL MATERIAL:** Request for Change Order No. 1 – Category 10 – Glass & Glazing – Liberty Elementary School Wing Addition.

Attached: Yes

Distribution to: OWNER ARCHITECT CONTRACTO	X X	FIELD IOR DSA			
PROJECT:	Riverside Unified Scho Liberty Classroom Buil Riverside, CA 92503	ding Addition	NGE ORDER NO: 10-1 E: July 9, 2014	10-01	
то:	Tilden-Coil, Inc. 3612 Mission Inn Ave Riverside, CA 92501	1	HMC#: 3152145 DSA A#: 04-112203 DSA File #: 33-38		
You are direct	ted to make the following	ng changes in this Contra	ict:		
Reference atta	ched Item: 10.01				
Not valid until s Signature of th Sum or Contra	signed by both the Owner e Contractor indicates his ct Time.	r and Architect. s agreement herewith, inclu	uding any adjustment in	the Contract	
Net change by The Contract S The Contract S The new Contr The Contract T	previously authorized Ch sum prior to this Change sum will be <i>increased</i> by act Sum including this Ch ime will be changed by [	nange Orders Order was this Change Order nange Order will be 0] Days. of this Change Order theref	\$ \$ \$	132,830.00 0.00 132,830.00 7,719.00 140,549.00	
ARCHITECT	COM	ITRACTOR	Authorized: OWNER		
	MC Architects Queen City Glass Company 42210 Roick Drive, Suite 6 Riverside Unifie Post Office Box		Riverside Unified S Post Office Box 28 Riverside, CA 9251	00	
Ву	Ву_		Ву		
Date	Date		Date		

CC:

File N:\Projects\3152 Riverside USD\145\_Liberty ES CR Add\12-CO\03. CO\CO 10-10-01.doc

<u>ITEM CO-10.1</u>: Reference As Approved Drawings:

Replace the transparent glass on the south side along the second floor

with acid etched glass.

<u>Justification</u>: To obscure vision into the adjacent junival detention center yard.

ADD \$7,719.00

TOTAL CHANGE ORDER \$7,719.00



# **Riverside Unified School District**

3380 14<sup>th</sup> Street • Riverside, CA • 92501

# Board Meeting Agenda August 11, 2014

Topic: Approval of Change Order No. 3 – Bid No. 2013/14-19 – Category 14 –

Electrical – Liberty Elementary School Wing Addition

Presented by: Jane Jumnongsilp, Fiscal Services Manager

Procurement and Accounts Payable

Responsible

Cabinet Member: Michael H. Fine, Deputy Superintendent, Business Services and

Governmental Relations

Type of Item: Consent

Short Description: A change is recommended in the scope of work for the Electrical category at

the Liberty Elementary School Wing Addition.

#### **DESCRIPTION OF AGENDA ITEM:**

On December 9, 2013, the Board of Education approved Bid No. 2013/14-19 – Category 14 – Electrical – Liberty Elementary School Wing Addition. The bid was awarded to Southern California West Coast Electric, Inc. for the amount of \$640,500.00. Two subsequent change orders were approved for \$27,640.00, bringing the total of the purchase order to \$668,140.00.

District staff is requesting a change in the scope of work for Change Order No. 3 to remove and relocate power and data for promethean boards in order to accommodate the new height required for the Epson projectors.

Change Order No 3, in the amount of \$2,106.00, brings the total amount of the purchase order to \$670,246.00. Funding for this project is fifty percent (50%) from State Funds and fifty percent (50%) from Community Facilities District No. 16 funds.

**FISCAL IMPACT:** Change order value of \$2,106.00 is included in the budget for this project.

**RECOMMENDATION:** It is recommended that the Board of Education approve Change Order No. 3 in the amount of \$2,106.00 to Southern California West Coast Electric, Inc., bringing the new total amount of the Purchase Order to \$670,246.00.

Consent Agenda — Page 1

**ADDITIONAL MATERIAL:** Request for Change Order No. 3 – Category 14 – Electrical – Liberty Elementary School Wing Addition.

Attached: Yes

Distribution to: OWNER ARCHITECT CONTRACTO		X X X	FIELD IOR DSA	X X			
PROJECT:	Riverside Unified Liberty Classroo Riverside, CA 92	m Building Addition					
то:	Tilden-Coil, Inc. 3612 Mission Inr Riverside, CA 92		HMC#: 3152145 DSA A#: 04-112203 DSA File #: 33-38				
You are direct	ted to make the fo	ollowing changes in	this Contract	:			
Reference atta	ched Item: 08.01						
Not valid until s Signature of th Sum or Contra	e Contractor indica	Owner and Architect ates his agreement he	erewith, includ	ing any adjustment in	the Contract		
Net change by The Contract S The Contract S The new Contr The Contract T	previously authoric Sum prior to this Ch Sum will be increase act Sum including Time will be change	zed Change Orders nange Order was sed by this Change C this Change Order w ed by [3] Days. date of this Change	orderll be	\$ \$ \$	640,500.00 27,640.00 668,140.00 2,106.00 670,246.00		
ARCHITECT		CONTRACTOR		Authorized: OWNER			
HMC Architects 3546 Concours Street Ontario, CA 91764  Southern California Electric Inc. 252 W. 4 <sup>th</sup> Street		Southern California Electric Inc. 252 W. 4 <sup>th</sup> Street, S Beaumont, CA 922	Suite F & G	Riverside Unified School District Post Office Box 2800 Riverside, CA 92516			
Ву		Ву		Ву			
Date		Date		Date			

CC:

File N:\Projects\3152 Riverside USD\145\_Liberty ES CR Add\12-CO\03. CO\CO 08-14-03.doc

<u>ITEM CO-08.1</u>: <u>Reference As Approved Drawing :</u>

Removal and relocation of power and data already installed to service

promethean boards per plan in order to accommodate the new height required for the installation of Epson projectors above the center

marker boards.

<u>Justification</u>: Owner Requested.

ADD \$2,106.00

TOTAL CHANGE ORDER \$2,106.00



# **Riverside Unified School District**

3380 14<sup>th</sup> Street • Riverside, CA • 92501

### Board Meeting Agenda August 11, 2014

Topic: Approval of Change Order No. 1 – Bid No. 2013/14-51 – Security Upgrades –

Group C – Castle View Elementary School and John W. North High School

Presented by: Jane Jumnongsilp, Fiscal Services Manager

Procurement and Accounts Payable

Responsible

Cabinet Member: Michael H. Fine, Deputy Superintendent, Business Services and Governmental

Relations

Type of Item: Consent

Short Description: A change is recommended in the scope of work for the Security Upgrades Project –

Group C - Castle View Elementary School and John W. North High School.

#### **DESCRIPTION OF AGENDA ITEM:**

On June 17, 2014, the Board of Education approved Bid No. 2013/14-51 – Security Upgrades – Group C at Louisa May Alcott Elementary School, Castle View Elementary School, Emerson Elementary School, Highland Elementary Schools and John W. North High School. The bid was awarded to Dalke & Sons Construction, Inc. and a purchase order was issued for the amount of \$786,380.00.

District staff is requesting a change in the scope of work for Change Order No. 1 to (1) form and pour sixty-two linear feet of curb at Castle View Elementary and John W. North High School.

Change Order No 1, in the amount of \$3,250.00, brings the total amount of the purchase order to \$789,630.00. Funding for this project is one hundred percent (100%) Measure B.

**FISCAL IMPACT:** Change order value of \$3,250.00 is included in the budget for this project.

**RECOMMENDATION:** It is recommended that the Board of Education approve Change Order No. 1 in the amount of \$3,250.00 to Dalke & Sons Construction, Inc., bringing the new total amount of the Purchase Order to \$789,630.00.

**ADDITIONAL MATERIAL:** Request for Change Order No. 1 – Security Upgrades – Group C.

Attached: Yes

Consent Agenda — Page 1

Via E-Mail: bob.j@dalkeandsons.com

Date

Date



Telephone: 909-947-3768, FAX: 909-947-3823

DATE: 7/8/2014

TO: Bob Jacobson

Dalke & Sons Construction, Inc.

4585 Allstate Drive

Riverside, CA 92501-1701

RE: RUSD Security Upgrades

Group C

Site: Castle View ES

# NOTICE TO PROCEED

COR#	AMOUNT	QUOTE DATE	REF.	SUBJECT
1-CV-1	\$1,230.00	6/23/14	RFI 3	Form and pour 62 If of 6" curb per Detail A/C-1

Neff Construction believes this cost to be fair and reasonable. The District will include this item in a future Change Order. There are (0) days time extension.

Please consider this your formal authorization to proceed with this change in your scope of work. This document is effective only when signed by the District, Architect and Neff Construction.

NEFF CONSTRUCTION, INC.

Doug Worrel

Sr. Project Manager

**HMC Architects** 

The NO

Riverside USD

Kevin Hauser - RUSD

Laurie O'Brien - RUSD

Armando Gonzalez - HMC Architects

Tom Burns/Tracy Langiano - Inspector of Record

Danny Pabon - Neff Construction

file:

C:

477C - COR-NTP #1-CV-1

Via E-Mail: bob.j@dalkeandsons.com



Telephone: 909-947-3768, FAX: 909-947-3823

DATE: 7/8/2014

TO: Bob Jacobson

Dalke & Sons Construction, Inc.

4585 Allstate Drive

Riverside, CA 92501-1701

RE:

**RUSD Security Upgrades** 

Group C

Site: Castle View ES

# NOTICE TO PROCEED

COR#	AMOUNT	QUOTE DATE	REF.	SUBJECT
2-JN-1	\$2,020.00	6/23/14	RFI 1&2	Form and pour 62 If of 6" curb per Detail A/C-1

Neff Construction believes this cost to be fair and reasonable. The District will include this item in a future Change Order. There are (0) days time extension.

Please consider this your formal authorization to proceed with this change in your scope of work. This document is effective only when signed by the District, Architect and Neff Construction.

NEFF CONSTRUCTION, INC.

Doug Worrel

Sr. Project Manager

**HMC Architects** 

Date

Riverside USD

Kevin Hauser - RUSD

Laurie O'Brien - RUSD

Armando Gonzalez - HMC Architects

Tom Burns/Tracy Langiano - Inspector of Record

Danny Pabon - Neff Construction

file:

C:

477C - COR-NTP #2-JN-1



# **Riverside Unified School District**

3380 14<sup>th</sup> Street • Riverside, CA • 92501

### Board Meeting Agenda August 11, 2014

Topic: Approval of Change Order No. 1 – Bid No. 2013/14-52 – Restroom Renovation –

Monroe Elementary School

Presented by: Jane Jumnongsilp, Fiscal Services Manager

Procurement and Accounts Payable

Responsible

Cabinet Member: Michael H. Fine, Deputy Superintendent, Business Services and Governmental

Relations

Type of Item: Consent

Short Description: A change is recommended in the scope of work for the Restroom Renovation at

Monroe Elementary School.

#### **DESCRIPTION OF AGENDA ITEM:**

On May 19, 2014, the Board of Education approved Bid No. 2013/14-52 – Restroom Renovation – Monroe Elementary School. The bid was awarded to Caltec Corporation, and Purchase Order C6003267 was issued for the amount of \$259,000.00.

District staff is requesting a change in the scope of work for Change Order No. 1 to remove seven inches of additional concrete.

Change Order No 1, in the amount of \$11,452.98, brings the total amount of the purchase order to \$11,452.98. Funding for this project is one hundred percent (100%) Measure B.

**FISCAL IMPACT:** Change order value of \$11,452.98 is included in the budget for this project.

**RECOMMENDATION:** It is recommended that the Board of Education approve Change Order No. 1 in the amount of \$11,452.98 to Caltec Corporation, bringing the new total amount of the Purchase Order to \$270,452.98.

**ADDITIONAL MATERIAL:** Request for Change Order No. 1 – Restroom Renovation – Monroe Elementary School.

Attached: Yes

Consent Agenda — Page 1



# **CHANGE ORDER REQUEST (COR)**

Project Name:		COR Number:		IREV3
rrojece nome.	Restroom Renovations at Two Sites	Contract Number:		
To:	Mr. Kevin Hauser	Date Generated:	2.	-Jul-14
From: (Controctor)	Caltec Corp.	Page:		T of 2
Description of Work:		Reference RFI No.		3
Per RFI 3 and after in	vestigating the existing condition further, remov	ve additional 7" of concrete in Boys and Girls rest	rooms in Building	s A, C, & F.
l) Work Performed			EXTRA	CREDIT  Enter Negative Numbers
A. Material: (Attach Material.)	receipts, invoices or itemized quantity and unit	cost, plus sales tax and delivery. Enter Total as -		
B. Labor: (Attach iter amount for emplo	nized hours times rates in accordance with certi yer-paid payroll taxes/insurance benefits. Enter	fied payroll records. Separately show dollar Total as Labor.)		
C. Equipment: Attac Total as Equipmen	h receipts, tear tickets or invoices indicating uni t.)	t costs and total hours or loads charged. Enter		
D. SUBTOTAL (LINES	A+B+C)			
E. Subcontractor Ov	erhead & Profit: See Contractor Overhead & Pro	fit as described in Section 7.8.2(D)(2)(g) above.		
F. Total Subcontract	or Cost (Credit). (Lines D+E)			
G. General Contracto 7.8.2(D)(2)(h) above	or's Overhead and Profit and Bond (On Subcon :	tractor's Work) as described in section		
H. Total Subcontract for <u>ALL</u> Subcontrac	or(s) Cost (Credit). A cumulative total of all Sub ctors)	contractors working on this Change. (Lines F		
2) Work Performed	by Contractor	· · · · · · · · · · · · · · · · · · ·		
I. Material: (Attach	receipts, invoices or Itemized quantity and unit (	ost, plus sales tax and delivery. Enter Total as		_
J. Labor: (Attach iter amount for employ	nized hours times rates in accordance with certi yer-paid payroll taxes/insurance benefits. Enter	fied payroll records. Separately show dollar Total as Labor.)		

# CALTEC CORPORATION GENERAL BUILDING & ENGINEERING CONTRACTOR LICENSE NO. 852623

Project Name:		COR Number:	IREV3
Project Maine.	Restroom Renovations at Two Sites	Contract Number:	
o:	Mr. Kevin Hauser	Date Generated:	2-Jul-14
From: (Contractor)	Caltec Corp.	Page:	2 of 2
			7 7 7 7 7 7 7 7 7 7 7 7 7 7 7 7 7 7 7 7
K. Equipment: Attac charged. Enter Tot	h receipts, tear tickets or invoices indicati al as Equipment.)	ng unit costs and total hours or load	s
SUBTOTAL (LINES	I+J+K)		<u> </u>
A. Contractor Overh 7.8.2(D)(2)(g) above	ead & Profit and Bond: See Contractor Ov	erhead & Profit as described in Section	on\$
I. Total Contractor	Cost (Credit). (Lines L+M)		<u> </u>
) Total of Work Per	formed by Subcontractor(s) and the Con	tractor.	
). Total Subcontract	tor(s) Cost (Credit). (Line H)		
P. Total Contractor(	s) Cost (Credit). (Line N)		
). Grand Total (Cred	it). (Lines O+P)		\$ 11,452.98
The proposal wou	ld Increase Decrease	the Milestones and/or	Contract Time by 6 Working days.
The proposal does	s NOT affect the Milestones and/or Cont	ract Time.	
	ltec Corp.	Shyhari	2-Jul-14
.((	ontractor	Signuture	Date
OK TO P	POLFED &	1000	- 1/2/14
	District	Signature	Date
		Signature	Date
		Signature	Date



# **CHANGE ORDER REQUEST (COR) 1REV3**

RE: RESTROOM RENOVATIONS AT MONROE ELEMENTARY SCHOOL

July 2, 2014

# Attachment to COR 1REV3

# Equipment & Fees

Removal of 7" additional concrete requires 5 Low Boys to depose extra concrete	
5 low boys x \$500 =	\$2,500
Jackhammer & Compressor Rental	
5 days x \$220	\$1,100
Return/Delivery of Jackhammer & Compressor	\$200
Labor	
3 labor x 4 ½ days x \$47.18/Hr	\$5,095.44
Employer Contribution	\$977.81
Subtotal	\$9,873.25
O&P	\$1,579.72
Grand Total	\$11,452.98





3380 14<sup>th</sup> Street • Riverside, CA • 92501

# Board Meeting Agenda August 11, 2014

Topic: Investment Report for Quarter Ending June 30, 2014

Presented by: Sandra L. Meekins, Interim Chief Business Official

Responsible

Cabinet Member: Michael H. Fine, Deputy Superintendent, Business Services and

Governmental Relations

Type of Item: Consent

Short Description: A status report on the District's funds and investments may be prepared on a

quarterly basis for the Superintendent's and the Board of Education's

information.

#### **DESCRIPTION OF AGENDA ITEM:**

California Government Code Section 53646 states that funds and investments held by or in trust for the District may be reported to the governing Board on a quarterly basis.

### **FISCAL IMPACT:** None

**RECOMMENDATION:** It is recommended that the Board of Education accept the Investment Report.

### **ADDITIONAL MATERIAL:**

- 1. Cash and Investments Treasury Report for the Quarter Ending March 31, 2014.
- 2. The County of Riverside Treasurer's Pooled Investment Fund Monthly Report for February 2014

Attached: Yes

Consent Agenda — Page 1

# Riverside Unified School District CASH AND INVESTMENTS TREASURY REPORT SUMMARY

For the Quarter Ending June 30, 2014

General Portfolio	Book Value	Market Value
Riverside County Treasurer	\$166,608,403	\$166,607,570
Funds with Bank Institutions	\$1,463,002	\$1,463,002
ASB & Trust Accounts	\$1,376,993	\$1,376,993
Total General Portfolio	\$169,448,399	\$169,447,566
Funds with Fiscal Agent	\$26,431,719	\$26,333,678

The market value of funds held by the County Treasurer equates to the District's pro-rata share of the market value of the entire County investment pool.

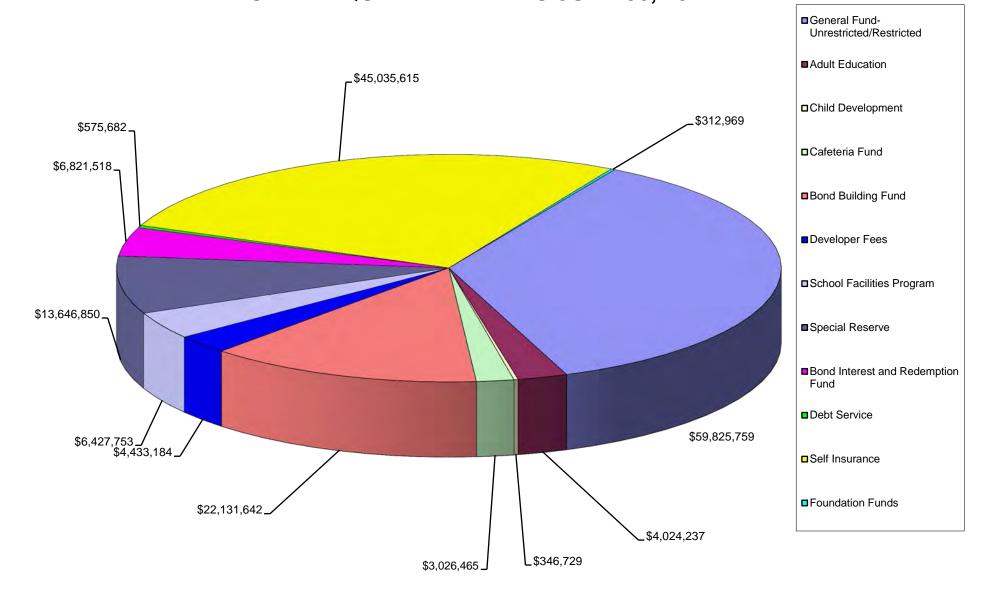
The book value for County Pool is the withdrawal value provided by the County Treasurer.

The market values for funds held in checking, savings, money market accounts do not change.

The fiscal agent provided the market value for investments held in their accounts.

This report meets the requirement of Government Code Section 16481 and 53601.

# CASH FUNDS WITH RIVERSIDE COUNTY TREASURER FOR THE QUARTER ENDING JUNE 30, 2014



## Riverside Unified School District FUNDS IN RIVERSIDE COUNTY TREASURER INVESTMENT POOL

For the Quarter Ending June 30, 2014

Fund or Account	Fund Number	Account Number	Fund Total	
General Fund-Unrestricted/Restricted	03/06	9110	\$59,825,759	
Adult Education	11	9110	\$4,024,237	
Child Development	12	9110	\$346,729	
Cafeteria Fund	13	9110	\$3,026,465	
Bond Building Fund	21	9110	\$22,131,642	
Developer Fees	25	9110	\$4,433,184	
School Facilities Program	35	9110	\$6,427,753	
Special Reserve	40	9110	\$13,646,850	
Bond Interest & Redemption Fund	51	9110	\$6,821,518	
Debt Service	56	9110	\$575,682	
Self Insurance	67	9110	\$45,035,615	
Foundation Funds	73	9110	\$312,969	
				Market Value
Total Funds in County Investment Pool	(Book Value)		\$166,608,403	(See Note) \$166,607,570
Annualized Yield for Quarter Ended	03/31/14	0.33%		
Annualized Yield for Quarter Ended	12/31/13	0.29%		

Note: Market value share equates to the District's pro-rata share of the market value of the entire County Investment Pool.

### **FUNDS WITH BANK INSTITUTIONS**

For the Quarter Ending June 30, 2014

Account Name	Institution	Deposits
Checking Account	Altura Cradit Haian	<b>#442.22</b> C
Revolving Funds	Altura Credit Union	\$142,226
Checking Account Clearing Accounts	Altura Credit Union	\$8,132
Checking Account Riverside Adult School	Altura Credit Union	\$4,343
Money Market Nutrition Services	Altura Credit Union	\$161,875
Checking Account Workers Compensation	Altura Credit Union	\$150,255
Checking Account Property and Liability	Altura Credit Union	\$134,314
Checking Account Medical Insurance	Union Bank of Califorina	\$861,857
Total Funds with Bank	Institutions	\$1,463,002

# Riverside Unified School District ASB AND TRUST FUNDS WITH BANK INSTITUTIONS

For the Period Ending June 30,2014

		Associated Student		
		Body		
Account Name	Institution	(ASB)	Trusts	Total
Arlington High	Altura Credit Union	\$44,748	\$119,997	\$164,745
Central Middle	Altura Credit Union	\$9,872	\$5,918	\$15,790
Chemawa Middle	Altura Credit Union	\$16,204	\$23,514	\$39,718
Amelia Earhart Middle	Altura Credit Union	\$35,114	\$16,450	\$51,564
Matthew Gage Middle	Altura Credit Union	\$42,332	\$22,878	\$65,210
Abraham Lincoln High School	Altura Credit Union	\$1,628	\$0	\$1,628
Abraham Lincoln High School	Altura Credit Union	\$1,916	\$0	\$1,916
Martin Luther King High School	Altura Credit Union	\$76,631	\$273,657	\$350,288
Frank Augustus Miller Middle School	Altura Credit Union	\$11,158	\$25,646	\$36,804
John W. North High School	Altura Credit Union	\$45,358	\$103,072	\$148,430
Riverside Polytechnic High School	Altura Credit Union	\$104,538	\$142,090	\$246,629
Raincross High School	Altura Credit Union	\$2,743	\$0	\$2,743
Ramona High School	Altura Credit Union	\$80,038	\$80,033	\$160,071
Ramona High School	Altura Credit Union	\$17,997	\$17,996	\$35,992
Riverside Adult School	Altura Credit Union	\$1,424	\$0	\$1,424
Sierra Middle School	Altura Credit Union	\$25,913	\$12,254	\$38,167
STEM Academy	Altura Credit Union	\$3,578	\$1,024	\$4,602
University Heights Middle	Altura Credit Union	\$2,696	\$8,576	\$11,271
		\$523,889	\$853,105	\$1,376,993
	ASB Funds	\$523,889		
	Trust Funds	\$853,105		
Total ASB & Trust Funds with Bank Ins	stitutions	\$1,376,993		

### **FUNDS WITH FISCAL AGENT**

For the Quarter Ending June 30, 2014

Investment	Financing	Issue	Book Value	Market Value	Price	Yield*	Maturity Date
First American Govt Oblig	CFD #2	Special Fund	\$319,068	\$319,068	100.000	0.000%	N/A
First American Govt Oblig	CFD #2	Surplus Fund	\$463,500	\$463,500	100.000	0.000%	N/A
Thou value in controlling	0. 52	Total	\$782,568	\$782,568	1001000	0.00070	1471
First American Govt Oblig	CFD #3	Special Fund	\$21,550	\$21,550	100.000	0.000%	N/A
First American Govt Oblig	CFD #3	Surplus Fund	\$40,014	\$40,014	100.000	0.000%	N/A
Thou value in controlling	0. 2	Total	\$61,564	\$61,564	1001000	0.00070	1471
First American Govt Oblig	CFD #4	Special Fund	\$30,250	\$30,250	100.000	0.000%	N/A
First American Govt Oblig	CFD #4	Surplus Fund	\$65,863	\$65,863	100.000	0.000%	N/A
•		Total	\$96,113	\$96,113			
First American Govt Oblig	CFD #6, 1	Special Fund	\$65,050	\$65,050	100.000	0.000%	N/A
First American Govt Oblig	CFD #6, 1	Surplus Fund	\$90,711	\$90,711	100.000	0.000%	N/A
		Total	\$155,761	\$155,761			
First American Govt Oblig	CFD #6, 2	Special Fund	\$76,726	\$76,726	100.000	0.000%	N/A
First American Govt Oblig	CFD #6, 2	Surplus Fund	\$99,822	\$99,822	100.000	0.000%	N/A
		Total	\$176,548	\$176,548			
First American Treas Oblig	CFD #7	Special Tax Fund	\$904,635	\$904,635	100.000	0.000%	N/A
First American Treas Oblig	CFD #7	Surplus Fund	\$1,230,172	\$1,230,172	100.000	0.000%	N/A
FHLMC Debenture	CFD #7	Reserve Fund	\$109,990	\$109,066	100.061	1.000%	7/28/2017
FNMA Medium Term Note	CFD #7	Reserve Fund	\$577,980	\$577,131	101.251	1.250%	1/30/2017
Private Export Funding	CFD #7	Reserve Fund	\$1,018,651	\$1,007,191	101.327	1.375%	2/15/2017
First American Treas Oblig	CFD #7	Reserve Fund Total	\$178 \$3,841,606	\$178 \$3,828,373	100.000	0.000%	N/A
		Total	<del>\$3,041,000</del>	\$3,020,3 <i>1</i> 3			
First American Govt Oblig	CFD #8	Special Fund	\$38,740	\$38,740	100.000	0.000%	N/A
First American Govt Oblig	CFD #8	Surplus Fund	\$39,781	\$39,781	100.000	0.000%	N/A
		Total	\$78,521	\$78,521			
First American Govt Oblig	CFD #9, 1	Special Fund	\$36,338	\$36,338	100.000	0.000%	N/A
First American Govt Oblig	CFD #9, 1	Surplus Fund	\$56,580	\$56,580	100.000	0.000%	N/A
First American Govt Oblig	CFD #9, 3	Special Fund	\$35,669	\$35,669	100.000	0.000%	N/A
First American Govt Oblig	CFD #9, 3	Surplus Fund	\$41,076	\$41,076	100.000	0.000%	N/A
First American Govt Oblig	CFD #9, 5	Special Fund	\$71,588 \$67,500	\$71,588	100.000	0.000%	N/A
First American Govt Oblig	CFD #9, 5	Surplus Fund Total	\$67,599 \$308,850	\$67,599 \$308,850	100.000	0.000%	N/A
		Total	<del>\$300,030</del>	<del>\$300,030</del>			
First American Govt Oblig	CFD #9, 2	Special Fund	\$74,043	\$74,043	100.000	0.000%	N/A
First American Govt Oblig	CFD #9, 2	Surplus Fund	\$78,526	\$78,526	100.000	0.000%	N/A
		Total	\$152,569	\$152,569			
First American Govt Oblig	CFD #9, 4	Special Fund	\$79,200	\$79,200	100.000	0.000%	N/A
First American Govt Oblig	CFD #9, 4	Surplus Fund	\$100,543	\$100,543	100.000	0.000%	N/A
		Total	\$179,743	\$179,743			
First American Treas Oblig	CFD #10	Special Tax Fund	\$44,826	\$44,826	100.000	0.000%	N/A
First American Treas Oblig	CFD #10	Surplus Fund	\$27,521	\$27,521	100.000	0.000%	N/A
First American Treas Oblig	CFD #10	Reserve Fund	\$24,493	\$24,493	100.000	0.000%	N/A
Private Export Funding	CFD #10	Reserve Fund	\$108,629	\$107,407	101.327	1.375%	2/15/2017
		Total	\$205,469	\$204,247			
First American Govt Oblig	CFD #11	Special Fund	\$61,432	\$61,432	100.000	0.000%	N/A
First American Govt Oblig	CFD #11	Surplus Fund	\$56,463	\$56,463	100.000	0.000%	N/A
		Total	\$117,895	\$117,895			
First American Govt Oblig	CFD #12	Special Fund	\$204,094	\$204,094	100.000	0.000%	N/A
First American Govt Oblig	CFD #12	Surplus Fund	\$243,775	\$243,775	100.000	0.000%	N/A
•		-	•				

### **FUNDS WITH FISCAL AGENT**

For the Quarter Ending June 30, 2014

Investment	Financing	Issue	Book Value	Market Value	Price	Yield*	Maturity Date
		Total =	\$447,869	\$447,869			
First American Treas Oblig	CFD #13	Special Tax Fund	\$298,372	\$298,372	100.000	0.000%	N/A
First American Treas Oblig	CFD #13	Surplus Fund	\$330,996	\$330,996	100.000	0.000%	N/A
First American Treas Oblig	CFD #13	Reserve Fund	\$17,450	\$17,450	100.000	0.000%	N/A
FHLB Debenture	CFD #13	Reserve Fund	\$549,208	\$536,435	102.178	1.625%	12/9/2016
First American Treas Oblig	CFD #13	Water District Facilities	\$45,094	\$45,094	100.000	0.000%	N/A
First American Treas Oblig	CFD #13	County Facilities	\$96,379	\$96,379	100.000	0.000%	N/A
g	0.20	Total	\$1,337,499	\$1,324,726		0.00070	
First American Treas Oblig	CFD #14	Special Tax Fund	\$239,591	\$239,591	100.000	0.000%	N/A
First American Treas Oblig	CFD #14	Surplus Fund	\$365,451	\$365,451	100.000	0.000%	N/A
FHLMC Medium Term Note	CFD #14	Reserve Fund	\$441,589	\$438,141	100.261	0.750%	11/25/2014
First American Treas Oblig	CFD #14	Reserve Fund	\$8,353	\$8,353	100.000	0.000%	N/A
•		Total	\$1,054,984	\$1,051,536			
First American Govt Oblig	CFD #15, 1	Special Fund	\$526,283	\$526,283	100.000	0.000%	N/A
First American Govt Oblig	CFD #15, 1	Surplus Fund	\$464,119	\$464,119	100.000	0.000%	N/A
First American Govt Oblig	CFD #15, 1	Administration Fund	\$150	\$150	100.000	0.000%	N/A
·		Total	\$990,552	\$990,552			
First American Treas Oblig	CFD #15, 2	Special Tax Fund	\$740,640	\$740,640	100.000	0.000%	N/A
First American Treas Oblig	CFD #15, 2	Surplus Fund	\$1,031,588	\$1,031,588	100.000	0.000%	N/A
FHLMC Medium Term Note	CFD #15, 2	Reserve Fund	\$1,382,364	\$1,371,570	100.261	0.750%	11/25/2014
First American Treas Oblig	CFD #15, 2	Reserve Fund	\$24,943	\$24,943	100.000	0.000%	N/A
		Total _	\$3,179,535	\$3,168,741			
First American Govt Oblig	CFD #15, 3	Special Fund	\$390,045	\$390,045	100.000	0.000%	N/A
First American Govt Oblig	CFD #15, 3	Surplus Fund	\$276,876	\$276,876	100.000	0.000%	N/A
First American Govt Oblig	CFD #15, 3	Improvement Fund	\$1	\$1	100.000	0.000%	N/A
		Total =	\$666,922	\$666,922			
First American Govt Oblig	CFD #16	Special Fund	\$163,946	\$163,946	100.000	0.000%	N/A
First American Govt Oblig	CFD #16	Surplus Fund	\$165,743	\$165,743	100.000	0.000%	N/A
First American Govt Oblig	CFD #16	Improvement Fund	\$137,426	\$137,426	100.000	0.000%	N/A
		Total =	\$467,115	\$467,115			
First American Treas Oblig	CFD #17	Special Tax Fund	\$89,007	\$89,007	100.000	0.000%	N/A
First American Treas Oblig	CFD #17	Surplus Fund	\$48,292	\$48,292	100.000	0.000%	N/A
FHLMC Debenture	CFD #17	Reserve Fund	\$254,288	\$252,154	100.061	1.000%	7/28/2017
First American Treas Oblig	CFD #17	Reserve Fund	\$2,248	\$2,248	100.000	0.000%	N/A
First American Treas Oblig	CFD #17	School Facilities	\$551,769	\$551,769	100.000	0.000%	N/A
		Total =	\$945,604	\$943,470			
First American Treas Oblig	CFD #18	Special Tax Fund	\$111,557	\$111,557	100.000	0.000%	N/A
First American Treas Oblig	CFD #18	Surplus Fund	\$292,136	\$292,136	100.000	0.000%	N/A
FHLMC Medium Term Note	CFD #18	Reserve Fund	\$202,100	\$200,522	100.261	0.750%	11/25/2014
First American Treas Oblig	CFD #18	Reserve Fund	\$4,327	\$4,327	100.000	0.000%	N/A
First American Treas Oblig	CFD #18	School Facilities	\$1,901,332	\$1,901,332	100.000	0.000%	N/A
		Total =	\$2,511,452	\$2,509,874			
First American Treas Oblig	CFD #20	Special Tax Fund	\$62,928	\$62,928	100.000	0.000%	N/A
First American Treas Oblig	CFD #20	Surplus Fund	\$37,266	\$37,266	100.000	0.000%	N/A
FHLMC Debenture	CFD #20	Reserve Fund	\$117,053	\$116,071	100.061	1.000%	7/28/2017
First American Treas Oblig	CFD #20	Reserve Fund	\$2,775	\$2,775	100.000	0.000%	N/A
First American Treas Oblig	CFD #20	School Facilities	\$126,273	\$126,273	100.000	0.000%	N/A
		Total	\$346,295	\$345,313			
First American Treas Oblig	CFD #21	Special Tax Fund	\$103,681	\$103,681	100.000	0.000%	N/A
First American Treas Oblig	CFD #21	Surplus Fund	\$151,634	\$151,634	100.000	0.000%	N/A
FHLMC Debenture	CFD #21	Reserve Fund	\$299,911	\$297,181	100.061	1.000%	7/28/2017

### **FUNDS WITH FISCAL AGENT**

For the Quarter Ending June 30, 2014

Investment First American Treas Oblig First American Treas Oblig	Financing CFD #21 CFD #21	Issue Reserve Fund School Facilities Total	Book Value \$2,755 \$475,420 \$1,033,401	Market Value \$2,755 \$475,420 \$1,030,671	<i>Price</i> 100.000 100.000	Yield* 0.000% 0.000%	Maturity Date N/A N/A
First American Treas Oblig First American Treas Oblig FHLMC Debenture First American Treas Oblig First American Treas Oblig First American Treas Oblig First American Treas Oblig	CFD #22 CFD #22 CFD #22 CFD #22 CFD #22 CFD #22 CFD #22 CFD #22	Special Tax Fund Surplus Fund Reserve Fund Reserve Fund School Facilities City Facilities City Facilities City Facilities Total	\$223,612 \$159,563 \$383,450 \$837 \$80,957 \$175,410 \$29,752 \$52,867 \$1,106,448	\$223,612 \$159,563 \$380,232 \$837 \$80,957 \$175,410 \$29,752 \$52,867 \$1,103,230	100.000 100.000 100.061 100.000 100.000 100.000 100.000	0.000% 0.000% 1.000% 0.000% 0.000% 0.000% 0.000%	N/A N/A 7/28/2017 N/A N/A N/A N/A
First American Treas Oblig First American Treas Oblig FHLB Debenture First American Treas Oblig	CFD #24 CFD #24 CFD #24 CFD #24	Special Tax Fund Surplus Fund Reserve Fund Reserve Fund Total	\$177,161 \$234,126 \$523,055 \$13,725 \$948,067	\$177,161 \$234,126 \$510,890 \$13,725 \$935,902	100.000 100.000 102.178 100.000	0.000% 0.000% 1.625% 0.000%	N/A N/A 12/9/2016 N/A
First American Govt Oblig First American Govt Oblig First American Govt Oblig FHLMC Debenture First American Govt Oblig	CFD #26 CFD #26 CFD #26 CFD #26 CFD #26	Special Tax Fund Surplus Fund Prepay Fund Reserve Fund Reserve Fund Total	\$126,938 \$2,093 \$272 \$175,580 \$41 \$304,924	\$126,938 \$2,093 \$272 \$174,106 \$41 \$303,450	100.000 100.000 100.000 100.061 100.000	0.000% 0.000% 0.000% 1.000% 0.000%	N/A N/A N/A 7/28/2017 N/A
First American Govt Oblig First American Govt Oblig	CFD #27 CFD #27	Special Fund Surplus Fund Total	\$57,455 \$50,487 \$107,942	\$57,455 \$50,487 \$107,942	100.000 100.000	0.000% 0.000%	N/A N/A
First American Prime Oblig FHLB Debenture First American Prime Oblig	COP 2001 COP 2001 COP 2001	Lease Payment Fund Reserve Fund Reserve Fund Total	\$2 \$198,761 \$400,019 \$598,782	\$2 \$194,138 \$400,019 \$594,159	100.000 102.178 100.000	0.000% 1.625% 0.000%	N/A 12/9/2016 N/A
FHLB Debenture First American Treas Oblig	COP 2009 COP 2009	Reserve Fund Reserve Fund Total	\$721,816 \$20,241 \$742,057	\$705,028 \$20,241 \$725,269	102.178 100.000	1.625% 0.000%	12/9/2016 N/A
First American Govt Oblig FNMA Debenture First American Govt Oblig FNMA Debenture First American Govt Oblig	FA 2012 A FA 2012 A FA 2012 B FA 2012 B FA 2012 AB	Reserve Fund Reserve Fund Reserve Fund Reserve Fund Rev Fund Total	\$6,830 \$2,749,731 \$1,805 \$726,686 \$14 \$3,485,065	\$6,830 \$2,741,125 \$1,805 \$724,411 \$14 \$3,474,185	100.000 100.334 100.000 100.358 100.000	0.000% 0.500% 0.000% 0.500% 0.000%	N/A 9/28/2015 N/A 9/28/2015 N/A
Total Funds With Fiscal Agent			\$26,431,719	\$26,333,678			



### **County of Riverside**

# June 2014

### Treasurer's Pooled Investment Fund

### "Major Flop in GDP"

As discussed in our July 2013 commentary, "Revising the Revisions," one number that plays a prominent role in the financial markets and in the overall health of the economy is Gross Domestic Product (GDP). GDP is defined as the monetary value of all finished goods and services produced within a country, is calculated on an annual basis, and reported quarterly. It includes all private and public consumption, government spending, investments and exports. GDP numbers are widely viewed as a very important barometer of the overall health of the economy. Furthermore, as we opined last summer, the U.S. Government had revised all GDP numbers going back to 1929, making it the single largest set of revisions in the history of the U.S. Bureau of Economic Analysis (BEA).

Why is this important? On June 25th, the BEA released the third and final estimate of Q1 GDP, which was an astounding -2.9%. This was the worst contraction in 24 years going back to 1976, with the exception 4Q 2008 and 1Q 2009, both occurring in the depths of the Great Recession. Superficially, the first quarter contraction was dismissed by those in the media directly tying it to our record cold winter weather which no doubt, had major impacts nationwide. However, we are beginning to see that there are signs of slowing as well as an upswing in inflationary pressures, as anyone who has been shopping for groceries recently can plainly see. It is true that national CPI is quoted "ex food & energy," however, it does make one wonder if an understatement in inflation has resulted in an overstatement of GDP.

We have seen two FOMC meetings since our last commentary on April 30th and June 18th. The message was much the same although more subdued in June when the FED stated, "Growth in economic activity has rebounded in recent months. Labor market indicators generally showed

further improvement. The unemployment rate, though lower, remains elevated. Household spending appears to be rising moderately and business fixed investment resumed its advance." This was a change from April in that household spending appeared more robust at that time.

The FED will continue the taper stating "Beginning in July, the Committee will add to its holdings of agency mortgage -backed securities at a pace of \$15 billion per month rather than \$20 billion per month, and will add to its holdings of longer-term Treasury securities at a pace of \$20 billion per month rather than \$25 billion per month." The FED has been coming out in speeches over the last few weeks with language about complacency and other cryptic words for risk ahead of what they know will be a relatively swift change in monetary policy as the taper ends. Their concern is for an orderly transition in the markets and not major dislocations by massive selloffs. The problem that the FED has identified is that an orderly exit would be the very best it could hope for, but the reality is the unwinding will increase volatility as it will take time for the markets to adjust.

The remainder of the year will be a challenge as the world has been become an even crazier place as of late, geopolitically speaking, with tensions flaring again in Iraq,

Ukraine, Israel, etc. These events have impacts at home here in the U.S. particularly in energy prices, interest rates and potentially, FED policy. The aforementioned volatility will at times present opportunities for the TPIF and we'll continue to invest our depositor's funds accordingly

### Don Kent Treasurer-Tax Collector

#### Capital Markets Team

#### **Don Kent**

Treasurer-Tax Collector

#### Jon Christensen

Asst. Treasurer-Tax Collector

#### Giovane Pizano

Investment Manager

#### Erika Clark

Asst. Investment Manager

#### Investment Objectives

The primary objective of the treasurer shall be to safeguard the principal of the funds under the

treasurer's control, meet the liquidity

needs of the depositor, and achieve a

return on the funds under his or her

control.

## RIVERSIDE COUNTY TREASURER'S POOLED INVESTMENT FUND IS CURRENTLY RATED: Aaa-bf BY MOODY'S INVESTOR'S SERVICE AND AAA/V1 BY FITCH RATINGS

	Month End Market	Month End Book	Paper Gain or	Paper Gain	Book	Yrs to	Modified
	Value (\$)*	Value (\$)	Loss (\$)	or Loss (%)	Yield (%)	Maturity	Duration
June	4,837,170,144.50	4,839,735,132.12	(2,564,987.62)	(0.05)	0.42	1.37	1.34
May	5,023,163,902.85	5,024,111,097.73	(947,194.88)	(0.02)	0.40	1.31	1.28
April	5,767,857,211.55	5,771,530,528.38	(3,673,316.83)	(0.06)	0.37	1.23	1.19
March	5,248,803,539.81	5,256,255,341.77	(7,451,801.96)	(0.14)	0.40	1.37	1.33
	-, -,,	-,,,-	(, = ,= = :: =)	(3.7)			
February	5,163,904,049.52	5,166,397,974.45	(2,493,924.93)	(0.05)	0.39	1.31	1.28
January	5,300,848,415.52	5,304,115,565.40	(3,267,149.88)	(0.06)	0.37	1.26	1.24

### **Current Market Data**

### **Economic Indicators**

Release Date	Indicator	Consensus	Actual
6/6/2014	Non-Farm Payrolls M/M change: Counts the number of paid employees working part-	213,000	217,000
	time or full-time in the nation's business and government establishments.		
6/6/2014	Employment Situation: Measures the number of unemployed as a percentage of the	6.4%	6.3%
	labor force.		
6/25/2014	Durable Goods Orders - M/M change: Reflects the new orders placed with domestic	0.4%	<b>-1.0</b> %
	manufacturers for immediate and future delivery of factory hard goods.		
6/25/2014	Real Gross Domestic Product - Q/Q change: The broadest measure of aggregate	-1.8%	-2.9%
	economic activity and encompasses every sector of the economy. GDP is the country's		
	most comprehensive economic scorecard.		
6/24/2014	<b>Consumer Confidence:</b> Measures consumer attitudes on present economic conditions	83.7	<b>85.2</b> %
	and expectations of future conditions.		
6/3/2014	Factory Orders M/M change: Represents the dollar level of new orders for both	0.5%	0.7%
	durable and nondurable goods.		
6/17/2014	Consumer Price Index - M/M change: The Consumer Price Index is a measure of the	0.2%	0.4%
	average price level of a fixed basket of goods and services purchased by consumers.		

### **Stock Indices**

	Value	C	Change
Dow Jones (DJIA)	\$ 16,826.60	\$	109.43
S&P 500 Index	\$ 1,960.23	\$	36.66
NASDAQ (NDX)	\$ 4,408.18	\$	165.56

### Commodities

	Value	C	Change
Nymex Crude	\$ 105.37	\$	2.66
Gold (USD/OZ)	\$ 1,327.32	\$	77.59

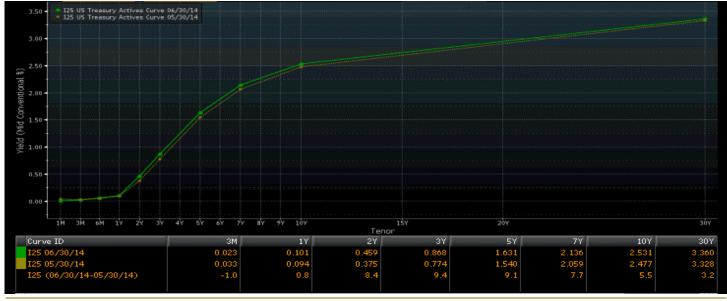
### **Fed Funds Target Rate**

Current Fed Funds Rate: 0-0.25%					
	Probability for FOMC Dates:				
Fed Move	7/30/2014	9/17/2014			
Decrease to 0.00%	60.0%	56.4%			
Increase to 0.25%	40.0%	41.2%			
Increase to 0.50%	0.0%	2.4%			
Increase to 0.75%	0.0%	0.0%			
Increase to 1%	0.0%	0.0%			

### **FOMC Meeting Schedule**

Release	%	Risk Assessment
April 30	025%	Risk to Growth
June 18	025%	Risk to Growth

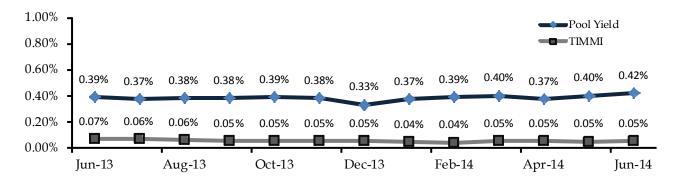
### US Treasury Curve (M/M)



### **TIMMI**

The Treasurer's Institutional Money Market Index (TIMMI) is compiled and reported by the Riverside County Treasurer's Capital Markets division. It is a composite index derived from four AAA rated prime institutional money market funds. Similar to the Treasurer's Office, prime money market funds invest in a diversified portfolio of U.S. dollar denominated money market instruments including U.S. Treasuries, government agencies, commercial paper, certificates of deposits, repurchase agreements, etc. TIMMI is currently comprised of the five multi billion dollar funds listed below.

AAA Rated Prime Institutional	Money-Market Funds	
Fund	Symbol	7 Day Yield
Fidelity Prime Institutional MMF	FIPXX	0.06%
Federated Prime Obligations Fund	POIXX	0.02%
Wells Fargo Advantage Heritage	WFJXX	0.07%
Morgan Stanley Institutional Prime Liquidity Fund	MPFXX	0.05%
JP Morgan	CJPXX	0.04%



### **Cash Flows**

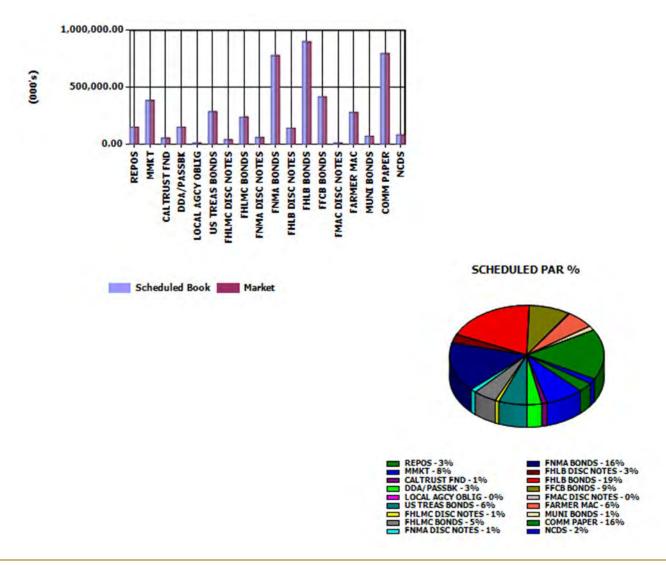
Month	Monthly Receipts	Monthly Disbursements	Difference	Required Matured Investments	Balance	Actual Investments Maturing	Available to Invest > 1 Year
07/2014					138.17		
07/2014	1,000.00	950.00	50.00		188.17	1,074.00	
08/2014	600.00	725.41	(125.41)		62.76	379.70	
09/2014	700.00	830.00	(130.00)	67.24	-	266.31	
10/2014	757.29	890.00	(132.71)	132.71	-	252.41	
11/2014	919.01	703.43	215.58		215.58	142.55	
12/2014	1,691.73	850.00	841.73		1,057.31	33.20	
01/2015	650.00	1,289.48	(639.48)		417.83	380.00	
02/2015	650.00	910.86	(260.86)		156.97	331.35	
03/2015	1,000.00	920.00	80.00		236.97	5.00	
04/2015	1,375.00	950.00	425.00		661.97	25.00	
05/2015	520.00	1,185.89	(665.89)	3.92	-	153.15	
06/2016	750.00	1,220.61	(470.61)	470.61	-	141.30	
TOTALS	10,613.03	11,425.68	(812.65)	674.48 13.94%	3,135.73	3,183.97 65.79%	4,165.22 86.06%

<sup>\*</sup> All values reported in millions (\$).

The Pooled Investment Fund cash flow requirements are based upon a 12 month historical cash flow model. Based upon projected cash receipts and maturing investments, there are sufficient funds to meet future cash flow disbursements over the next 12 months.

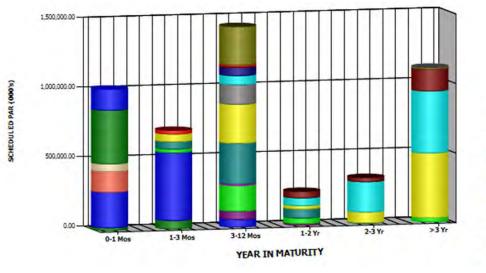
### **Asset Allocation**

Assets (000's)	Scheduled Par	Scheduled Book	Scheduled Market	Mkt/Sch Book	Yie ld	WAL (Yr)	Mat (Yr)
REPO	150,000.00	150,000.00	150,000.00	100.00%	0.10%	.003	.003
M M KT	385,000.00	385,000.00	385,000.00	100.00%	0.06%	.003	.003
CALTRUST FND	54,000.00	54,000.00	54,000.00	100.00%	0.40%	.003	.003
DDA/PASSBK	150,000.00	150,000.00	150,000.00	100.00%	0.08%	.003	.003
LOCAL AGCY OBLIG	425.00	425.00	425.00	100.00%	0.90%	5.964	5.964
US TREAS BONDS	285,000.00	285,120.90	285,173.25	100.02%	0.21%	.634	.634
FHLMC DISC NOTES	38,125.00	38,103.11	38,118.86	100.04%	0.10%	.280	.280
FHLMC BONDS	238,350.00	238,294.62	238,546.03	100.11%	1.09%	2.001	3.435
FNMA DISC NOTES	58,265.00	58,244.61	58,252.13	100.01%	0.08%	.370	.370
FNMA BONDS	781,564.00	781,310.48	779,413.66	99.76%	0.73%	2.714	2.902
FHLB DISC NOTES	140,500.00	140,447.16	140,479.23	100.02%	0.08%	.328	.328
FHLB BONDS	903,970.71	903,952.72	902,540.57	99.84%	0.84%	1.172	2.764
FFCB BONDS	416,950.00	416,938.70	417,036.20	100.02%	0.22%	.759	.783
FMAC DISC NOTES	10,000.00	9,995.95	9,997.00	100.01%	0.08%	.427	.427
FARMER MAC	280,000.00	279,979.77	280,148.10	100.06%	0.34%	.685	1.007
MUNIBONDS	70,700.00	70,690.68	70,690.68	100.00%	0.29%	.824	.824
COMM PAPER	797,493.00	797,231.41	797,349.44	100.01%	0.11%	.117	.117
NCDS	80,000.00	80,000.00	80,000.00	100.00%	0.14%	.152	.152



### **Maturity Distribution**

Scheduled Par (000's)	0-1 Mos	1-3 Mos	3-12 Mos	1-2 Yr	2-3 Yr	>3 Yr	Totals (000's)
REPO	150,000.00	-	-	-	-	-	150,000.00
MMKT	385,000.00	-	-	-	-	-	385,000.00
CALTRUST FND	54,000.00	-	-	-	-	-	54,000.00
DDA/PASSBK	150,000.00	-	-	-	-	-	150,000.00
LOCAL AGCY OBLIG	-	-	-	-	-	425.00	425.00
US TREAS BONDS	-	-	275,000.00	-	-	10,000.00	285.00
FHLMC DISC NOTES	-	25,000.00	13,125.00	-	-	-	38,125.00
FHLMC BONDS	-	-	5,000.00	46,000.00	29,625.00	157,725.00	238,350.00
FNMA DISC NOTES	-	-	58,265.00	-	-	-	58,265.00
FNMA BONDS	-	-	65,000.00	55,000.00	216,887.00	444,677.00	781,564.00
FHLB DISC NOTES	-	-	140,500.00	-	-	-	140,500.00
FHLB BONDS	-	55,000.00	280,000.00	25,000.00	78,685.71	465,285.00	903,970.71
FFCB BONDS	-	53,800.00	293,150.00	65,000.00	5,000.00	-	416,950.00
FMAC DISC NOTES	-	-	10,000.00	-	-	-	10,000.00
FARMER MAC	-	25,000.00	185,000.00	40,000.00	-	30,000.00	280,000.00
MUNI BONDS	-	-	58,630.00	12,070.00	-	-	70,700.00
COMM PAPER	255,000.00	487,214.00	55,279.00	-	-	-	797,493.00
NCDS	20,000.00	60,000.00	-	-	-	-	80,000.00
Totals (000's):	1,014,000.00	706,014.00	1,438,949.00	243,070.00	330,197.71	1,108,112.00	4,840,342.71
9/0	20.95%	14.59%	29.73%	5.02%	6.82%	22.89%	
Cumulative %	20.95%	35.53%	65.26%	70.28%	77.11%	100.00%	

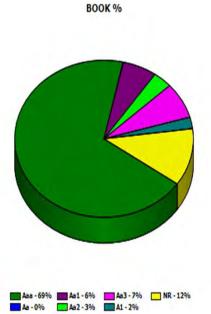




Moody (000's)	Par	Book	Market	MKT/Book	Yield
Aaa	3,324,724.71	3,324,411.43	3,321,610.36	99.92%	0.55%
Aa	5,000.00	4,998.50	4,989.65	99.82%	1.01%
Aa1	298,645.00	298,601.25	298,610.10	100.00%	0.12%
Aa2	167,120.00	167,075.16	167,100.16	100.01%	0.16%
Aa3	359,428.00	359,298.20	359,356.58	100.02%	0.12%
A1	115,000.00	114,949.86	114,974.29	100.02%	0.13%
NR	570,425.00	570,400.75	570,529.00	100.02%	0.16%
Totals (000's):	4,840,342.71	4,839,735.13	4,837,170.14	99.95%	0.42%

### **MOODY'S**

### **S & P**





S&P (000's)	Par	Book	Market	MKT/Book	Yield
AAA	489,000.00	488,981.06	489,052.25	100.01%	0.12%
AA+	3,012,664.71	3,012,303.01	3,009,456.55	99.91%	0.60%
AA	383,253.00	383,161.30	383,179.60	100.00%	0.12%
AA-	385,000.00	384,889.01	384,952.74	100.02%	0.12%
NR	570,425.00	570,400.75	570,529.00	100.02%	0.16%
Totals (000's):	4,840,342.71	4,839,735.13	4,837,170.14	99.95%	0.42%



		Maturity		Yield To	Par	Book	Market	Market	Unrealized	Modified	Years To
CUSIP	Description	Date	Coupon	Maturity	Value	Value	Price	Value	Gain/Loss	Duration	Maturity
Fund: 1 POO REPOS	<u>DL FUND</u>										
REPO	WELLS FARGO REPO	07/01/2014	.100	.100	150,000,000.00	150,000,000.00	100.000000	150,000,000.00	0.00	.003	.003
			.100	.100	150,000,000.00	150,000,000.00	100.000000	150,000,000.00	0.00	.003	.003
MMKT	CALTRUCT HERETAGE	07/01/0014	0.77	067	125 000 000 00	125 000 000 00	100 000000	125 000 000 00	0.00	000	000
WFJXX FIPXX	CALTRUST HERITAGE FIDELITY PRIME	07/01/2014 07/01/2014	.067 .064	.067 .064	125,000,000.00 145,000,000.00	125,000,000.00 145,000,000.00	100.000000 100.000000	125,000,000.00 145,000,000.00	0.00	.003	.003
POIXX	FEDERATED PRIME	07/01/2014	.019	.019	10,000,000.00	10,000,000.00	100.000000	10,000,000.00	0.00	.003	.003
MPFXX	MORGAN STANLEY	07/01/2014	.057	.057	85,000,000.00	85,000,000.00	100.000000	85,000,000.00	0.00	.003	.003
CJPXX	JP MORGAN PRIME	07/01/2014	.034	.034	20,000,000.00 385,000,000.00	20,000,000.00 385,000,000.00	100.000000 100.000000	20,000,000.00 385,000,000.00	0.00	.003	.003
CALTRUST 1	FND		.000	.000	363,000,000.00	363,000,000.00	100.000000	363,000,000.00	0.00	.003	.003
CLTR	CALTRUST SHT TERM	07/01/2014	.403	.403	54,000,000.00	54,000,000.00	100.000000	54,000,000.00	0.00	.003	.003
			.403	.403	54,000,000.00	54,000,000.00	100.000000	54,000,000.00	0.00	.003	.003
DDA/PASSB CASH	UB MANAGED RATE	07/01/2014	.079	.079	150,000,000.00	150,000,000.00	100.000000	150,000,000.00	0.00	.003	.003
CASII	OD MANAGED RATE	07/01/2014	.079	.079	150,000,000.00	150,000,000.00	100.000000	150,000,000.00	0.00	.003	.003
LOCAL AGO											
LAO	US DIST COURTHOUSE	06/15/2020	.897	.897 .897	425,000.00 <b>425,000.00</b>	425,000.00 425,000.00	100.000000 100.000000	425,000.00 <b>425,000.00</b>	0.00	3.093 3.093	5.964 <b>5.964</b>
US TREAS B	ONDS		.097	.097	425,000.00	425,000.00	100.000000	423,000.00	0.00	3.033	3.904
912828TU4	U.S. TREASURY BOND	10/31/2014	.250	.184	25,000,000.00	25,017,578.13	100.051000	25,012,750.00	-4,828.13	.336	.337
912828TU4	U.S. TREASURY BOND	10/31/2014	.250	.187	25,000,000.00	25,016,601.56	100.051000	25,012,750.00	-3,851.56	.336	.337
912828UP3 912828SE1	U.S. TREASURY BOND U.S. TREASURY BOND	02/28/2015 02/15/2015	.250 .250	.197 .192	25,000,000.00 25,000,000.00	25,017,578.13 25,018,554.69	100.105000 100.109000	25,026,250.00 25,027,250.00	8,671.87 8,695.31	.665 .624	.666 .630
912828UP3	U.S. TREASURY BOND	02/28/2015	.250	.197	25,000,000.00	25,017,578.13	100.105000	25,026,250.00	8,671.87	.665	.666
912828UK4	U.S. TREASURY BOND	01/31/2015	.250	.182	25,000,000.00	25,020,507.81	100.098000	25,024,500.00	3,992.19	.582	.589
912828RZ5 912828RZ5	U.S. TREASURY BOND U.S. TREASURY BOND	01/15/2015 01/15/2015	.250 .250	.180 .180	25,000,000.00 25,000,000.00	25,020,507.81 25,020,507.81	100.094000 100.094000	25,023,500.00 25,023,500.00	2,992.19 2,992.19	.541 .541	.545 .545
912828RZ5	U.S. TREASURY BOND	01/15/2015	.250	.173	25,000,000.00	25,021,484.38	100.094000	25,023,500.00	2,015.62	.541	.545
912828UK4	U.S. TREASURY BOND	01/31/2015	.250	.176	25,000,000.00	25,021,484.38	100.098000	25,024,500.00	3,015.62	.582	.589
912828RZ5 912828TM2	U.S. TREASURY BOND U.S. TREASURY BOND	01/15/2015 08/31/2017	.250 .625	.179 1.013	25,000,000.00 5,000,000.00	25,019,531.25 4,937,109.38	100.094000 98.906000	25,023,500.00 4,945,300.00	3,968.75 8,190.62	.541 3.118	.545 3.173
912828TB6	U.S. TREASURY BOND	06/30/2017	.750	.932	5,000,000.00	4,971,875.00	99.594000	4,979,700.00	7,825.00	2.958	3.003
			.265	.212	285,000,000.00	285,120,898.46	100.060789	285,173,250.00	52,351.54	.628	.633
FHLMC DISC		00 100 1001	400	100	25 000 000 00	24.005.000.44	00 002000	24 000 000 00	42.000.54	404	405
313397F22 313396AB9	FHLMC-DISC NOTE FHLMC-DISC NOTE	09/09/2014 01/02/2015	.100 .100	.100 .100	25,000,000.00 5,000,000.00	24,985,069.44 4,996,152.78	99.99 <u>2</u> 000 99.959000	24,998,000.00 4,997,950.00	12,930.56 1,797.22	.194 .509	.195 .510
313397R52	FHLMC-DISC NOTE	12/01/2014	.081	.081	3,125,000.00	3,123,741.41	99.970000	3,124,062.50	321.09	.421	.422
313397P88	FHLMC-DISC NOTE	11/18/2014	.083	.083	5,000,000.00	4,998,143.75	99.977000	4,998,850.00	706.25	.386	.386
FHLMC BON	JDS		.096	.096	38,125,000.00	38,103,107.38	99.983902	38,118,862.50	15,755.12	.279	.280
3134G3S50	FHLMC 4Yr	11/01/2016	.625	.647	10,000,000.00	9,991,200.00	100.103000	10,010,300.00	19,100.00	2.313	2.342
3134G32E9	FHLMC 2Yr	12/03/2014	.320	.320	5,000,000.00	5,000,000.00	100.084000	5,004,200.00	4,200.00	.426	.427
3134G34B3	FHLMC 3YrNc2YrB	01/28/2016	.500	.500	5,000,000.00	5,000,000.00	100.039000	5,001,950.00	1,950.00	1.566	1.581
3134G34B3 3134G34B3	FHLMC 3YrNc2YrB FHLMC 3YrNc2YrE	01/28/2016 01/28/2016	.500 .500	.500 .500	5,000,000.00 5,000,000.00	5,000,000.00 5,000,000.00	100.039000 100.039000	5,001,950.00 5,001,950.00	1,950.00 1,950.00	1.566 1.566	1.581 1.581
3134G34B3	FHLMC 3YrNc2YrB	01/28/2016	.500	.500	5,000,000.00	5,000,000.00	100.039000	5,001,950.00	1,950.00	1.566	1.581
3134G34B3	FHLMC 3YrNc2YrB	01/28/2016	.500	.500	5,000,000.00	5,000,000.00	100.039000	5,001,950.00	1,950.00	1.566	1.581
3134G34B3 3134G34B3	FHLMC 3YrNc2YrB FHLMC 3YrNc2YrE	01/28/2016 01/28/2016	.500 .500	.507 .507	10,000,000.00 6,000,000.00	9,998,000.00 5,998,800.00	100.039000 100.039000	10,003,900.00 6,002,340.00	5,900.00 3,540.00	1.566 1.566	1.581 1.581
3134G33R9	FHLMC 3YrNc1YrE	01/15/2016	.450	.450	5,000,000.00	5,000,000.00	100.079000	5,003,950.00	3,950.00	1.531	1.545
3134G3S50	FHLMC 4Yr	11/01/2016	.625	.600	4,625,000.00	4,629,301.25	100.103000	4,629,763.75	462.50	2.314	2.342
3134G36J4	FHLMC 3.5YrNc3MoB	09/14/2016	.650	.650	5,000,000.00	5,000,000.00	99.887000	4,994,350.00 4,994,350.00	-5,650.00	2.182	2.211
3134G36J4 3134G36J4	FHLMC 3YrNc3MoB FHLMC 3.5YrNc3MoB	09/14/2016 09/14/2016	.650 .650	.656 .650	5,000,000.00 5,000,000.00	4,999,000.00 5,000,000.00	99.887000 99.887000	4,994,350.00	-4,650.00 -5,650.00	2.182 2.182	2.211 2.211
3134G4MB1	FHLMC 5YrNc6MoB	12/18/2018	1.500	1.500	5,000,000.00	5,000,000.00	100.195000	5,009,750.00	9,750.00	4.303	4.471
3134G4M88	FHLMC 5YrNc6MoB	12/18/2018	1.375	1.375	10,000,000.00	10,000,000.00	100.175000	10,017,500.00	17,500.00	4.316	4.471
3134G4PC6 3134G4PC6	FHLMC 5YrNc6MoB FHLMC 5YrNc6MoB	12/17/2018 12/17/2018	1.375 1.375	1.375 1.422	5,000,000.00 2,675,000.00	5,000,000.00 2,668,981.25	100.174000 100.174000	5,008,700.00 2,679,654.50	8,700.00 10,673.25	4.313 4.312	4.468 4.468
3134G4QA9	FHLMC 5YrNc6MoB	12/27/2018	1.500	1.500	13,300,000.00	13,300,000.00	100.232000	13,330,856.00	30,856.00	4.328	4.496
3134G4Q68	FHLMC 4YrNc6MoB	12/27/2017	.750	.750	5,000,000.00	5,000,000.00	100.105000	5,005,250.00	5,250.00	3.440	3.496
3134G4QQ4 3134G4RC4	FHLMC 5YrNc6MoB FHLMC 5YrNc6MoB	12/27/2018 12/27/2018	1.500 1.150	1.500 1.150	10,000,000.00 10,000,000.00	10,000,000.00 10,000,000.00	100.232000 100.162000	10,023,200.00 10,016,200.00	23,200.00 16,200.00	4.328 4.365	4.496 4.496
3134G4RC4 3134G4T81	FHLMC 5YrNc6MoB	01/30/2019	1.625	1.625	6,750,000.00	6,750,000.00	100.124000	6,758,370.00	8,370.00	4.303	4.490
3134G4T81	FHLMC 5YrNc6MoB	01/30/2019	1.625	1.625	10,000,000.00	10,000,000.00	100.124000	10,012,400.00	12,400.00	4.370	4.589
3134G4V39 3134G4VL9	FHLMC 5YrNc6MoB FHLMC 5YrNc6MoB	02/28/2019	1.500	1.500	20,000,000.00 5,000,000.00	20,000,000.00 5,000,000.00	100.197000 100.212000	20,039,400.00 5,010,600.00	39,400.00	4.469	4.668
3134G4VL9 3134G4V39	FHLMC 5YrNc6MoB	02/28/2019 02/28/2019	1.500 1.500	1.500 1.500	15,000,000.00	15,000,000.00	100.212000	15,029,550.00	10,600.00 29,550.00	4.469 4.469	4.668 4.668
3134G4VL9	FHLMC 5YrNc6MoB	02/28/2019	1.500	1.510	5,000,000.00	4,997,500.00	100.212000	5,010,600.00	13,100.00	4.469	4.668
3134G4VM7	FHLMC 5YrNc6MoB	03/11/2019	1.500	1.500	5,000,000.00	5,000,000.00	100.171000	5,008,550.00	8,550.00	4.499	4.699
3137EADL0 3137EADL0	FHLMC 3.5Yr FHLMC 3.5Yr	09/29/2017 09/29/2017	1.000 1.000	1.008 1.009	10,000,000.00 10,000,000.00	9,997,340.00 9,996,800.00	99.794000 99.794000	9,979,400.00 9,979,400.00	-17,940.00 -17,400.00	3.179 3.179	3.252 3.252
3137EADL0	FHLMC 3.25Yr	09/29/2017	1.000	1.100	10,000,000.00	9,967,700.00	99.794000	9,979,400.00	11,700.00	3.178	3.252
ENIMA DICC	NOTES		1.080	1.087	238,350,000.00	238,294,622.50	100.082246	238,546,034.25	251,411.75	3.324	3.436
FNMA DISC 313589M42	FNMA DISC NOTE	10/29/2014	.065	.065	25,000,000.00	24,992,190.97	99.983000	24,995,750.00	3,559.03	.331	.332
313589P23	FNMA DISC NOTE	11/12/2014	.080	.080	9,800,000.00	9,796,493.78	99.978000	9,797,844.00	1,350.22	.369	.370
313589R70	FNMA DISC NOTE	12/03/2014	.080	.080	5,000,000.00	4,998,033.33	99.970000	4,998,500.00	466.67	.427	.427
313589R70 313589P98	FNMA DISC NOTE FNMA DISC NOTE	12/03/2014 11/19/2014	.080	.080	5,075,000.00 5,010,000.00	5,073,026.39 5,008,229.80	99.970000 99.976000	5,073,477.50 5,008,797.60	451.11 567.80	.427 .388	.427 .389
313589P98 313589P23	FNMA DISC NOTE	11/19/2014	.080	.080	3,380,000.00	3,378,749.40	99.978000	3,379,256.40	507.00	.388	.389
313589R70	FNMA DISC NOTE	12/03/2014	.090	.090	5,000,000.00	4,997,887.50	99.970000	4,998,500.00	612.50	.427	.427
FNMA BONI	ns		.075	.075	58,265,000.00	58,244,611.17	99.977904	58,252,125.50	7,514.33	.369	.370
3136FP6X0	FNMA 5Yr	02/04/2016	.253	.310	10,000,000.00	9,990,000.00	100.190000	10,019,000.00	29,000.00	1.589	1.600
3136G0PU9	FNMA 5YrNc1YrB	07/10/2017	.850	.850	4,980,000.00	4,980,000.00	99.974000	4,978,705.20	-1,294.80	2.980	3.030
3136G0RT0 3136G0RW3	FNMA 5YrNc1YrB FNMA 5YrNc2YrB	07/26/2017 07/25/2017	1.150	1.150	5,000,000.00	5,000,000.00	99.964000	4,998,200.00	-1,800.00	2.996	3.074
		07 / 25 / 2017	.750	.750	10,000,000.00	10,000,000.00	100.045000	10,004,500.00	4,500.00	3.019	3.071

CUSIP	Description	Maturity Date	Coupon	Yield To Maturity	Par Value	Book Value	Market Price	Market Value	Unrealized Gain/Loss	Modified Duration	Years To Maturity
3136G0TZ4	FNMA 5YrNc1YrB	08/15/2017	.750	.750	5,000,000.00	5,000,000.00	99.926000	4,996,300.00	-3,700.00	3.074	3.129
3136G0UX7	FNMA 5YrNc1YrB	08/16/2017	.750	.750	5,000,000.00	5,000,000.00	100.079000	5,003,950.00	3,950.00	3.077	3.132
3136G0YU9	FNMA 5YrNc1YrB	08/28/2017	.875	.875	10,000,000.00	10,000,000.00	99.806000	9,980,600.00	-19,400.00	3.108	3.164
3136G0B59	FNMA 5YrNc1YrB	09/20/2017	.700	.700	5,000,000.00	5,000,000.00	100.037000	5,001,850.00	1,850.00	3.175	3.227
3136G0E64	FNMA 5YrNc1YrB	09/27/2017	.700	.700	5,000,000.00	5,000,000.00	100.101000	5,005,050.00	5,050.00	3.194	3.247
3136G0E64	FNMA 5YrNc1YrB	09/27/2017	.700	.700	5,000,000.00	5,000,000.00	100.101000	5,005,050.00	5,050.00	3.194	3.247
3136G0B59	FNMA 5YrNc1YrB	09/20/2017	.700	.700	5,000,000.00	5,000,000.00	100.037000	5,001,850.00	1,850.00	3.175	3.227
3136G0W49	FNMA 5YrNc1YrB	11/08/2017	.700 .500	.700	10,000,000.00	10,000,000.00	100.030000	10,003,000.00	3,000.00	3.308	3.362 1.312
3135G0QB2 3135G0RS4	FNMA 3YrNc1YrE FNMA 3YrNc2YrE	10/22/2015 11/06/2015	.500	.489 .500	5,000,000.00 10,000,000.00	5,001,562.50 10,000,000.00	100.288000 100.076000	5,014,400.00 10,007,600.00	12,837.50 7,600.00	1.304 1.343	1.353
3135G0RY1	FNMA 3YrNc2YrE	11/25/2015	.480	.480	10,000,000.00	10,000,000.00	99.991000	9,999,100.00	-900.00	1.396	1.405
3135G0RZ8	FNMA 3.5YrNc2YrE	05/26/2016	.550	.550	5,000,000.00	5,000,000.00	99.838000	4,991,900.00	-8,100.00	1.892	1.907
3136G0Y21	FNMA 4YrNc1YrB	11/07/2016	.600	.600	5,000,000.00	5,000,000.00	100.043000	5,002,150.00	2,150.00	2.336	2.359
3136G03B5	FNMA 5YrNc6MoB	11/07/2017	.750	.750	5,250,000.00	5,250,000.00	99.816000	5,240,340.00	-9,660.00	3.309	3.359
3136G12F5	FNMA 5YrNc1YrB	12/18/2017	.750	.750	10,000,000.00	10,000,000.00	99.957000	9,995,700.00	-4,300.00	3.415	3.471
3135G0RS4	FNMA 3YrNc1YrE	11/06/2015	.500	.500	5,000,000.00	5,000,000.00	100.076000	5,003,800.00	3,800.00	1.343	1.353
3136G13S6	FNMA 5YrNc1YrB	12/13/2017	.800	.800	5,000,000.00	5,000,000.00	99.822000	4,991,100.00	-8,900.00	3.398	3.458
3136G12F5	FNMA 5YrNc1YrB	12/18/2017	.750	.750	8,752,000.00	8,752,000.00	99.957000	8,748,236.64	-3,763.36	3.415	3.471
3136G12D0 3136G14Q9	FNMA 5YrNc1YrB FNMA 5YrNc1YrB	12/13/2017 12/26/2017	.750 .750	.750 .750	5,000,000.00 10,000,000.00	5,000,000.00 10,000,000.00	99.661000 99.183000	4,983,050.00 9,918,300.00	-16,950.00 -81,700.00	3.406 3.437	3.458 3.493
3136G14Q9 3136G16J3	FNMA 511Nc111B FNMA 5YrNc1YrB	12/27/2017	.800	.800	5,000,000.00	5,000,000.00	99.411000	4,970,550.00	-29,450.00	3.445	3.496
3136G13S6	FNMA 5YrNc1YrB	12/13/2017	.800	.800	5,000,000.00	5,000,000.00	99.822000	4,991,100.00	-8,900.00	3.398	3.458
3136G17E3	FNMA 5YrNc1YrB	12/26/2017	.700	.700	8,750,000.00	8,750,000.00	99.813000	8,733,637.50	-16,362.50	3.443	3.493
3136G1A66	FNMA 5YrNc1YrB	12/26/2017	.700	.700	10,000,000.00	10,000,000.00	99.874000	9,987,400.00	-12,600.00	3.440	3.493
3136G1B40	FNMA 5YrNc1YrB	01/30/2018	.750	.750	5,000,000.00	5,000,000.00	99.936000	4,996,800.00	-3,200.00	3.518	3.589
3136G1B32	FNMA 5YrNc1YrB	01/30/2018	.700	.700	5,000,000.00	5,000,000.00	99.476000	4,973,800.00	-26,200.00	3.523	3.589
3136G1AQ2	FNMA 5YrNc6MoB	01/30/2018	.700	.700	7,200,000.00	7,200,000.00	100.033000	7,202,376.00	2,376.00	3.523	3.589
3136G1C56	FNMA 5YrNc1YrB	01/29/2018	.800	.800	10,000,000.00	10,000,000.00	99.941000	9,994,100.00	-5,900.00	3.511	3.586
3136G1AJ8	FNMA 5YrNc1YrB	01/30/2018	.700	.700	10,000,000.00	10,000,000.00	99.396000	9,939,600.00	-60,400.00	3.523	3.589
3136G1AY5 3136G1BF5	FNMA 5YrNc1YrB FNMA 5YrNc1YrB	01/30/2018 01/30/2018	.750 .700	.750 .700	4,500,000.00 10,000,000.00	4,500,000.00 10,000,000.00	99.867000 99.659000	4,494,015.00 9,965,900.00	-5,985.00 -34,100.00	3.518 3.523	3.589 3.589
3136G1DF3	FNMA 511Nc111B FNMA 5YrNc1YrB	02/28/2018	.800	.800	15,000,000.00	15,000,000.00	99.926000	14,988,900.00	-11,100.00	3.597	3.668
3136G1DA4	FNMA 5YrNc1YrB	02/28/2018	1.000	1.000	10,000,000.00	10,000,000.00	99.793000	9,979,300.00	-20,700.00	3.580	3.668
3136G1DA4	FNMA 5YrNc1YrB	02/28/2018	1.000	1.006	5,000,000.00	4,998,500.00	99.793000	4,989,650.00	-8,850.00	3.580	3.668
3136G1DB2	FNMA 5YrNc6MoB	02/28/2018	1.000	1.000	10,000,000.00	10,000,000.00	99.579000	9,957,900.00	-42,100.00	3.580	3.668
3136G1CW7	FNMA 5YrNc1YrB	02/20/2018	.800	.826	5,000,000.00	4,993,750.00	99.735000	4,986,750.00	-7,000.00	3.569	3.647
3136G1DB2	FNMA 5YrNc6MoB	02/28/2018	1.000	1.000	10,000,000.00	10,000,000.00	99.579000	9,957,900.00	-42,100.00	3.580	3.668
3136G1ET2	FNMA 5YrNc6MoB	03/06/2018	1.000	1.000	10,000,000.00	10,000,000.00	99.556000	9,955,600.00	-44,400.00	3.596	3.685
3136G1FW4	FNMA 5YrNc6MoB	03/19/2018	1.000	1.005	5,000,000.00	4,998,750.00	99.538000	4,976,900.00	-21,850.00	3.632	3.721
3136G1FW4	FNMA 5YrNc6MoB	03/19/2018	1.000	1.000	10,000,000.00	10,000,000.00	99.538000	9,953,800.00	-46,200.00	3.632	3.721 3.721
3136G1FW4 3136G1GS2	FNMA 5YrNc6MoB FNMA 5YrNc6MoB	03/19/2018 03/27/2018	1.000 1.000	1.000 1.000	5,000,000.00 5,000,000.00	5,000,000.00 5,000,000.00	99.538000 100.142000	4,976,900.00 5,007,100.00	-23,100.00 7,100.00	3.632 3.688	3.742
3136G1GN3	FNMA 511Nc6W6B FNMA 5YrNc1YrB	03/27/2018	.800	.800	5,000,000.00	5,000,000.00	99.701000	4,985,050.00	-14,950.00	3.672	3.742
3136G1GR4	FNMA 3.5YrNc6MoB	09/27/2016	.625	.634	5,500,000.00	5,498,350.00	99.725000	5,484,875.00	-13,475.00	2.219	2.247
3136G1GR4	FNMA 3.5YrNc6MoB	09/27/2016	.625	.625	5,000,000.00	5,000,000.00	99.725000	4,986,250.00	-13,750.00	2.219	2.247
3136G1FW4	FNMA 5YrNc6MoB	03/19/2018	1.000	1.000	10,000,000.00	10,000,000.00	99.538000	9,953,800.00	-46,200.00	3.632	3.721
3136G1HC6	FNMA 5YrNc1YrB	03/28/2018	.850	.850	5,000,000.00	5,000,000.00	99.591000	4,979,550.00	-20,450.00	3.670	3.745
3136G1HB8	FNMA 5YrNc1YrB	03/28/2018	.800	.800	5,000,000.00	5,000,000.00	99.500000	4,975,000.00	-25,000.00	3.674	3.745
3136G1HE2	FNMA 5YrNc6MoB	03/20/2018	.750	.765	5,000,000.00	4,996,250.00	99.968000	4,998,400.00	2,150.00	3.656	3.723
3136G1HP7 3135G0VQ3	FNMA 5YrNc1YrB	03/28/2018	.800	.800	5,000,000.00	5,000,000.00	99.574000	4,978,700.00	-21,300.00	3.674	3.745
3135G0VQ3 3135G0WE9	FNMA 3YrNc6MoB FNMA 3.5YrNc6MoB	09/26/2016 10/25/2016	.650 .700	.650 .700	5,000,000.00 5,000,000.00	5,000,000.00 5,000,000.00	99.850000 99.700000	4,992,500.00 4,985,000.00	-7,500.00 -15,000.00	2.216 2.294	2.244 2.323
3135G0WE9	FNMA 3.5YrNc6MoB	10/25/2016	.700	.700	5,000,000.00	5,000,000.00	99.700000	4,985,000.00	-15,000.00	2.294	2.323
3135G0WE9	FNMA 3.5YrNc6MoB	10/25/2016	.700	.700	5,000,000.00	5,000,000.00	99.700000	4,985,000.00	-15,000.00	2.294	2.323
3135G0WE9	FNMA 3.5YrNc6MoB	10/25/2016	.700	.700	10,000,000.00	10,000,000.00	99.700000	9,970,000.00	-30,000.00	2.294	2.323
3135G0WE9	FNMA 3.5YrNc6MoB	10/25/2016	.700	.700	5,000,000.00	5,000,000.00	99.700000	4,985,000.00	-15,000.00	2.294	2.323
3135G0WE9	FNMA 3.5YrNc6MoB	10/25/2016	.700	.700	10,000,000.00	10,000,000.00	99.700000	9,970,000.00	-30,000.00	2.294	2.323
3135G0WE9	FNMA 3.5YrNc6MoB	10/25/2016	.700	.700	10,000,000.00	10,000,000.00	99.700000	9,970,000.00	-30,000.00	2.294	2.323
3136G1JY6	FNMA 5YrNc6MoC	04/24/2018	.800	.800	10,000,000.00	10,000,000.00	99.259000	9,925,900.00	-74,100.00	3.746	3.819
3135G0WE9	FNMA 3.5YrNc6MoB	10/25/2016	.700	.700	5,000,000.00	5,000,000.00	99.700000	4,985,000.00	-15,000.00	2.294	2.323
3136G1KB4	FNMA 5YrNc6MoC	04/16/2018	.875	.875	10,000,000.00	10,000,000.00	99.215000	9,921,500.00	-78,500.00	3.726	3.797
3136G1KJ7	FNMA 5YrNc6MoB	04/30/2018	.750	.750	10,000,000.00	10,000,000.00	99.316000	9,931,600.00	-68,400.00	3.767	3.836
3135G0WL3	FNMA 3.5YrNc6MoB	10/25/2016	.625	.625	5,000,000.00	5,000,000.00	99.644000	4,982,200.00	-17,800.00	2.297	2.323
3135G0WL3	FNMA 3.5YrNc6MoB	10/25/2016	.625	.625	10,000,000.00	10,000,000.00 10,000,000.00	99.644000	9,964,400.00	-35,600.00	2.297	2.323
3135G0WL3 3136G1KB4	FNMA 3.5YrNc6MoB FNMA 5YrNc1YrB	10/25/2016 04/16/2018	.625 .875	.625 .875	10,000,000.00 5,000,000.00	5,000,000.00	99.644000 99.215000	9,964,400.00 4,960,750.00	-35,600.00 -39,250.00	2.297 3.726	2.323 3.797
3135G1Kb4 3135G0WL3	FNMA 3.5YrNc6MoB	10/25/2016	.625	.625	20,000,000.00	20,000,000.00	99.644000	19,928,800.00	-71,200.00	2.297	2.323
3135G0WLS	FNMA 3.5YrNc6MoB	11/15/2016	.600	.600	10,000,000.00	10,000,000.00	99.519000	9,951,900.00	-48,100.00	2.353	2.323
3136G1JW0	FNMA 5YrNc6MoB	04/18/2018	1.000	1.000	5,610,000.00	5,610,000.00	99.188000	5,564,446.80	-45,553.20	3.729	3.803
3135G0WS8	FNMA 3.5YrNc1YrB	11/15/2016	.600	.600	10,000,000.00	10,000,000.00	99.519000	9,951,900.00	-48,100.00	2.353	2.381
3135G0WW9	FNMA 3YrNc6MoB	05/20/2016	.520	.520	10,000,000.00	10,000,000.00	99.751000	9,975,100.00	-24,900.00	1.876	1.890
3136G1KW8	FNMA 5YrNc6MoB	05/08/2018	.800	.800	5,000,000.00	5,000,000.00	99.647000	4,982,350.00	-17,650.00	3.785	3.858
3136G14F3	FNMA 3.5YrNc6MoB	12/27/2016	.680	.665	12,000,000.00	12,006,600.00	99.516000	11,941,920.00	-64,680.00	2.467	2.496
3135G0WS8	FNMA 3.5YrNc1YrE	11/15/2016	.600	.600	5,000,000.00	5,000,000.00	99.519000	4,975,950.00	-24,050.00	2.353	2.381
3135G0WS8 3135G0WS8	FNMA 3.5YrNc1YrE	11/15/2016	.600	.600	5,000,000.00 5,000,000.00	5,000,000.00 5,000,000.00	99.519000	4,975,950.00 4,975,950.00	-24,050.00	2.353	2.381
3135G0WS8 3135G0WS8	FNMA 3.5YrNc1YrE FNMA 3.5YrNc1YrE	11/15/2016 11/15/2016	.600 .600	.600 .600	10,000,000.00	10,000,000.00	99.519000 99.519000	4,975,950.00 9,951,900.00	-24,050.00 -48,100.00	2.353 2.353	2.381 2.381
3135G0WS8 3135G0WS8	FNMA 3.5YrNc1YrE FNMA 3.5YrNc1YrE	11/15/2016	.600	.600	5,000,000.00	5,000,000.00	99.519000	4,975,950.00	-48,100.00 -24,050.00	2.353	2.381
3136G1KJ7	FNMA 5.511Nc111E FNMA 5YrNc6MoB	04/30/2018	.750	.750	5,000,000.00	5,000,000.00	99.316000	4,965,800.00	-34,200.00	3.767	3.836
3136G1KW8	FNMA 5YrNc6MoB	05/08/2018	.800	.800	21,750,000.00	21,750,000.00	99.647000	21,673,222.50	-76,777.50	3.785	3.858
3136G1LT4	FNMA 3.5YrNc1YrB	11/28/2016	.500	.512	10,000,000.00	9,996,000.00	99.370000	9,937,000.00	-59,000.00	2.393	2.416
3135G0WS8	FNMA 3.5YrNc1YrB	11/15/2016	.600	.600	3,635,000.00	3,635,000.00	99.519000	3,617,515.65	-17,484.35	2.353	2.381
3135G0WS8	FNMA 3.5YrNc1YrB	11/15/2016	.600	.604	10,000,000.00	9,998,500.00	99.519000	9,951,900.00	-46,600.00	2.353	2.381
3135G0WS8	FNMA 3.5YrNc1YrB	11/15/2016	.600	.600	10,000,000.00	10,000,000.00	99.519000	9,951,900.00	-48,100.00	2.353	2.381
3136G1LT4	FNMA 3.5YrNc1YrB	11/28/2016	.500	1.009	752,000.00	739,216.00	99.370000	747,262.40	8,046.40	2.387	2.416
3136G1MU0	FNMA 5YrNc6MoB	06/12/2018	.850 1.650	1.077	10,000,000.00	9,911,500.00	99.617000	9,961,700.00	50,200.00	3.873	3.953
3136G1YU7 3136G1YU7	FNMA 5YrNc6MoB FNMA 5YrNc6MoB	01/30/2019 01/30/2019	1.650 1.650	1.650 1.650	5,000,000.00 12,885,000.00	5,000,000.00 12,885,000.00	100.125000 100.125000	5,006,250.00 12,901,106.25	6,250.00 16,106.25	4.367 4.367	4.589 4.589
3135G0KM4	FNMA 1Yr	05/27/2015	.500	.182	20,000,000.00	20,078,200.00	100.125000	20,055,200.00	-23,000.00	.906	.907
3135G0KM4	FNMA 1.25Yr	05/27/2015	.500	.157	20,000,000.00	20,084,102.60	100.276000	20,055,200.00	-28,902.60	.906	.907
						. ,			-,		

riveriside county treasurer-tax collector 47 8

CHOTE	Description	Maturity		Yield To	Par Value	Book	Market	Market	Unrealized	Modified	Years To
CUSIP 3135G0PQ0	FNMA 3.5Yr	Date 10/26/2017	Coupon .875	Maturity 1.141	Value 10,000,000.00	Value 9,905,700.00	Price 99.266000	Value 9,926,600.00	Gain/Loss 20,900.00	Duration 3.258	Maturity 3.326
3135G0KM4	FNMA 1Yr	05/27/2015	.500	.119	25,000,000.00	25,100,000.00	100.276000	25,069,000.00	-31,000.00	.907	.907
3135G0WJ8	FNMA 4Yr	05/21/2018	.875	1.396	15,000,000.00	14,701,500.00	98.322000	14,748,300.00	46,800.00	3.804	3.893
FHLB DISC	NOTES		.738	.726	781,564,000.00	781,310,481.10	99.724867	779,413,658.94	-1,896,822.16	2.849	2.900
313385J98	FHLB DISC NOTE	10/10/2014	.080	.080	10,000,000.00	9,996,044.44	99.988778	9,998,877.78	2,833.34	.279	.279
313385K62	FHLB DISC NOTE	10/15/2014	.075	.075	5,000,000.00	4,998,104.15	99.988222	4,999,411.11	1,306.96	.293	.293
313385J98	FHLB DISC NOTE	10/10/2014	.075	.075	5,000,000.00	4,998,208.33	99.988778	4,999,438.89	1,230.56	.279	.279
313385J98 313385K88	FHLB DISC NOTE FHLB DISC NOTE	10/10/2014 10/17/2014	.075 .075	.075 .075	15,500,000.00 10,000,000.00	15,494,510.42 9,996,354.17	99.988778 99.988000	15,498,260.56 9,998,800.00	3,750.14 2,445.83	.279 .298	.279 .299
313385L53	FHLB DISC NOTE	10/17/2014	.075	.075	10,000,000.00	9,996,250.00	99.987444	9,998,744.44	2,494.44	.312	.312
313385L53	FHLB DISC NOTE	10/22/2014	.075	.075	10,000,000.00	9,996,250.00	99.987444	9,998,744.44	2,494.44	.312	.312
313385L79	FHLB DISC NOTE	10/24/2014	.775	.078	10,000,000.00	9,996,189.58	99.987222	9,998,722.22	2,532.64	.317	.318
313385L53	FHLB DISC NOTE	10/22/2014	.075	.075	5,000,000.00	4,998,197.92	99.987444	4,999,372.22	1,174.30	.312	.312
313385M45 313385N36	FHLB DISC NOTE FHLB DISC NOTE	10/29/2014 11/05/2014	.075 .078	.075 .078	5,000,000.00 5,000,000.00	4,998,177.08 4,998,062.50	99.983333 99.982361	4,999,166.67 4,999,118.06	989.59 1,055.56	.331 .350	.332 .351
313385N36	FHLB DISC NOTE	11/05/2014	.078	.077	10,000,000.00	9,996,214.17	99.982361	9,998,236.11	2,021.94	.350	.351
313385N51	FHLB DISC NOTE	11/07/2014	.078	.078	5,000,000.00	4,998,073.26	99.982083	4,999,104.17	1,030.91	.356	.356
313385P26	FHLB DISC NOTE	11/12/2014	.078	.078	5,000,000.00	4,998,050.00	99.981389	4,999,069.44	1,019.44	.369	.370
313385P42	FHLB DISC NOTE	11/14/2014	.076	.076	5,000,000.00	4,998,131.67	99.981111	4,999,055.56	923.89	.375	.375
313385P91 313385P91	FHLB DISC NOTE FHLB DISC NOTE	11/19/2014 11/19/2014	.075 .078	.075 .078	10,000,000.00 15,000,000.00	9,996,229.17 14,994,117.50	99.980417 99.980417	9,998,041.67 14,997,062.50	1,812.50 2,945.00	.388 .388	.389 .389
313300171	THED DISC NOTE	11/15/2014	.126	.076	140,500,000.00	140,447,164.36	99.985214	140,479,225.84	32,061.48	.328	.328
FHLB BOND											
313372KE3	FHLB 4Yr	02/04/2015	.163	.163	15,000,000.00	15,000,000.00	100.034000	15,005,100.00	5,100.00	.594	.600
313378AC5 313378U58	FHLB 3Yr FHLB 3Yr	05/22/2015 05/04/2015	.500 .700	.500 .700	5,000,000.00 15,000,000.00	5,000,000.00 15,000,000.00	100.295000 100.418000	5,014,750.00 15,062,700.00	14,750.00 62,700.00	.891 .840	.893 .844
313378U58 313380UF2	FHLB 5YrNc3MoB	10/10/2017	.625	.625	10,000,000.00	10,000,000.00	100.418000	10,001,000.00	1,000.00	3.235	3.282
313381H24	FHLB 3Yr	01/16/2015	.250	.307	5,000,000.00	4,994,000.00	100.072000	5,003,600.00	9,600.00	.543	.548
313381YP4	FHLB 2Yr	02/20/2015	.250	.293	5,000,000.00	4,995,550.00	100.069000	5,003,450.00	7,900.00	.637	.644
313381VK8	FHLB 3.5YrNc6MoB	07/29/2016	.575	.636	5,000,000.00	4,989,500.00	99.990000	4,999,500.00	10,000.00	2.060	2.082
313381XU4 313382PH0	FHLB 5YrNc3MoB FHLB 5YrNc6MoB	02/13/2018 04/25/2018	.650 .800	.650 .800	7,350,000.00 10,000,000.00	7,350,000.00 10,000,000.00	100.028000 99.724000	7,352,058.00 9,972,400.00	2,058.00 -27,600.00	3.581 3.749	3.627 3.822
313382PP2	FHLB 511Nc6MoB	04/25/2018	.850	.850	8,350,000.00	8,350,000.00	99.593000	8,316,015.50	-33,984.50	3.745	3.822
313382LE1	FHLB 3.5YrNc3MoB	10/11/2016	.625	.625	9,400,000.00	9,400,000.00	99.884000	9,389,096.00	-10,904.00	2.258	2.285
313382SL8	FHLB 3.5YrNc3MoB	10/24/2016	.550	.550	10,000,000.00	10,000,000.00	99.838000	9,983,800.00	-16,200.00	2.297	2.321
313380S57	FHLB 4YrNc3MoA	10/11/2016	.700	.700	4,285,714.00	4,285,714.00	100.006000	4,285,971.14	257.14	2.255	2.285
313382Y31 3133833M1	FHLB 5YrNc6MoB FHLB 5YrNC3MoB	05/21/2018 05/23/2018	.750 .750	.750 .750	12,000,000.00 10,000,000.00	12,000,000.00 10,000,000.00	99.013000 99.026000	11,881,560.00 9,902,600.00	-118,440.00 -97,400.00	3.825 3.831	3.893 3.899
3133833]8	FHLB 511NC5M0B	05/25/2018	.750	.750	10,000,000.00	10,000,000.00	99.167000	9,916,700.00	-83,300.00	3.836	3.904
3133834M0	FHLB 5YrNc6MoB	05/29/2018	.750	.750	5,000,000.00	5,000,000.00	99.372000	4,968,600.00	-31,400.00	3.848	3.915
3133836N6	FHLB 5YrNc1YrB	06/12/2018	.800	.800	10,000,000.00	10,000,000.00	99.276000	9,927,600.00	-72,400.00	3.879	3.953
3133836N6	FHLB 5YrNc1YrB	06/12/2018	.800	.800	10,000,000.00	10,000,000.00	99.276000	9,927,600.00	-72,400.00	3.879	3.953
313383CP4	FHLB 5YrNc3MoB	06/19/2018	.875	.875	5,000,000.00	5,000,000.00	99.045000	4,952,250.00	-47,750.00	3.892	3.973
313383CP4 313383CP4	FHLB 5YrNc3MoB FHLB 5YrNc3MoB	06/19/2018 06/19/2018	.875 .875	.875 .875	5,000,000.00 5,000,000.00	5,000,000.00 5,000,000.00	99.045000 99.045000	4,952,250.00 4,952,250.00	-47,750.00 -47,750.00	3.892 3.892	3.973 3.973
313383CP4	FHLB 5YrNc3MoB	06/19/2018	.875	.875	10,000,000.00	10,000,000.00	99.045000	9,904,500.00	-95,500.00	3.892	3.973
313383EM9	FHLB 5YrNc6MoB	06/20/2018	.900	.908	5,000,000.00	4,998,000.00	99.362000	4,968,100.00	-29,900.00	3.892	3.975
313383EN7	FHLB 5YrNc3MoB	06/20/2018	1.000	1.000	13,000,000.00	13,000,000.00	99.167000	12,891,710.00	-108,290.00	3.884	3.975
313383EP2	FHLB 5YrNc3MoB	06/20/2018	1.250	1.250	10,000,000.00	10,000,000.00	98.923000	9,892,300.00	-107,700.00	3.862	3.975
313383G62 313383G62	FHLB 3.5YrNc1MoB FHLB 3.5YrNc1MoB	12/19/2016 12/19/2016	.750 .750	.750 .750	5,000,000.00 10,000,000.00	5,000,000.00 10,000,000.00	99.853000 99.853000	4,992,650.00 9,985,300.00	-7,350.00 -14,700.00	2.442 2.442	2.474 2.474
313383KJ9	FHLB 5YrNc3MoB	06/27/2018	1.250	1.250	5,000,000.00	5,000,000.00	99.907000	4,995,350.00	-4,650.00	3.882	3.995
313383KJ9	FHLB 5YrNc3MoB	06/27/2018	1.250	1.250	5,000,000.00	5,000,000.00	99.907000	4,995,350.00	-4,650.00	3.882	3.995
313383KJ9	FHLB 5YrNc3MoB	06/27/2018	1.250	1.250	5,000,000.00	5,000,000.00	99.907000	4,995,350.00	-4,650.00	3.882	3.995
313383UE9	FHLB 1Yr	08/12/2014	.170	.177	15,000,000.00	14,998,892.55	100.007000	15,001,050.00	2,157.45	.118	.118
313383W64 313382LT8	FHLB 1Yr FHLB 1.5Yr	08/20/2014 09/22/2014	.170 .220	.170 .188	10,000,000.00 15,000,000.00	10,000,000.00 15,005,250.00	100.013000 100.032000	10,001,300.00 15,004,800.00	1,300.00 -450.00	.140 .230	.140 .230
313383XP1	FHLB 1.511	09/03/2014	.125	.187	15,000,000.00	14,990,640.00	100.032000	15,001,200.00	10,560.00	.178	.178
3130A0C81	FHLB 1Yr	11/18/2014	.125	.170	25,000,000.00	24,988,764.33	100.011000	25,002,750.00	13,985.67	.386	.386
313381YP4	FHLB 1Yr	02/20/2015	.250	.189	25,000,000.00	25,018,500.00	100.069000	25,017,250.00	-1,250.00	.638	.644
3130A0FX3	FHLB 1.25Yr	02/18/2015	.210	.210	25,000,000.00	25,000,000.00	100.036000	25,009,000.00	9,000.00	.632	.638
3130A0FX3 3130A0JD3	FHLB 1.25Yr FHLB 1YrNc6MoB	02/18/2015 01/21/2015	.210	.215	25,000,000.00 25,000,000.00	24,998,500.00 25,000,000.00	100.036000	25,009,000.00	10,500.00	.632 .557	.638
3130A0JD3 3130A0JV3	FHLB 1YrNc6M6B FHLB 1Yr	01/21/2015 01/06/2015	.240 .190	.240 .190	25,000,000.00	25,000,000.00	100.000000 100.035000	25,000,000.00 25,008,750.00	0.00 8,750.00	.557	.562 .521
3130A0UA6	FHLB 1YrNc6MoE	02/26/2015	.210	.210	25,000,000.00	25,000,000.00	100.033000	25,002,500.00	2,500.00	.654	.660
3130A15J3	FHLB 3YrNc6MoB	03/24/2017	.900	.900	5,000,000.00	5,000,000.00	100.162000	5,008,100.00	8,100.00	2.688	2.734
3130A1AQ1	FHLB 3.5YrNc6MoE	09/26/2017	1.050	1.050	5,000,000.00	5,000,000.00	100.040000	5,002,000.00	2,000.00	3.168	3.244
3130A17J1	FHLB 3.25YrNc3MoB	06/27/2017	1.050	1.058	10,000,000.00	9,997,500.00	100.080000	10,008,000.00	10,500.00	2.937	2.995
3130A1C89 3130A1B98	FHLB 3.25YrNc6MoB FHLB 5YrNc3MoB	06/26/2017 03/27/2019	1.000 1.000	1.000 1.000	10,000,000.00 10,000,000.00	10,000,000.00 10,000,000.00	100.163000 100.038000	10,016,300.00 10,003,800.00	16,300.00 3,800.00	2.937 4.625	2.992 4.742
3130A16Q6	FHLB 5YrNc3MoB	03/27/2019	1.500	1.500	5,000,000.00	5,000,000.00	99.903000	4,995,150.00	-4,850.00	4.543	4.742
3130A1EQ7	FHLB 5YrNc3MoB	04/15/2019	1.500	1.500	10,000,000.00	10,000,000.00	99.692000	9,969,200.00	-30,800.00	4.593	4.795
3130A1EW4	FHLB 5YrNc3MoB	04/16/2019	1.500	1.500	10,000,000.00	10,000,000.00	100.039000	10,003,900.00	3,900.00	4.596	4.797
3130A1G44	FHLB 5YrNc3MoB	04/17/2019	1.750	1.750	10,000,000.00	10,000,000.00	99.592000	9,959,200.00	-40,800.00	4.567	4.800
3130A1G44 3130A1HP6	FHLB 5YrNc3MoB FHLB 5YrNc3MoB	04/17/2019	1.750 1.800	1.750 1.800	10,000,000.00 10,000,000.00	10,000,000.00 10,000,000.00	99.592000 99.917000	9,959,200.00 9,991,700.00	-40,800.00 -8,300.00	4.567 4.577	4.800 4.816
3130A1HP6 3130A1HR2	FHLB 5YrNc3MoB FHLB 1YrNc6MoE	04/23/2019 04/24/2015	.200	.200	25,000,000.00	25,000,000.00	99.917000	24,996,250.00	-8,300.00 -3,750.00	.815	4.816 .816
3130A1G44	FHLB 5YrNc3MoB	04/17/2019	1.750	1.750	8,435,000.00	8,435,000.00	99.592000	8,400,585.20	-34,414.80	4.567	4.800
3130A1G44	FHLB 5YrNc3MoB	04/17/2019	1.750	1.750	5,000,000.00	5,000,000.00	99.592000	4,979,600.00	-20,400.00	4.567	4.800
3130A1M96	FHLB 6Mo	10/21/2014	.080	.091	10,000,000.00	9,999,430.00	99.996000	9,999,600.00	170.00	.309	.310
3130A1EQ7	FHLB 5YrNc3MoB	04/15/2019	1.500	1.500	3,000,000.00	3,000,000.00	99.692000	2,990,760.00	-9,240.00	4.593	4.795
3130A1QH4 3130A1PW2	FHLB 5YrNc6MoB FHLB 9Mo	05/13/2019 01/22/2015	1.700 .090	1.700 .113	10,000,000.00 25,000,000.00	10,000,000.00 24,995,784.75	99.862000 99.982000	9,986,200.00 24,995,500.00	-13,800.00 -284.75	4.645 .563	4.871 .564
3130A11 W2	FHLB 5YrNc3MoB	04/29/2019	1.500	1.500	3,000,000.00	3,000,000.00	100.097000	3,002,910.00	2,910.00	4.632	4.833
3130A1Q50	FHLB 5YrNc3MoB	05/06/2019	1.650	1.650	10,000,000.00	10,000,000.00	99.527000	9,952,700.00	-47,300.00	4.632	4.852
3130A1HP6	FHLB 5YrNc3MoB	04/23/2019	1.800	1.800	4,250,000.00	4,250,000.00	99.917000	4,246,472.50	-3,527.50	4.577	4.816
3130A1TJ7	FHLB 5YrNc3MoB	05/21/2019	1.750	1.750	6,650,000.00	6,650,000.00	99.998000	6,649,867.00	-133.00	4.660	4.893
3130A1VH8 3130A1T32	FHLB 5YrNc3MoB FHLB 5YrNc3MoB	05/28/2019 05/21/2019	1.750	1.750	10,000,000.00 5,000,000.00	10,000,000.00 5,000,000.00	100.059000 99.963000	10,005,900.00 4,998,150.00	5,900.00 -1,850.00	4.679	4.912 4.893
5150A1152	TILD STINCSMOD	05/21/2019	1.750	1.750	3,000,000.00	5,000,000.00	77.703000	4,770,130.00	-1,000.00	4.660	4.093

		Maturity		Yield To	Par	Book	Market	Market	Unrealized	Modified	Years To
CUSIP	Description	Date	Coupon	Maturity	Value	Value	Price	Value	Gain/Loss	Duration	Maturity
3130A1TJ7	FHLB 5YrNc3MoB	05/21/2019	1.750	1.750	9,500,000.00	9,500,000.00	99.998000	9,499,810.00	-190.00	4.660	4.893
3130A1UM8	FHLB 5YrNc3MoB	05/22/2019	1.800	1.800	10,000,000.00	10,000,000.00	100.048000	10,004,800.00	4,800.00	4.657	4.896
3130A1VN5	FHLB 3.5YrNc6MoB	11/28/2017	1.250	1.250	6,550,000.00	6,550,000.00	99.739000	6,532,904.50	-17,095.50	3.326	3.416
3130A1PZ5	FHLB 5YrNc3MoB	05/06/2019	1.650	1.650	10,000,000.00	10,000,000.00	99.891000	9,989,100.00	-10,900.00	4.632	4.852
313378A43	FHLB 3.75Yr	03/09/2018	1.375	1.330	7,000,000.00	7,011,690.00	100.321000	7,022,470.00	10,780.00	3.574	3.693
3130A1WH7		05/22/2017	1.100	1.100	10,000,000.00	10,000,000.00	100.130000	10,013,000.00	13,000.00	2.838	2.896
3130A1YW2		05/28/2019	1.650	1.650	10,000,000.00	10,000,000.00	99.196000	9,919,600.00	-80,400.00	4.692	4.912
3130A1ZE1	FHLB 5YrNc3MoB	06/12/2019	1.000	1.000	10,000,000.00	10,000,000.00	99.956000	9,995,600.00	-4,400.00	4.815	4.953
3130A1YW2		05/28/2019	1.650	1.650	2,200,000.00	2,200,000.00	99.196000	2,182,312.00	-17,688.00	4.692	4.912
3130A22D7 3130A23Z7	FHLB 5YrNc3MoB	06/11/2019	1.600	1.600	15,000,000.00	15,000,000.00	99.667000	14,950,050.00	-49,950.00	4.735	4.951
3130A23Z/ 3130A23Y0	FHLB 5YrNc3MoB FHLB 5YrNc3MoB	06/18/2019 06/17/2019	1.500 1.550	1.500 1.550	10,000,000.00 20,000,000.00	10,000,000.00 20,000,000.00	99.545000 99.703000	9,954,500.00 19,940,600.00	-45,500.00 -59,400.00	4.767 4.757	4.970 4.967
3130A23T0	FHLB 511Nc3MoB	06/18/2019	1.500	1.500	15,000,000.00	15,000,000.00	99.545000	14,931,750.00	-68,250.00	4.757	4.970
3130A23Z7	FHLB 5YrNc3MoB	06/26/2019	1.500	1.500	8,000,000.00	8,000,000.00	100.054000	8,004,320.00	4,320.00	4.789	4.992
3130A2B62	FHLB 5YrNc3MoB	06/26/2019	1.500	1.500	15,000,000.00	15,000,000.00	100.089000	15,013,350.00	13,350.00	4.789	4.992
3130A2BX3	FHLB 5YrNc3MoB	06/26/2019	1.625	1.625	6,000,000.00	6,000,000.00	100.035000	6,002,100.00	2,100.00	4.773	4.992
3130A2BX3	FHLB 5YrNc3MoB	06/26/2019	1.625	1.625	5,000,000.00	5,000,000.00	100.035000	5,001,750.00	1,750.00	4.773	4.992
3130A2E77	FHLB 5YrNc3MoB	06/26/2019	1.170	1.170	10,000,000.00	10,000,000.00	100.222000	10,022,200.00	22,200.00	4.832	4.992
3130A2G75	FHLB 1YrNc9MoB	07/17/2015	.200	.200	25,000,000.00	25,000,000.00	99.961000	24,990,250.00	-9,750.00	1.045	1.047
			.834	.836	903,970,714.00	903,952,715.63	99.841793	902,540,571.84	-1,412,143.79	2.674	2.761
FFCB BOND											
31331KHV5		04/20/2016	.223	.250	10,000,000.00	9,995,000.00	100.154000	10,015,400.00	20,400.00	1.800	1.808
3133EAHP6	FFCB 3Yr	03/16/2015	.520	.598	5,000,000.00	4,988,430.00	100.242000	5,012,100.00	23,670.00	.708	.710
3133EANJ3	FFCB 3Yr	05/01/2015	.500	.520	5,000,000.00	4,997,000.00	100.251000	5,012,550.00	15,550.00	.833	.836
3133ECBA1	FFCB 2.5Yr	07/24/2015	.194	.218	15,000,000.00	14,996,061.75	100.085000	15,012,750.00	16,688.25	1.065	1.066
3133ECCE2 3133ECCE2	FFCB 2Yr FFCB 2Yr	01/07/2015 01/07/2015	.250 .250	.306 .281	10,000,000.00 15,000,000.00	9,988,850.00 14,991,750.00	100.035000 100.035000	10,003,500.00 15,005,250.00	14,650.00 13,500.00	.518 .518	.523 .523
3133ECCE2 3133ECKZ6	FFCB 2Yr FFCB 3YrNc1YrC	01/07/2015 04/11/2016	.430	.469	5,000,000.00	4,991,750.00 4,994,250.00	99.896000	4,994,800.00	13,500.00 550.00	.518 1.770	1.784
	FFCB 1.25 Yr	08/08/2014	.170	.170	10,000,000.00	10,000,000.00	100.009000	10,000,900.00	900.00	.107	.107
	FFCB 1.25 11 FFCB 1.25Yr	08/08/2014	.170	.170	15,000,000.00	14,995,907.55	100.009000	15,001,350.00	5,442.45	.107	.107
3133ECVH4	FFCB 1Yr	08/25/2014	.180	.180	25,000,000.00	25,000,000.00	100.016000	25,004,000.00	4,000.00	.153	.153
3133EAT81	FFCB 2Yr	09/11/2014	.250	.162	3,800,000.00	3,803,114.97	100.030000	3,801,140.00	-1,974.97	.200	.200
3133ED7H9	FFCB 1.25Yr	02/13/2015	.190	.205	25,000,000.00	24,995,300.00	100.036000	25,009,000.00	13,700.00	.618	.625
3133ED7H9	FFCB 1.25Yr	02/13/2015	.190	.203	25,000,000.00	24,996,000.00	100.036000	25,009,000.00	13,000.00	.618	.625
3133EDAL6	FFCB 1.75Yr	08/25/2015	.280	.280	15,000,000.00	15,000,000.00	100.063000	15,009,450.00	9,450.00	1.150	1.153
3133ED7H9	FFCB 1.25Yr	02/13/2015	.190	.203	25,000,000.00	24,996,075.00	100.036000	25,009,000.00	12,925.00	.618	.625
3133EDBK7	FFCB 3YrNC1YrA	12/09/2016	.680	.731	5,000,000.00	4,992,500.00	99.776000	4,988,800.00	-3,700.00	2.416	2.447
3133EDDR0	FFCB 1Yr	01/16/2015	.160	.160	25,000,000.00	25,000,000.00	100.016000	25,004,000.00	4,000.00	.544	.548
3133EDDR0	FFCB 1Yr	01/16/2015	.160	.160	15,000,000.00	15,000,000.00	100.016000	15,002,400.00	2,400.00	.544	.548
3133EDEK4	FFCB 1Yr	09/10/2015	.250	.270	10,000,000.00	9,996,800.00	99.978000	9,997,800.00	1,000.00	1.192	1.197
3133EDG63	FFCB 2Yr	03/03/2016	.375	.370	10,000,000.00	10,001,000.00	99.899000	9,989,900.00	-11,100.00	1.666	1.677
3133EDGB2	FFCB 1.25Yr	06/04/2015	.190	.193	15,000,000.00	14,999,475.00	99.950000	14,992,500.00	-6,975.00	.926	.929
3133EANJ3	FFCB 1.25Yr	05/01/2015	.500	.178	15,000,000.00	15,055,545.00	100.251000	15,037,650.00	-17,895.00	.834	.836
3133EDGB2	FFCB 1.25Yr	06/04/2015	.190	.188	20,000,000.00	20,000,600.00	99.950000	19,990,000.00	-10,600.00	.926	.929
3133EDGB2	FFCB 1.25Yr	06/04/2015	.190	.190	15,000,000.00	15,000,000.00	99.950000	14,992,500.00	-7,500.00	.926	.929
3133EDES7	FFCB 1Yr	06/10/2015	.230	.225	15,000,000.00	15,000,900.00	100.088000	15,013,200.00	12,300.00	.943	.945
3133EDGB2	FFCB 1.25Yr	06/04/2015	.190	.162	15,000,000.00	15,004,770.00	99.950000	14,992,500.00	-12,270.00	.927	.929
3133EDKV3	FFCB 1Yr	05/01/2015 05/14/2015	.130 .190	.134 .190	15,000,000.00	14,999,367.90	99.947000 99.978000	14,992,050.00	-7,317.90	.835 .871	.836
3133EDFD9	FFCB 1.25Yr	05/14/2015	.226	.223	33,150,000.00 <b>416,950,000.00</b>	33,150,000.00 416,938,697.17	100.020673	33,142,707.00 417,036,197.00	-7,293.00 <b>97,499.83</b>	.779	.871 .783
FMAC DISC	NOTES		.220	.223	410,550,000.00	110,550,057.17	100.020075	417,000,197.00	37,433.03	.,,,	.700
31315LR75	FAMCA DISC NOTE	12/03/2014	.080	.080	10,000,000.00	9,995,978.00	99.970000	9,997,000.00	1,022.00	.427	.427
			.080	.080	10,000,000.00	9,995,978.00	99.970000	9,997,000.00	1,022.00	.427	.427
FARMER MA											
-	FAMCA 3Yr	07/02/2015	.550	.587	10,000,000.00	9,989,000.00	100.303000	10,030,300.00	41,300.00	.999	1.005
31315PWS4	FAMCA 2Yr	01/23/2015	.320	.320	5,000,000.00	5,000,000.00	100.105000	5,005,250.00	5,250.00	.562	.567
31315PYY9	FAMCA 3Yr	01/28/2016	.425	.425	5,000,000.00	5,000,000.00	100.136000	5,006,800.00	6,800.00	1.568	1.581
31315PRT8	FAMCA 15M-	04/03/2018	.875	.875	10,000,000.00	10,000,000.00	100.109000	10,010,900.00	10,900.00	3.690	3.762
31315PA74 31315PX20	FAMCA 15Mo FAMCA 1Yr	08/11/2014 11/03/2014	.200 .230	.213 .230	25,000,000.00 30,000,000.00	24,995,975.00 30,000,000.00	100.005000 100.040000	25,001,250.00 30,012,000.00	5,275.00 12,000.00	.115 .345	.115 .345
31315P6N4	FAMCA 1Yr	10/10/2014	.200	.200	25,000,000.00	25,000,000.00	100.025000	25,006,250.00	6,250.00	.279	.279
31315F6N4 31315PJ59	FAMCA 2Yr	01/06/2015	.185	.190	50,000,000.00	49,997,294.50	100.029000	50,014,500.00	17,205.50	.516	.521
31315PW54	FAMCA 1Yr	01/15/2015	.190	.195	25,000,000.00	24,998,750.00	100.032000	25,008,000.00	9,250.00	.541	.545
31315P2B4	FAMCA 1Yr	02/03/2015	.185	.190	25,000,000.00	24,998,750.00	100.031000	25,007,750.00	9,000.00	.591	.597
31315PU49	FAMCA 1.25Yr	06/29/2015	.170	.170	25,000,000.00	25,000,000.00	100.003000	25,000,750.00	750.00	.996	.997
31315P3J6	FAMCA 1Yr	06/30/2015	.178	.178	25,000,000.00	25,000,000.00	100.013000	25,003,250.00	3,250.00	.999	1.000
31315P4J5	FAMCA 5YrNc6MoB	06/06/2019	1.650	1.650	10,000,000.00	10,000,000.00	100.191000	10,019,100.00	19,100.00	4.714	4.937
31315P4C0	FAMCA 5YrNc6MoB	06/06/2019	1.600	1.600	10,000,000.00	10,000,000.00	100.220000	10,022,000.00	22,000.00	4.721	4.937
MINTER	De		.338	.343	280,000,000.00	279,979,769.50	100.052893	280,148,100.00	168,330.50	.987	1.007
MUNI BONI		0E /4E /004 /	F40	F10	10.070.000.00	10.070.000.00	100 000000	10.070.000.00	0.00	4.000	4 000
546415L73	LOUISIANA STATE OHIO STATE	05/15/2016	.540 .280	.540	12,070,000.00	12,070,000.00	100.000000	12,070,000.00	0.00	1.862	1.877
6775212D7			.280	.280	9,355,000.00	9,355,000.00	100.000000	9,355,000.00	0.00	.339	.340 .293
76914A A E2		11/01/2014		270	1 635 000 00	1 635 000 00	100 000000	1 635 000 00	0.00	າດາ	
76914AAE2 93974DDY1	COUNTY OF RIVERSIDE	10/15/2014	.370	.370	1,635,000.00 11.590.000.00	1,635,000.00 11.590.000.00	100.000000	1,635,000.00 11,590,000.00	0.00	.292	
93974DDY1	COUNTY OF RIVERSIDE WASHINGTON STATE	10/15/2014 02/01/2015	.370 .200	.200	11,590,000.00	11,590,000.00	100.000000	11,590,000.00	0.00	.585	.592
	COUNTY OF RIVERSIDE WASHINGTON STATE LOUISIANA STATE	10/15/2014	.370								
93974DDY1 546415S27	COUNTY OF RIVERSIDE WASHINGTON STATE	10/15/2014 02/01/2015 02/01/2015	.370 .200 .220	.200 .251	11,590,000.00 24,755,000.00	11,590,000.00 24,747,821.05	100.000000 99.971000	11,590,000.00 24,747,821.05	0.00 0.00	.585 .585	.592 .592
93974DDY1 546415S27	COUNTY OF RIVERSIDE WASHINGTON STATE LOUISIANA STATE MAINE STATE	10/15/2014 02/01/2015 02/01/2015	.370 .200 .220 .200	.200 .251 .220	11,590,000.00 24,755,000.00 11,295,000.00	11,590,000.00 24,747,821.05 11,292,853.95	100.000000 99.971000 99.981000	11,590,000.00 24,747,821.05 11,292,853.95	0.00 0.00 0.00	.585 .585 .918	.592 .592 .921
93974DDY1 546415S27 56052AXR2	COUNTY OF RIVERSIDE WASHINGTON STATE LOUISIANA STATE MAINE STATE	10/15/2014 02/01/2015 02/01/2015	.370 .200 .220 .200	.200 .251 .220	11,590,000.00 24,755,000.00 11,295,000.00	11,590,000.00 24,747,821.05 11,292,853.95	100.000000 99.971000 99.981000	11,590,000.00 24,747,821.05 11,292,853.95	0.00 0.00 0.00	.585 .585 .918	.592 .592 .921
93974DDY1 546415S27 56052AXR2 COMM PAPI 36959JG31 64105HG71	COUNTY OF RIVERSIDE WASHINGTON STATE LOUISIANA STATE MAINE STATE  FER GE CAPITAL CORP NESTLE	10/15/2014 02/01/2015 02/01/2015 06/01/2015 06/01/2015 07/03/2014 07/07/2014	.370 .200 .220 .200 .280 .140	.200 .251 .220 .294 .140 .100	11,590,000.00 24,755,000.00 11,295,000.00 <b>70,700,000.00</b> 10,000,000.00 35,000,000.00	11,590,000.00 24,747,821.05 11,292,853.95 70,690,675.00 9,995,333.30 34,988,138.89	100.00000 99.971000 99.981000 <b>99.986810</b> 99.999278 99.997833	11,590,000.00 24,747,821.05 11,292,853.95 <b>70,690,675.00</b> 9,999,927.78 34,999,241.67	0.00 0.00 0.00 0.00 4,594.48 11,102.78	.585 .585 .918 .817 .008 .019	.592 .592 .921 <b>.824</b> .008 .019
93974DDY1 546415S27 56052AXR2 COMM PAPI 36959JG31 64105HG71 89233HG99	COUNTY OF RIVERSIDE WASHINGTON STATE LOUISIANA STATE MAINE STATE  FER GE CAPITAL CORP NESTLE TOYOTA MOTOR CORP	10/15/2014 02/01/2015 02/01/2015 02/01/2015 06/01/2015 07/03/2014 07/07/2014 07/09/2014	.370 .200 .220 .200 .280 .140 .100 .150	.200 .251 .220 .294 .140 .100 .150	11,590,000.00 24,755,000.00 11,295,000.00 70,700,000.00 10,000,000.00 35,000,000.00 10,000,000.00	11,590,000.00 24,747,821.05 11,292,853.95 70,690,675.00 9,995,333.30 34,988,138.89 9,995,000.00	100.00000 99.971000 99.981000 <b>99.986810</b> 99.999278 99.997833 99.997111	11,590,000.00 24,747,821.05 11,292,853.95 70,690,675.00 9,999,927.78 34,999,241.67 9,999,711.11	0.00 0.00 0.00 0.00 4,594.48 11,102.78 4,711.11	.585 .585 .918 .817 .008 .019	.592 .592 .921 <b>.824</b> .008 .019
93974DDY1 546415S27 56052AXR2 COMM PAPI 36959JG31 64105HG71 89233HG99 19121BGM5	COUNTY OF RIVERSIDE WASHINGTON STATE LOUISIANA STATE MAINE STATE  ER  GE CAPITAL CORP NESTLE TOYOTA MOTOR CORP COCA-COLA CO	10/15/2014 02/01/2015 02/01/2015 06/01/2015 06/01/2015 07/03/2014 07/07/2014 07/09/2014 07/21/2014	.370 .200 .220 .200 .280 .140 .100 .150 .130	.200 .251 .220 .294 .140 .100 .150 .130	11,590,000.00 24,755,000.00 11,295,000.00 <b>70,700,000.00</b> 10,000,000.00 35,000,000.00 30,000,000.00	11,590,000.00 24,747,821.05 11,292,853.95 <b>70,690,675.00</b> 9,995,333.30 34,988,138.89 9,995,000.00 29,987,216.67	100.000000 99.971000 99.981000 <b>99.986810</b> 99.999278 99.997833 99.997111 99.992778	11,590,000.00 24,747,821.05 11,292,853.95 <b>70,690,675.00</b> 9,999,927.78 34,999,241.67 9,999,711.11 29,997,833.33	0.00 0.00 0.00 0.00 4,594.48 11,102.78 4,711.11 10,616.66	.585 .585 .918 .817 .008 .019 .025 .057	.592 .592 .921 .824 .008 .019 .025 .058
93974DDY1 546415S27 56052AXR2 COMM PAPI 36959JG31 64105HG71 89233HG99 19121BGM5 89233HGW8	COUNTY OF RIVERSIDE WASHINGTON STATE LOUISIANA STATE MAINE STATE  GE CAPITAL CORP NESTLE TOYOTA MOTOR CORP COCA-COLA CO TOYOTA MOTOR CORP	10/15/2014 02/01/2015 02/01/2015 06/01/2015 07/03/2014 07/07/2014 07/09/2014 07/21/2014 07/30/2014	.370 .200 .220 .200 .280 .140 .100 .150 .130	.200 .251 .220 .294 .140 .100 .150 .130	11,590,000.00 24,755,000.00 11,295,000.00 <b>70,700,000.00</b> 10,000,000.00 35,000,000.00 10,000,000.00 30,000,000.00 15,000,000.00	11,590,000.00 24,747,821.05 11,292,853.95 <b>70,690,675.00</b> 9,995,333.30 34,988,138.89 9,995,000.00 29,987,216.67 14,992,500.00	100.000000 99.971000 99.981000 <b>99.986810</b> 99.999278 99.997833 99.997111 99.992778 99.989528	11,590,000.00 24,747,821.05 11,292,853.95 <b>70,690,675.00</b> 9,999,927.78 34,999,241.67 9,999,711.11 29,997,833.33 14,998,429.17	0.00 0.00 0.00 0.00 4,594.48 11,102.78 4,711.11 10,616.66 5,929.17	.585 .585 .918 .817 .008 .019 .025 .057 .082	.592 .592 .921 .824 .008 .019 .025 .058
93974DDY1 546415S27 56052AXR2 COMM PAPI 36959JG31 64105HG71 89233HG99 19121BGM5 89233HGW8 36959JGW7	COUNTY OF RIVERSIDE WASHINGTON STATE LOUISIANA STATE MAINE STATE  FER  GE CAPITAL CORP  NESTLE  TOYOTA MOTOR CORP  COCA-COLA CO  TOYOTA MOTOR CORP  GE CAPITAL CORP	10/15/2014 02/01/2015 02/01/2015 06/01/2015 06/01/2015 07/03/2014 07/07/2014 07/09/2014 07/21/2014 07/30/2014 07/30/2014	.370 .200 .220 .200 .280 .140 .100 .150 .130	.200 .251 .220 .294 .140 .100 .150 .130 .150	11,590,000.00 24,755,000.00 11,295,000.00 70,700,000.00 10,000,000.00 35,000,000.00 10,000,000.00 30,000,000.00 20,000,000.00	11,590,000.00 24,747,821.05 11,292,853.95 <b>70,690,675.00</b> 9,995,333.30 34,988,138.89 9,995,000.00 29,987,216.67 14,992,500.00 19,992,000.00	100.000000 99.971000 99.981000 <b>99.986810</b> 99.999278 99.997781 99.9997711 99.9992778 99.989528 99.989528	11,590,000.00 24,747,821.05 11,292,853.95 70,690,675.00 9,999,927.78 34,999,241.67 9,999,711.11 29,997,833.33 14,998,429.17 19,997,905.56	0.00 0.00 0.00 0.00 4,594.48 11,102.78 4,711.11 10,616.66 5,929.17 5,905.56	.585 .585 .918 .817 .008 .019 .025 .057 .082	.592 .592 .921 .824 .008 .019 .025 .058 .082
93974DDY1 546415S27 56052AXR2 COMM PAPI 36959JG31 64105HG71 89233HG99 19121BGM5 89233HGW8 36959JGW7 19121BGX1	COUNTY OF RIVERSIDE WASHINGTON STATE LOUISIANA STATE MAINE STATE  FER GE CAPITAL CORP NESTLE TOYOTA MOTOR CORP COCA-COLA CO TOYOTA MOTOR CORP GE CAPITAL CORP COCA-COLA CO	10/15/2014 02/01/2015 02/01/2015 06/01/2015 06/01/2015 07/03/2014 07/07/2014 07/09/2014 07/30/2014 07/30/2014 07/31/2014	.370 .200 .220 .200 .280 .140 .150 .150 .130 .150 .120	.200 .251 .220 .294 .140 .100 .150 .130 .150 .120	11,590,000.00 24,755,000.00 11,295,000.00 70,700,000.00 10,000,000.00 35,000,000.00 10,000,000.00 20,000,000.00 20,000,000.00 25,000,000.00	11,590,000.00 24,747,821.05 11,292,853.95 <b>70,690,675.00</b> 9,995,333.30 34,988,138.89 9,995,000.00 29,987,216.67 14,992,500.00 19,992,000.00 24,989,166.67	100.000000 99.971000 99.981000 99.986810 99.999278 99.997833 99.997111 99.992778 99.989528 99.989528	11,590,000.00 24,747,821.05 11,292,853.95 <b>70,690,675.00</b> 9,999,927.78 34,999,241.67 9,999,711.11 29,997,833.33 14,998,429.17 19,997,905.56 24,997,291.67	0.00 0.00 0.00 0.00 4,594.48 11,102.78 4,711.11 10,616.66 5,929.17 5,905.56 8,125.00	.585 .585 .918 .817 .008 .019 .025 .057 .082 .082	.592 .592 .921 .824 .008 .019 .025 .058 .082 .082
93974DDY1 546415527 56052AXR2 COMM PAPI 36959JG31 64105HG71 89233HG99 19121BGM5 89233HGW8 36959JGW7 19121BGK1 64105HH47	COUNTY OF RIVERSIDE WASHINGTON STATE LOUISIANA STATE MAINE STATE  ER  GE CAPITAL CORP NESTLE  TOYOTA MOTOR CORP COCA-COLA CO  TOYOTA MOTOR CORP GE CAPITAL CORP COCA-COLA CO  NESTLE	10/15/2014 02/01/2015 02/01/2015 06/01/2015 06/01/2015 07/03/2014 07/07/2014 07/09/2014 07/30/2014 07/30/2014 07/31/2014 08/04/2014	.370 .200 .220 .280 .140 .150 .130 .150 .120	.200 .251 .220 .294 .140 .100 .150 .130 .150 .120	11,590,000.00 24,755,000.00 11,295,000.00 70,700,000.00 10,000,000.00 35,000,000.00 30,000,000.00 15,000,000.00 20,000,000.00 25,000,000.00 10,000,000.00	11,590,000.00 24,747,821.05 11,292,853.95 70,690,675.00 9,995,333.30 34,988,138.89 9,995,000.00 29,987,216.67 14,992,500.00 19,992,000.00 24,989,166.67 9,995,933.33	100.000000 99.971000 99.981000 99.986810 99.999278 99.997833 99.997111 99.992778 99.989528 99.989528 99.989167 99.987722	11,590,000.00 24,747,821.05 11,292,853.95 70,690,675.00 9,999,927.78 34,999,241.67 9,999,711.11 29,997,833.33 14,998,429.17 19,997,905.56 24,997,291.67 9,998,772.22	0.00 0.00 0.00 0.00 4,594.48 11,102.78 4,711.11 10,616.66 5,929.17 5,905.56 8,125.00 2,838.89	.585 .585 .918 .817 .008 .019 .025 .057 .082 .082 .082	.592 .592 .921 .824 .008 .019 .025 .058 .082 .082 .085 .096
93974DDY1 546415527 56052AXR2 COMM PAPI 36959JG31 64105HG71 89233HG99 19121BGM5 89233HGW8 36959JGW7 19121BGX1 64105HH47 89233HH56	COUNTY OF RIVERSIDE WASHINGTON STATE LOUISIANA STATE MAINE STATE  ER  GE CAPITAL CORP NESTLE TOYOTA MOTOR CORP COCA-COLA CO TOYOTA MOTOR CORP GE CAPITAL CORP COCA-COLA CO NESTLE TOYOTA MOTOR CORP	10/15/2014 02/01/2015 02/01/2015 06/01/2015 06/01/2015 07/03/2014 07/07/2014 07/21/2014 07/30/2014 07/30/2014 07/31/2014 08/04/2014 08/05/2014	.370 .200 .220 .280 .280 .140 .150 .150 .150 .120 .130	.200 .251 .220 .294 .140 .100 .150 .130 .150 .120 .130 .120	11,590,000.00 24,755,000.00 11,295,000.00 70,700,000.00 10,000,000.00 35,000,000.00 10,000,000.00 20,000,000.00 25,000,000.00 10,000,000.00 10,000,000.00 10,000,000.00	11,590,000.00 24,747,821.05 11,292,853.95 <b>70,690,675.00</b> 9,995,333.30 34,988,138.89 9,995,000.00 29,987,216.67 14,992,500.00 19,992,000.00 24,989,166.67 9,995,933.33 9,995,041.67	100.000000 99.971000 99.981000 99.986810 99.999278 99.997833 99.9977111 99.992778 99.989528 99.989528 99.989528 99.989528	11,590,000.00 24,747,821.05 11,292,853.95 70,690,675.00 9,999,27.78 34,999,241.67 9,997,711.11 29,997,833.33 14,998,429.17 19,997,905.56 24,997,291.67 9,998,772.22 9,998,772.22	0.00 0.00 0.00 4,594.48 11,102.78 4,711.11 10,616.66 5,929.17 5,905.56 8,125.00 2,838.89 3,694.44	.585 .585 .918 .817 .008 .019 .025 .057 .082 .082 .085 .096	.592 .592 .921 .824 .008 .019 .025 .058 .082 .082 .085 .085
93974DDY1 546415527 56052AXR2 COMM PAPI 36959JG31 64105HG71 89233HG99 19121BGM5 89233HGW8 36959JGW7 19121BGX1 64105HH47 89233HH56 19121BGA1	COUNTY OF RIVERSIDE WASHINGTON STATE LOUISIANA STATE MAINE STATE  FER  GE CAPITAL CORP NESTLE  TOYOTA MOTOR CORP COCA-COLA CO  NESTLE  TOYOTA MOTOR CORP GE CAPITAL CORP COCA-COLA CO  NESTLE  TOYOTA MOTOR CORP COCA-COLA CO	10/15/2014 02/01/2015 02/01/2015 06/01/2015 06/01/2015 07/03/2014 07/07/2014 07/09/2014 07/30/2014 07/30/2014 07/30/2014 08/05/2014 08/05/2014 07/10/2014	.370 .200 .220 .200 .280 .140 .150 .150 .130 .150 .120 .130	.200 .251 .220 .294 .140 .100 .150 .130 .150 .120 .130 .120 .150 .090	11,590,000.00 24,755,000.00 11,295,000.00 70,700,000.00  10,000,000.00 35,000,000.00 10,000,000.00 20,000,000.00 25,000,000.00 10,000,000.00 10,000,000.00 10,000,000.00 11,000,000.00 15,000,000.00	11,590,000.00 24,747,821.05 11,292,853.95 70,690,675.00 9,995,333.30 34,988,138.89 9,995,000.00 29,987,216.67 14,992,500.00 19,992,000.00 24,989,166.67 9,995,933.33 9,995,041.67 14,996,512.50	100.000000 99.971000 99.981000 99.986810 99.999278 99.997833 99.997111 99.992778 99.989528 99.989528 99.989167 99.987361 99.996750	11,590,000.00 24,747,821.05 11,292,853.95 70,690,675.00 9,999,927.78 34,999,241.67 9,999,711.11 29,997,833.33 14,998,429.17 19,997,905.56 24,997,291.67 9,998,772.22 9,998,736.11 14,999,512.50	0.00 0.00 0.00 4,594.48 11,102.78 4,711.11 10,616.66 5,929.17 5,905.56 8,125.00 2,838.89 3,694.44 3,000.00	.585 .585 .918 .817 .008 .019 .025 .057 .082 .082 .085 .096	.592 .592 .921 .824 .008 .019 .025 .058 .082 .082 .085 .096 .099
93974DDY1 546415527 56052AXR2 COMM PAPI 36959JG31 64105HG71 89233HG99 19121BGM5 89233HGW8 36959JGW7 19121BGX1 64105HH47 89233HH56	COUNTY OF RIVERSIDE WASHINGTON STATE LOUISIANA STATE MAINE STATE  ER  GE CAPITAL CORP NESTLE TOYOTA MOTOR CORP COCA-COLA CO TOYOTA MOTOR CORP GE CAPITAL CORP COCA-COLA CO NESTLE TOYOTA MOTOR CORP	10/15/2014 02/01/2015 02/01/2015 06/01/2015 06/01/2015 07/03/2014 07/07/2014 07/21/2014 07/30/2014 07/30/2014 07/31/2014 08/04/2014 08/05/2014	.370 .200 .220 .280 .280 .140 .150 .150 .150 .120 .130	.200 .251 .220 .294 .140 .100 .150 .130 .150 .120 .130 .120	11,590,000.00 24,755,000.00 11,295,000.00 70,700,000.00 10,000,000.00 35,000,000.00 10,000,000.00 20,000,000.00 25,000,000.00 10,000,000.00 10,000,000.00 10,000,000.00	11,590,000.00 24,747,821.05 11,292,853.95 <b>70,690,675.00</b> 9,995,333.30 34,988,138.89 9,995,000.00 29,987,216.67 14,992,500.00 19,992,000.00 24,989,166.67 9,995,933.33 9,995,041.67	100.000000 99.971000 99.981000 99.986810 99.999278 99.997833 99.9977111 99.992778 99.989528 99.989528 99.989528 99.989528	11,590,000.00 24,747,821.05 11,292,853.95 70,690,675.00 9,999,27.78 34,999,241.67 9,997,711.11 29,997,833.33 14,998,429.17 19,997,905.56 24,997,291.67 9,998,772.22 9,998,772.22	0.00 0.00 0.00 4,594.48 11,102.78 4,711.11 10,616.66 5,929.17 5,905.56 8,125.00 2,838.89 3,694.44	.585 .585 .918 .817 .008 .019 .025 .057 .082 .082 .085 .096	.592 .592 .921 .824 .008 .019 .025 .058 .082 .082 .085 .096

CUSIP	Description	Maturity Date	Coupon	Yield To	Par Value	Book Value	Market Price	Market Value	Unrealized Gain/Loss	Modified	Years To
	GE CAPITAL CORP		-	Maturity			99.985194	9,998,519,44	•	Duration	Maturity
36959JHB2 74271UG95	PROCTER & GAMBLE	08/11/2014 07/09/2014	.120	.120	10,000,000.00 5,000,000,00	9,995,933.33 4,999.011.11	99.985194	4,999,855.56	2,586.11 844.45	.115 .025	.115 .025
64105HHB1	NESTLE	08/11/2014	.110	.110	15,000,000.00	14,994,408.33	99.985194	14,997,779.17	3,370.84	.115	.115
89233HHD9	TOYOTA MOTOR CORP	08/11/2014	.110	.110	35,000,000.00	14,994,408.33 34,983,666.67	99.985194	14,997,779.17 34,994,565.28	10.898.61	.115	.115
74271UGH7	PROCTER & GAMBLE	07/17/2014	.090	.090	25,000,000.00	24,994,187.50	99.994222	24,998,555.56	4,368.06	.047	.047
64105HHE5	NESTLE	08/14/2014	.100	.100	9,000,000.00	8,997,000.00	99.994222	8,998,570.00	1,570.00	.123	.123
91411UH73	UC REGENTS	08/07/2014	.150	.150	7,700,000.00	7,696,567.08	99.986639	7.698.971.19	2,404.11	.104	.104
19121BH51	COCA-COLA CO	08/05/2014	.110	.110	8,000,000.00	7,997,628.89	99.987361	7,998,988.89	1,360.00	.098	.099
93114FGU2	WAL-MART	07/28/2014	.090	.090	25,000,000.00	24,994,500.00	99.990250	24,997,562.50	3,062.50	.077	.077
93114FGU2 93114FGU2	WAL-MART	07/28/2014	.090	.090	25,000,000.00	24,994,500.00	99.990250	24,997,562.50	3,062.50	.077	.077
74271UH86	PROCTER & GAMBLE	08/08/2014	.080	.080	40,000,000.00	39,991,644.44	99.986278	39,994,511.11	2,866.67	.107	.107
74271UH78	PROCTER & GAMBLE	08/07/2014	.080	.080	25,000,000.00	24,994,944.44	99.986639	24,996,659.72	1,715.28	.107	.107
89233HI88	TOYOTA MOTOR CORP	09/08/2014	.130	.130	30,000,000.00	29,987,108.33	99.967417	29,990,225.00	3.116.67	.191	.192
36959[[B0	GE CAPITAL CORP	09/11/2014	.140	.140	40,000,000.00	39,981,333.33	99.966000	39,986,400.00	5,066,67	.200	.200
16677KGF4	CHEVRON	07/15/2014	.070	.070	75,000,000.00	74,991,104.17	99.994944	74,996,208.33	5,104.16	.041	.041
89233HHC1	TOYOTA MOTOR CORP	08/12/2014	.130	.130	15,000,000.00	14,995,179.17	99.984833	14,997,725.00	2,545.83	.118	.118
89233HJC9	TOYOTA MOTOR CORP	09/12/2014	.150	.150	15,000,000.00	14,992,500.00	99.965528	14.994.829.17	2,329.17	.202	.203
19121BJG5	COCA-COLA CO	09/16/2014	.110	.110	8,164,000.00	8,161,405.66	99,963639	8,161,031.48	-374.18	.213	.214
19121BJA8	COCA-COLA CO	09/10/2014	.100	.100	9,350,000.00	9,347,454.72	99.966472	9,346,865.15	-589.57	.197	.197
36959[K69	GE CAPITAL CORP	10/06/2014	.140	.140	10,000,000.00	9,995,255,56	99.948806	9,994,880.56	-375.00	.268	.268
19121BK65	COCA-COLA CO	10/06/2014	.120	.120	5,279,000.00	5,276,923.59	99.948806	5,276,297.45	-626.14	.268	.268
16677KH63	CHEVRON	08/06/2014	.080	.080	15,000,000.00	14,998,100.00	99.987000	14,998,050.00	-50.00	.101	.101
16677KJ87	CHEVRON	09/08/2014	.090	.090	25,000,000.00	24,994,437.50	99.967417	24,991,854.17	-2,583.33	.191	.192
19121BK65	COCA-COLA CO	10/06/2014	.120	.120	30,000,000.00	29,988,400.00	99.948806	29,984,641.67	-3,758.33	.268	.268
16677KJA2	CHEVRON	09/10/2014	.090	.090	25,000,000.00	24,994,375.00	99.966472	24,991,618.06	-2,756.94	.197	.197
16677KJ95	CHEVRON	09/09/2014	.100	.100	25,000,000.00	24,994,166.67	99.966944	24,991,736.11	-2,430.56	.194	.195
89233HKH6	TOYOTA MOTOR CORP	10/17/2014	.140	.140	10,000,000.00	9,995,333.33	99.943000	9,994,300.00	-1,033.33	.298	.299
			.110	.110	797,493,000.00	797,231,411.85	99.981999	797,349,443.63	118,031.78	.117	.117
NCDS											
89112T3E2	TORONTO DOMINION	07/14/2014	.150	.150	20,000,000.00	20,000,000.00	100.000000	20,000,000.00	0.00	.038	.038
89112UBB6	TORONTO DOMINION	08/29/2014	.130	.130	30,000,000,00	30,000,000.00	100.000000	30,000,000,00	0.00	.164	.164
89112UED9	TORONTO DOMINION	09/17/2014	.140	.140	30,000,000.00	30,000,000.00	100.000000	30,000,000.00	0.00	.216	.216
			.139	.139	80,000,000.00	80,000,000.00	100.000000	80,000,000.00	0.00	.152	.152
	Total Fund	d	.428	.422	4,840,342,714.00	4,839,735,132.12	99.934456	4,837,170,144.50	-2,564,987.62	1.335	1.367
Grand Total			.428	.422	4,840,342,714.00	4,839,735,132.12	99.934456	4,837,170,144.50	-2,564,987.62	1.335	1.367

11



### **Full Compliance**

The Treasurer's Pooled Investment Fund was in **FULL COMPLIANCE** with the Treasurer's Statement of Investment Policy. The County's Investment Policy is more restrictive than the California Government Code. This policy is reviewed annually by the County's Investment Oversight Committee and approved by the County Board of Supervisors.



	GOV	ERNMENT (	CODE
	Maximum	Authorized	S&P/
Investment Category	Maturity	% Limit	Moody's
MUNICIPAL BONDS	5 YEARS	NO LIMIT	NA
(MUNI)			
U.S. TREASURIES	5 YEARS	NO LIMIT	NA
LOCAL AGENCY	5 YEARS	NO LIMIT	NA
OBLIGATIONS (LAO)			
FEDERAL AGENCIES	5 YEARS	NO LIMIT	AAA
COMMERCIAL PAPER (CP)	270 DAYS	40%	A1/P1
CERTIFICATE & TIME	5 YEARS	30%	NA
DEPOSITS (NCD & TCD)			
REPURCHASE	1 YEARS	NO LIMIT	NA
AGREEMENTS (REPO)			
REVERSE REPOS	92 DAYS	20%	NA
MEDIUM TERM NOTES (MTNO)	5 YEARS	30%	A
CALTRUST SHORT TERM FUND	NA	NA	NA
MONEY MARKET MUTUAL FUNDS (MMF)	60 DAYS (1)	20%	AAA/Aaa
LOCAL AGENCY	NA	NA	NA
INVESTMENT FUND (LAIF) CASH/DEPOSIT ACCOUNT	NA	NA	NA

COU	JNTY INVESTMENT	POLICY	
Maximum			
Maturity	<b>Authorized % Limit</b>	S&P/ Moody's	Actual %
3 YEARS	15%	AA-/Aa3/AA-	1.46%
5 YEARS	100%	NA	5.89%
3 YEARS	2.5%	INVESTMENT	0.01%
		GRADE	
5 YEARS	100%	NA	59.24%
270 DAYS	40%	A1/P1/F1	16.47%
1 YEAR	25% Combined	A1/P1/F1	1.65%
45 DAYS	40% max, 25% in term repo over 7 days	A1/P1/F1	3.10%
60 DAYS	10%	NA	0.00%
3 YEARS	20%	AA/Aa2/AA	0.00%
DAILY LIQUIDITY	1.0%	NA	1.12%
DAILY	20%	AAA by 2 Of 3	7.96%
LIQUIDITY		RATINGS AGC.	
DAILY LIQUIDITY	Max \$50 million	NA	0.00%
NA	NA	NA	3.10%

 $<sup>^{\</sup>rm 1}$  Mutual Funds maturity may be interpreted as weighted average maturity not exceeding 60 days.

<sup>&</sup>lt;sup>2</sup> Or must have an investment advisor with not less than 5 years experience and with assets under management of \$500,000,000.



THIS COMPLETES THE REPORT REQUIREMENTS OF CALIFORNIA GOVERNMENT CODE 53646







County of Riverside Treasurer-Tax Collector Capital Markets

4080 Lemon Street, 4th Floor Riverside, CA 92502-2205

www.treasurer-tax.co.riverside.ca.us

(951) 955-3979



3380 14<sup>th</sup> Street • Riverside, CA • 92501

### Board Meeting Agenda August 11, 2014

Topic: Approval of a Memorandum of Understanding Between Riverside Unified

School District and Its Employees Represented by the Riverside City

**Teachers Association** 

Presented by: Sandra L. Meekins, Interim Chief Business Official

Responsible

Cabinet Member: Michael H. Fine, Deputy Superintendent, Business Services and

Governmental Relations

Type of Item: Consent

Short Description: It is recommended that the Board of Education approve a Memorandum of

Understanding for employees represented by the Riverside City Teachers

Association.

### **DESCRIPTION OF AGENDA ITEM:**

The District has reached agreement on a Memorandum of Understanding (MOU) with one of its collective bargaining units, the Riverside City Teachers Association (RCTA) representing certificated employees. The MOU addresses language regarding Article XVI-Leaves Section 3.A. It states that for purposes of accrual and use, one day of sick leave equals 7 1/2 hours (seven and one half) hours.

Based on available information, RCTA will not be submitting this MOU for ratification.

**FISCAL IMPACT:** The Memorandum of Understanding results in no financial impact.

**RECOMMENDATION:** It is recommended that the Board of Education approve the Memorandum of Understanding for employees represented by the Riverside City Teachers Association.

**ADDITIONAL MATERIAL:** 1) Memorandum of Understanding – Article XVI-Leaves Section 3.A. dated June 11, 2014

Attached: Yes

# RIVERSIDE UNIFIED SCHOOL DISTRICT and RIVERSIDE CITY TEACHERS ASSOCIATION

### MEMORANDUM OF UNDERSTANDING

June 11, 2014

#### ARTICLE XVI-LEAVES Section 3.A.

Riverside City Teachers Association and the Riverside Unified School District mutually agree to the following language regarding leaves:

For purposes of accrual and use, one day of sick leave equals 7 ½ (seven and one half) hours.

AGREE:

For the District:

Susan Mills Assistant Superintendent,

Department of Personnel –

Leadership & Development

For the Association:

Tim Martin

Date

President

**Riverside City Teachers Association** 



3380 14<sup>th</sup> Street • Riverside, CA • 92501

### Board Meeting Agenda August 11, 2014

Topic: Certificated Personnel Assignment Order – CE 14/15-02 and

Classified/Non-Classified Personnel Assignment Order CL 14/15-02

Presented by: Kyley Ybarra, Director, Certificated Personnel–Leadership and Development

Vanessa Connor, Director, Classified Personnel-Leadership and Development

Responsible

Cabinet Member: Susan Mills, Assistant Superintendent, Department of Personnel–Leadership

and Development

Type of Item: Consent

Short Description: The latest District's management, certificated and classified personnel

actions are presented to the Board of Education for approval.

#### **DESCRIPTION OF AGENDA ITEM:**

Board approval is requested of the District's latest management, certificated and classified personnel actions, which include the following:

Change in Status from Substitute Employee to Regular Employee, Completion of Contracts by Temporary Employees, Decrease in Hours, Increase in Hours, Increase in Hours/Work Year, Involuntary Transfers, Leaves, New Hires, New Hires-Intern, New Hires-Managers/Supervisors, New Hires—Probationary 1, New Hires—Temporary Employees (E.C. §44909), New Hires—Temporary Employees (E.C. §44920), Promotions, Promotions-Managers, Reassignments, Reassignments-Managers/Supervisors, Rehires, Rehires from 39-Month Reemployment List, Rehires—Probationary 1, Rehires—Probationary 2, Rehires—Temporary Employee (E.C. §44909), Rehires—Temporary Employees (E.C. §44920), Resignations, Retirements, Temporarily Assigned to a Higher Classification, Terminations, Voluntary Demotions/Reassignments/Reductions/Transfers in Lieu of Layoff, and Voluntary Transfers.

**FISCAL IMPACT:** To be determined

**RECOMMENDATION:** It is recommended that the Board of Education approve the District's latest personnel actions for both certificated and classified.

**ADDITIONAL MATERIAL:** Certificated Personnel Assignment Order – CE 14/15-02 and Classified/Non-Classified Personnel Assignment Order CL 14/15-02

Attached: Yes

### CERTIFICATED PERSONNEL ASSIGNMENT ORDER #CE 14/15-02

August 11, 2014

### CERTIFICATED PERSONNEL

### **Decrease in Hours**

Benjamin Franklin Elementary School Carpenter, Danielle N.	LSH Specialist	From: 100% To: 60%	08/19/14
Andrew Jackson Elementary School Heavilin, Sara G.	Teacher	From: 100% To: 50%	08/19/14
Frank Augustus Miller Middle School Graydon, Andrea L.	Teacher	From: 80% To: 60%	08/19/14
Sunshine Early Childhood Center Kindschy, Megan L.	Preschool Teacher	From: 100% To: 80%	08/19/14
Increase in Hours			
Andrew Jackson Elementary School Arteaga, Martha A.	Teacher	From: 50% To: 100%	08/19/14
Magnolia Elementary School			
Luginbill, Kimberly A.	Resource Teacher/ Special Projects Read 180	From: 50% To: 100%	08/19/14

#### **Increase in Hours - Continued**

George Washington Elementary School

Smith, April Resource Teacher/ From: 50% 08/19/14

Special Projects Read To: 100%

180

**Involuntary Transfers** 

Anderson, Jadelauren N. From: Frank Augustus To: Riverside STEM 08/19/14

Miller Middle School Academy

Leaves

Andrew Jackson Elementary School

(Family Medical Leave Act Leave) Teacher 07/01/14 –

DeFelice, Jennifer F.

06/30/15

Elementary School

(Paid Administrative Leave) Teacher 08/19/14 –

14/15-122137

undetermined

**Management – Transfer** 

Dahl, Shani From: Principal, Louisa May

Alcott Elementary School

To: Principal, Fremont Elementary

School 07/01/14

**New Hires – Intern** 

**Psychological Services** 

Fukuda, Corrie M School Psychologist 08/18/14

### $New\ Hires-Probationary\ 1$

Louisa May Alcott Elementary School Turner, Cindi M.	Teacher	08/18/14
Central Middle School Montanez, Daniel S.	Teacher	08/18/14
New Hires – Probationary 1 - Continued		
Chemawa Middle School Rizzi, Timothy J. Thompson, Tracey A.	Teacher Teacher	08/18/14 08/18/14
Educational Options Center Clemons, Tene N.	Teacher	08/18/14
Harrison Elementary School Lebel, Patricia A.	Teacher	08/18/14
John F. Kennedy Elementary School Cummins, Ceili E. Jauregui, Rene J.	Teacher Teacher	08/18/14 08/18/14
Martin Luther King High School Maxedon, Kayla R.	Teacher	08/18/14
Frank Augustus Miller Middle School Croy, Jamie L.	Teacher	08/18/14
John W. North High School Kociela, Thomas G.	Music Teacher	08/18/14
Ramona High School Fazio, Vincent J.	Teacher/Football Coach	08/18/14
University Heights Middle School Smalling, Jessica L.	Teacher	08/18/14
Washington Elementary School Natividad, Alma E. Torres, Cristina Torres, Rose I.	Teacher Teacher Teacher	08/18/14 08/18/14 08/18/14

### New Hires – Temporary Employees (E.C. §44909)

**Educational Options Center** 

Pittman, Marissa K. Teacher 08/18/14

**Highland Elementary School** 

Dombrowski, Valerie C. Teacher 08/18/14

### New Hires – Temporary Employees (E.C. §44920)

John Adams Elementary School

Carlson, Raquel P. Teacher 08/18/14

**Bryant Elementary School** 

Cox, Jennifer A. Teacher 08/18/14

Emerson Elementary School

Clark, Brittney M. Teacher 08/18/14

### Reassignments

Special Education

Department

Capul, Grace H. From: Highgrove To: Bryant 08/19/14

Elementary School Elementary/Central

Middle Schools

### **Rehires – Probationary 1**

Martin Luther King High School

Edmondson, Pamela L. Teacher 08/18/14
Mitchell, Steven C. Teacher 08/18/14

Madison Elementary School

Wedeking, Ryan L. Teacher 08/18/14

### **Rehires – Probationary 2**

Arlington High School Lee, Paul	Teacher	08/18/14	
Lake Mathews Elementary School Cervantes, Michelle L.	Teacher	08/19/14	
Rehires – Temporary Employee (E.C. §44	1909)		
Educational Options Center Rubi, Laura	Preschool Teacher	08/21/14	
Emerson Elementary School Cruz, Juanita S.	Preschool Teacher	08/21/14	
Hawthorne Elementary School Armas, Suzanne R.	Preschool Teacher	08/21/14	
Thomas Jefferson Elementary School Hockenbraugh, Becky L.	Preschool Teacher	08/21/14	
Henry W. Longfellow Elementary School Hartmann, Shawn C.	Preschool Teacher	08/21/14	
Madison Elementary School Wedeking, Ryan L.	Teacher	08/18/14	
Pachappa Elementary School Felix, Alma D.	Preschool Teacher	08/21/14	
Pupil Services Department Davis, Kimberly A.	School Nurse	08/19/14	
Rehires – Temporary Employees (E.C. §44920)			
John Adams Elementary School Campbell, Susanna M.	Teacher	08/19/14	
Martin Luther King High School Guerrero, Kelsey M.	Teacher	08/19/14	

### Resignations

John W. North High School Savage, Sara A. Teacher			06/13/14
Retirements			
William Howard Taft Eleme	entary		
Kertz, Marjorie I.	Teacher	31 years of service	06/13/14
Voluntary Transfers			
Brees, Lisa D.	From: Madison	To: John Adams	08/19/14
Dices, Lisa D.	Elementary School	Elementary School	00/17/14
Garcia, Amanda	From: Bryant Elementary School	To: Patricia Beatty Elementary School	08/19/14
Baeza, Morgan R.	From: Monroe Elementary School	To: Hawthorne Elementary School	08/19/14
Aragon, Rita M.	From: Chemawa Middle School	To: Martin Luther King High School	08/19/14
Hurtado, Fernando	From: Chemawa Middle School	To: Riverside STEM Academy	08/19/14
Cortez, Yvonne M.	From: Victoria Elementary School	To: Ramona High School	08/19/14
Costa, Sally A.	From: Patricia Beatty Elementary School	To: Mark Twain Elementary School	08/19/14
Railsback, Amy E.	From: Louisa May Alcott Elementary School	To: Mark Twain Elementary School	08/19/14
Atchison, R Shanalea	From: John Adams Elementary School	To: Woodcrest Elementary School	08/19/14

### CLASSIFIED/NON-CLASSIFIED PERSONNEL ASSIGNMENT ORDER #CL 14/15-02

August 11, 2014

### **CLASSIFIED PERSONNEL**

### **Change in Status from Substitute Employee to Regular Employee**

Central Middle School Robertson, Nathaniel J.	Instructional Assistant – Special Education II	10 months, 6 hours	08/19/14
Frank Augustus Miller Middle School Ricciardi, Heidi J.	Registrar I	10 months, 8 hours	08/12/14
Department of Personnel- Leadership and Development Landry, Michelle E.	Human Resources Office Assistant	11 months, 8 hours	07/14/14
Publications Pham, Khanh Q.	Media Production Clerk	12 months, 8 hours	08/04/14
Special Education Timms, Linda P.	Administrative Secretary I	11 months, 8 hours	07/30/14

### **Completion of Contracts by Temporary Employees**

Bryant Elementary School		
Lents, Tracie T.	Educational Technician	07/01/14

### **Increase in Hours/Work Year**

Patricia Beatty Elementary School

Saenz, Ruby S. Campus Supervisor From: 5 hours/day 07/01/14 To: 7 hours/day

### **Increase in Hours/Work Year - Continued**

Madison Elementary School Neri, Regina M.	Campus Supervisor	From: 5 hours/day To: 7 hours/day	07/01/14
Mountain View Elementary School Grey, Matthew P.	Campus Supervisor	From: 5 hours/day To: 7 hours/day	07/01/14
Riverside Adult School Rodriguez, Daniel M.	Head Custodian	From: 11 months/year To: 12 months/year	07/01/14
New Hires			
Martin Luther King High School			
Romero, Elizabeth A.	Assistant Principal's Secretary	10 months, 8 hours	08/11/14
Project T.E.A.M. Altamirano, Concepcion	Job Development Specialist	10 months, 7.5 hours	08/21/14
Pupil Services Mazon, Irene L.	Student Health Care Specialist	10 months, 3 hours	08/21/14
Special Education Gouveia, Kelsey M.	Speech Language Pathology Assistant	10 months, 6 hours	08/21/14
Kuykendall, Sara M.	Administrative Secretary I	12 months, 8 hours	07/14/14
New Hires – Managers/Su	pervisors		
Technology Services Thomas, Harold	Network Specialist	12 months, 8 hours	07/28/14

### **Promotions**

Atwood, Keri	From George Washington Elementary School, Assistant Principal's Secretary, 10 months, 8 hours	To: Tomás Rivera Elementary School, Elementary School Principal's Secretary, 11 months, 8 hours	08/11/14
Enriquez, Lydia	From Sierra Middle School, Assistant Principal's Secretary, 10 months, 8 hours	To: Woodcrest Elementary School, Elementary School Principal's Secretary, 11 months, 8 hours	08/11/14
Mays, Freda	From: Research, Assessment & Evaluation, Administrative Secretary I, 12 months, 8 hours	To: Highland Elementary School, Elementary School Principal's Secretary, 11 months, 8 hours	08/11/14
Steklof, Lisa K.	From: John F. Kennedy Elementary School, School Office Assistant, 10 months, 2 hours	To: Riverside STEM Academy, Attendance Assistant II, 10 months, 6 hours	08/14/14
Reassignment – Managers	/Supervisors		
Arner, Tracy I.	From: Innovation and Learner Engagement, Assistant Director, Instructional Technology, 12 months, 8 hours	To: Innovation and Learner Engagement, Coordinator, Instructional Technology, 12 months, 8 hours	07/01/14
Fine, Michael H.	From: Superintendent's Office, Interim District Superintendent, 12 months, 8 hours	To: Superintendent's Office, Deputy Superintendent Business and Governmental Relations, 12 months, 8 hours	08/01/14

## Rehires

Maintenance & Operations Ritchey, Dennis M.	Special Maintenance Worker I	12 months, 8 hours	08/01/14
Rehires from 39-Month R	e-employment List		
Publications/Stockroom Castanon II, Thomas G.	Stockroom/Mailroom/ Delivery Driver	12 months, 8 hours	07/11/14
Resignations			
Louisa May Alcott Elementary School Juarez, Araceli	Cafeteria Worker II	7 years, 6 months	07/31/14
Central Middle School Castillo, Armando	Instructional Assistant – Special Education I	1 year, 3 months	06/13/14
Special Education Higgason, Chelsea M.	Sign Language Interpreter	5 years, 9 months of service	06/13/14
Retirements			
Henry W. Longfellow Elementary School Sincox, Sheryl L.	Elementary Kitchen Operator	32 years, 7 months of service	09/19/14
Temporarily Assigned to a	a Higher Classification		
Martin Luther King High School Farfan, Moises I.	From: Athletic Equipment Set-up Worker	To: Plant Supervisor II	06/26/14 – 09/12/14

Consent Agenda — Page 12

## **Terminations**

14/15-245951			07/16/14
Voluntary Demotions/Rea	ssignments/Reductions/Tr	ansfers	
Matus, Cindy	From: Mark Twain Elementary School, Intensive Behavior Interventions Assistant, 10 months, 6 hours	To: Sierra Middle School, Intensive Behavior Interventions Assistant, 10 months, 6 hours	08/19/14
Meyer, Sherry L.	From Highland Elementary School, Instructional Assistant – Special Education II, 10 months, 6 hours	To: Matthew Gage Middle School, Instructional Assistant – Special Education II, 10 months, 6 hours	08/19/14
Voluntary Demotions/Rea	ssignments/Reductions/Tra	ansfers in Lieu of Layoff	
Alvarran, Debra A.	From: Magnolia Elementary School, School Office Assistant, 10 months, 4 hours	To: Tomás Rivera Elementary School, School Office Assistant, 10 months, 4 hours	08/04/14
Areas. Nelva	From: Hawthorne Elementary School, Translator/School Office Assistant/Project Office Assistant, 10 months, 8 hours	To: Hawthorne Elementary School, Translator/School Office Assistant, 10 months, 8 hours	08/04/14
Chavez, Yujeissi G.	From: Mark Twain Elementary School, Instructional Assistant – Special Education II, 10 months, 6 hours	To: Central Middle School, Instructional Assistant – Special Education II, 10 months, 6 hours	08/06/14
Coria, Francisca R.	From: Andrew Jackson Elementary School, Instructional Assistant – Special Education II, 10 months, 6 hours	To: Hawthorne Elementary School, Instructional Assistant – Special Education II, 10 months, 6 hours	08/04/14

Consent Agenda — Page 13

## $Voluntary\ Demotions/Reassignments/Reductions/Transfers\ in\ Lieu\ of\ Layoff\ -\ Continued$

Diller, Rosanne A.	From: Emerson Elementary School, Instructional Assistant, 10 months, 5 hours	To: Andrew Jackson Elementary School, Instructional Assistant – Preschool, 10 months, 3.75 hours	08/06/14
Harvey, Martha C.	From: Instructional Assistant - Bilingual, 10 months, 4 hours	To: Patricia Beatty Elementary School, Instructional Assistant – Bilingual, 10 months, 3 hours	08/06/14
Jimenez, Yadira F.	From: Henry W. Longfellow Elementary School, Instructional Assistant – Computer Resources, 10 months, 3 hours	To: Andrew Jackson Elementary School, Instructional Assistant – Computer Resources, 10 months, 3 hours	08/04/14
Moya, Blanca E.	From: Henry W. Longfellow Elementary School, Instructional Assistant – Bilingual, 10 months, 5 hours	To: Emerson Elementary School, Instructional Assistant, 10 months, 5 hours	08/04/14
Nava, Rebecca D.	From: Henry W. Longfellow Elementary School, Instructional Assistant, 10 months, 7 hours	To: Liberty Elementary School, Instructional Assistant, 10 months, 5 hours	09/11/14
Sanchez Avina, Diana	From: Andrew Jackson Elementary School, Instructional Assistant, 10 months, 3.5 hours	To: Monroe Elementary School, Instructional Assistant, 10 months, 5 hours	08/04/14
Sorro, Rosa	From: Arlington High School, Instructional Assistant – Bilingual, 10 months, 4 hours	To: Henry W. Longfellow Elementary School, Instructional Assistant, 10 months, 7 hours	08/06/14

## Voluntary Demotions/Reassignments/Reductions/Transfers in Lieu of Layoff - Continued

Swayne, Betty J. From: Highland To: William Howard 08/04/14 Elementary School, Taft Elementary School, Instructional Assistant – Instructional Assistant – Computer Resources, Computer Resources, 10 months 5.5 hours 10 months 4.5 hours From: Riverside STEM To: Riverside STEM Unrath, Nora L. 08/04/14 Academy, Academy, Attendance Assistant II/ Registrar I, Registrar I, 10 months, 8 hours 10 months, 8 hours

## Closed Session Board Approval 07/28/14

Abraham Lincoln Continuation School Mshana, Pamela	Principal	07/29/14
Louisa May Alcott Elementary School Tran, Patricia	Principal	07/29/14
John W. North High School Ochoa, Diana	Assistant Principal	07/30/14
Superintendent's Office		
Garcia, Antonio	Assistant Superintendent	
	Curriculum & Instruction K-12	08/11/14

## NON-CLASSIFIED PERSONNEL

## **New Hires – \*Athletic Coaches**

Arlington High School
Mitchell, Terry W.

_		
itchell, Terry W.	Track & Field – Assistant	07/16/14

Arnold, Jean	Substitute Instructional Assistant	07/09/14
Banpreet, Gill	Substitute Office Assistant	07/17/14
Bradshaw, Marion	Substitute Secretary	07/11/14
Cabral, Jocelyne	Substitute Instructional Assistant	07/10/14
Cortina Epinoza, Patricia	Substitute Secretary	07/11/14
Esteva, Monica	Substitute Instructional Assistant	07/09/14
Garcia, Margarita	Noon Playground Supervisor	07/09/14
Garcia, Marysa	Substitute Instructional Assistant	07/09/14
Lipscomb, Catherine	Substitute Office Assistant	07/17/14
Marcial, Jorge	Substitute Campus Supervisor	07/09/14
Merrill, Lady	Noon Playground Supervisor	07/17/14
Navarro, Diana	Substitute Campus Supervisor	07/09/14
Scott, Tammy	Noon Playground Supervisor	07/11/14
Zavala, Guillermo	Substitute Irrigation Worker	07/17/14

<sup>\*</sup>The temporary athletic coaches listed above are knowledgeable of the assigned sports and meet the qualifications and competencies required by law.



## **Riverside Unified School District**

3380 14<sup>th</sup> Street • Riverside, CA • 92501

## Board Meeting Agenda August 11, 2014

Topic: Update From REACH Leadership Academy School of Math, Science and

Technology

Presented by: Gloria Cowder, Director, Program Development and Extended Learning

Dr. Virgie Rentie, Executive Director and Chief Executive Officer

Responsible

Cabinet Member: Michael H. Fine, Deputy Superintendent, Business Services and

Governmental Relations

Type of Item: Report/Discussion

Short Description: REACH Leadership Academy School of Math, Science and Technology will

present an update to the Board of Education.

## **DESCRIPTION OF AGENDA ITEM:**

As agreed upon in a Memorandum of Understanding dated February 21, 2012 between REACH Leadership Academy and the District, REACH will update the Board of Education each year that the charter school is in operation. Gloria Cowder will introduce Virgie Rentie, Executive Director and Chief Executive Officer of REACH. Dr. Rentie will report on the charter school's second year of operation. Information will include enrollment, facilities, finances, student achievement, new initiatives and other highlights of the year. Dr. Rentie will be available to answer any questions that the Board may have.

FISCAL IMPACT: None

**RECOMMENDATION:** None needed at this time.

ADDITIONAL MATERIAL: REACH PowerPoint Presentation

Attached: Yes

Report/Discussion Agenda – Page 1

## Academy Science | Technology | Engineering | Art | Math REACH Leadership STEAM

RUSD Board Presentation
By Virgie Rentie, EdD
11 August 2014



## REACH ROYALS

Mission & Vision



## We've Come a Long Way!

- 77 Students Oversubscribed
- Lottery
  Currently
  Enrollment
  Waiting List



## DESCRIPTION

- Demographics
  FRL
  Residential status
  Special Ed
  Grade Levels
  Served- Past/Present
  Dedicated TK
  Longer School
  Day/Year



## ACTIVITIES Red Ribbon Great Shakeout! Read Across America Black History Cinco de Mayo Spring Performance Art & Science Expo STUDENT



## FUNUCATIONAL **ACTIVITIES**

- La Sierra University Lizard Wizard
  - - NSC
- Western Municipal Water District
  - Legoland



## SERVICE PROJECTS

Thanksgiving
Spark of Love
Jump Rope for
Heart
Leukemia &
Lymphoma
Society

## PROGRAMS & **FEATURES**


- Pearson
- Singapore Math
- Foreign Language Meet the Masters
- Leadership
- Core Values





## PROFESSIONAL DEVELOPMENT

- DIBELS
- Progress Monitoring Singapore Math Small Group PBL
- Google Docs



## NEW INITATIVES Illuminate PLTW DIBELS Math

# The United Methodist Church

## **FACILITIES**

Past- Mt. Rubidoux
Present- Riverside
Community Church
Future- Grace
United Methodist
Church



## CHALLENGES

- Growth
  Gap Financing
  Enrollment
  Facility
  Staffing



## FORECAST 14-15 BUDGET


- May Revise Deferrals Common Core LCFF

- Assumes 328 SB 740 Eligible ADA 315 (96%) Ending Fund Balance- \$258k+



## COMPLIANCE

- Aeries Special Education Smarter Balance Annual Audit WASC Back Office Support LCAP Attendance Reports



## FINAL

Small Group InstructionSmarter BalanceDIBELS Math Data



## **Riverside Unified School District**

3380 14<sup>th</sup> Street • Riverside, CA • 92501

## Board Meeting Agenda August 11, 2014

Topic: Early Childhood Programs and Head Start Governance Training

Presented by: Gloria Cowder, Director, Program Development and Extended Learning

Joseph Nieto, Coordinator, Early Childhood and Family Education

Responsible

Cabinet Member: Michael H. Fine, Deputy Superintendent, Business Services and

**Governmental Relations** 

Type of Item: Report/Discussion

Short Description: The Program Development staff will present an overview of the district's

Early Childhood programs and provide required Head Start Governance

Training.

## **DESCRIPTION OF AGENDA ITEM:**

The goal of the district's Early Childhood programs is to prepare socio-economically disadvantaged children for Kindergarten through a focus on academics, child development and social skills. Currently, the Early Childhood program offers 176 slots for Head Start eligible families and 648 slots for State Preschool eligible families at 18 campuses across the district. The Head Start Act of 2007 requires that training and technical assistance must be provided to members of the Board of Education to ensure that members understand program goals and are equipped to oversee and participate in their Head Start programs. Members will be trained using the *Appendix A+: Approvals Required by Head Start Boards and Policy Councils* document which outlines the Board's role in the governance of the Head Start program.

**FISCAL IMPACT:** None

**RECOMMENDATION:** Information only

**ADDITIONAL MATERIAL:** PowerPoint Presentation

Attached: Yes

Report/Discussion — Page 1

## EARLY CHILDHOOD & FAMILY EDUCATION

RIVERSIDE UNIFIED SCHOOL DISTRICT

Mike Fine Gloria Cowder Joe Nieto Deputy Superintendent, Business Services and Governmental Relations Director, Program Development and Extended Learning Coordinator, Early Childhood and Family Education

## PRESENTATION OVERVIEW

- RUSD Early Childhood Programs
  - Federal Head Start
  - State Preschool
- Early Childhood Sites
- Program Expansion and Increase in Services LCAP
- School Readiness Goals
- Assessment Results
- Family Involvement
- Partnerships
- Required Head Start Governance Training

## RUSD EARLY CHILDHOOD

- Behind Ramona High School
- 4 portables near Don Jones Park
- Coordinator & Administrative Secretary
- Family Services Supervisor Luz Romero
- 6 Community Assistants
- Student Health Care Specialist (Funded by Borrego)
- 823 children on 18 campuses
- 22 teachers
- 51 instructional assistants

## FEDERAL HEAD START

- Federally funded. \$1,118,826 for 2014-15
- RCOE is the Grantee
- RUSD is the Delegate Agency
- 176 students
- 3.5 hours a day
- 4 days a week
- Classrooms licensed through Community Care Licensing
- 8:1 ratio (1 Teacher, 1 Instructional Assistant, 16 students)
- Families must qualify for services
- Foster and homeless students have priority
- 10% over income for special needs children with IEPs

94

## STATE PRESCHOOL

- State direct funded. \$2,301,837 for 2014-15
- Funding restored and family fees removed
- Funding is earned based on attendance/enrollment
- 647 students
- 3 hours a day
- 5 days a week
- Classrooms licensed through Community Care Licensing
- 8:1 ratio (1 Teacher, 2 Instructional Assistants, 24 students)
- Foster and homeless students have priority
- Families must qualify for services

## EARLY CHILDHOOD SITES (2014-15)

Site	Program	Children Served
Adams	State Preschool	48
Beatty	State Preschool	48
Fremont	Head Start/State Preschool	40
Highgrove	Head Start	32
Highland	State Preschool	48
Jefferson	Head Start/State Preschool	80
Liberty	State Preschool	48
Longfellow	Head Start/State Preschool	80
Sunshine	State Preschool	23
Emerson	State Preschool	48
EOC	State Preschool	48
Hawthorne	State Preschool	48
Jackson	Head Start	32
Madison	Head Start	32
Magnolia	State Preschool	24
Monroe	State Preschool	48
Mt. View	State Preschool	48
Pachappa	State Preschool	<b>96</b>

## PROGRAM EXPANSION AND INCREASE IN SERVICES (LCAP)

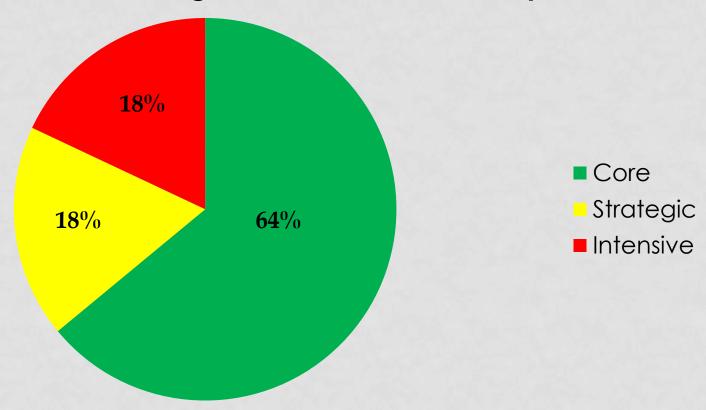
- Professional development, training and coaching
- Sliding scale for ineligible families based on income
- Dual language immersion pre-K program
- Increase services in underserved areas
- Early Impact Program (Birth through three)
- Expand and integrate community partnerships
- Expand engagement opportunities for parents

## SCHOOL READINESS GOALS

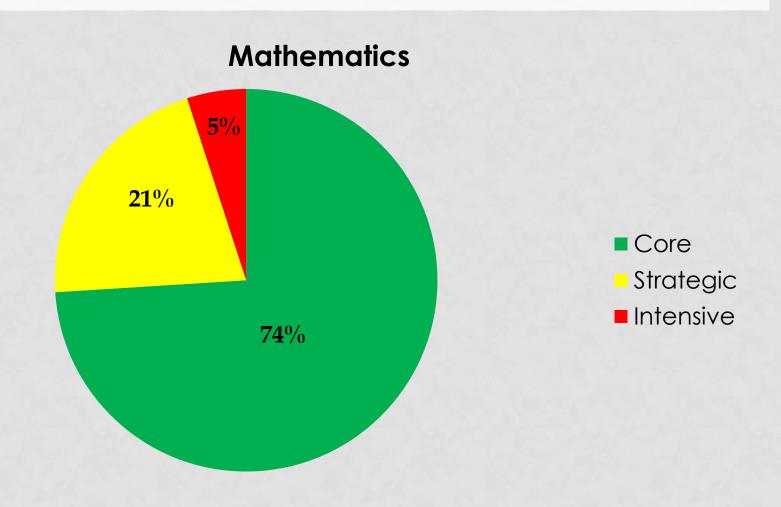
- Recognition of own skills and accomplishments
- Impulse control
- Expression of self through language
- Phonological awareness
- Letter and word knowledge
- Emergent writing
- Cause and effect
- Problem solving
- Memory and knowledge
- Curiosity and initiative
- Engagement and persistence
- Fine motor skills

## ASSESSMENT RESULTS DIBELS (SPRING 2014)

## Letter Naming and First Sound Fluency



## ASSESSMENT RESULTS SPRING 2014



## FAMILY INVOLVEMENT

- Dad's University
- Latino Family Literacy Project
- Parent Volunteers
- Policy Councils
- Site Trainings
- Home visits, goal setting and resource matching
- Parenting Classes
  - Triple P Parenting
  - Incredible Years
  - Pro-social Groups
  - PCIT (Parent Child Interaction Therapy)
  - Summer Intervention Program



## **PARTNERSHIPS**

- Borrego Health
- County Mental Health/First Five Riverside
- Riverside Community Health Foundation
- Riverside Family Learning Collaborative
- Increased articulation with K-12
- Child Study Team
- Preschool Attendance Review Team

## HEAD START GOVERNANCE

- Policy Committee (PC)
- Governance Committee
- HEAD START regulations require that certain decisions/items are approved by the Governing Board
- Appendix A + (Approvals required by Head Start Boards and Policy Councils)
- Required Governing Board Training
- Federal Review in 2014-15

### APPENDIX A+

### Approvals Required by Head Start Boards & Policy Councils

(Combining Existing Appendix A requirements PLUS added requirements from the 2007 HS legislation)\*\*

Procedure/Plan/Application		Approval	Required	Frequency of Approval	
		Board of Directors	Policy Council		
1.	Planning Procedure (Road Map)	X	X	Annually	
2.	Goals and Objectives	X	X	Annually	
3.	Child Recruitment/Selection Procedures	X	X	Annually	
4.	Budget and Grant Application	X	X	Annually - and as needed for supplements	
5.	Self Assessment and Plan for Corrections	X	х	Annually	
6.	Board Composition Requirements for non- governmental agencies	X	-	One-time (until changed)	
7.	Board and PC Code of Conduct re: conflicts of Interest Procedures for complaints/investigations	X X	X	One-time (until changed)	
8.	Board approval of PC Composition Procedure for how PC members are selected and the PC Bylaws	X	X	One-Time (until changed)	
9.	Policy defining roles/responsibilities for implementing a high quality program	X		One-Time (until changed)	
10.	Procedures describing how shared governance is implemented	X	X	One-Time (until changed)	
11.	Dispute Resolution & Impasse Procedure (OHS will issue procedure)	X	X	One-Time (until changed)	
12.	Procedures to resolve community complaints, conduct investigations.	"Operating" role	"Operating" role	One-Time (until changed)	
13.	Personnel Policies & Procedures (Revisions to originally approved)	X	X	As Needed	
14.	Service Area Plans	44444	X	Annually	
15.	Financial Management Accounting & Reporting Policies including audit	X		One-Time (until changed)	
16.	Board: Hiring, evaluation, compensation, & termination procedures for Executive, Head Start, Fiscal, and HR Directors	X		One-Time (until changed)	
	Policy Council: Hiring and firing criteria for program staff including staff standards of conduct		X		
Ind	lividual Approvals	Board	Policy Council	Frequency of Approval	
1.	PC Reimbursement – eligible members	4-4-	X	As Needed	
2.	Hire or terminate HS Director (See procedures required in #16)	Х	X	As Needed	
3.	Hire or terminate HS staff (See procedures required in #16)	2-1	X	As Needed	
4.	Selection of Delegate Agencies PC recommends to Board which approves	X	X X	As Needed	

Jerry Gomez \* P.O. Box 311 \* Pacifica, CA 94044 \* Jerry Gomez@comcast.net \* (415)307-9818

### REQUIRED MONTHLY REPORTS TO HEAD START BOARDS & POLICY COUNCILS

Report	To Board	To PC	Frequency
Requirement (Head Start Act):			
Budget Reports	X	X	Monthly
Credit Card Expense Reports	X	X	Monthly
USDA Meals/Snacks	X	X	Monthly
<ul> <li>Program Information Summaries</li> </ul>	X	X	Monthly
Enrollment Reports	X	X	- 1

### OTHER INFORMATION THAT MUST BE SHARED WITH HEAD START BOARDS & POLICY COUNCILS

Information/Document	To Board	To PC	Frequency
Financial Audit	X	X	Annually
Strategic Planning and Needs Assessment	X	X	Annually
Results of Ongoing Monitoring & Self- Assessment (Self-Assessment corrective plans must be approved)	x	X	Periodically
Communication/Guidance from HHS	X	X	As Provided

## COMPOSITION REQUIREMENTS FOR HEAD START BOARDS (NON-GOVERNMENTAL AGENCIES/BOARDS)

- · Not less than one (1) member with a background in fiscal management or accounting;
- · Not less than one (1) member with a background in early childhood education and development,
- · Not less than one (1) member who is a licensed attorney.

If any of the above persons is not available, the agency shall use a consultant to work directly with the Board)

 Additional members shall reflect the community and include parents of current or formerly enrolled children, and are selected for expertise in education, business administration, or community affairs.

### Training for Governing Board and Policy Council

Training and technical assistance must be provided to members of the Board and Policy Council to ensure members understand the information they receive and can effectively oversee and participate in their Head Start/Early Head Start programs.

# REQUIRED MONTHLY REPORTS

- Budget Reports
- USDA Meals/Snacks
- Program Information Summaries
- Enrollment Reports

## ANNUAL APPROVALS

- Head Start planning procedures
- Program goals and objectives
- Child recruitment/selection procedures
- Funding application
- Self assessment and corrective action plan
- Financial audit
- Strategic planning and needs assessment

## AS NEEDED APPROVALS

- Revisions to personnel policies and procedures
- Hire or termination of the Head Start director/coordinator

## ONE-TIME APPROVALS

(OR AS CHANGES ARISE)

- Code of conduct/conflicts of interest statements
- Procedures for complaints/investigations
- Policy Committee Bylaws
- Policy defining roles/responsibilities for implementing a high quality program
- Shared governance procedures
- Dispute resolution & impasse procedures
- Procedures to resolve complaints/conduct investigations
- Financial management and reporting policies

# QUESTIONS OR COMMENTS?





### **Riverside Unified School District**

3380 14<sup>th</sup> Street • Riverside, CA • 92501

### **Board Meeting Agenda** August 11, 2014

Topic: Summer Work Projects Update

Kirk R. Lewis, Ed.D., Assistant Superintendent Operations Presented by:

Responsible

Cabinet Member: Kirk R. Lewis, Ed.D., Assistant Superintendent Operations

Type of Item: Report/Discussion

Short Description: The Board of Education will receive an update on the Operations Division

Summer Projects.

#### **DESCRIPTION OF AGENDA ITEM:**

The Operations Division is undertaking a wide variety of projects this summer ranging from maintenance related work to new construction. Over forty-five projects are underway affecting nearly every school site. The greatest number of projects is related to securing the entrances to schools. Some of the projects are in design or "out to bid" while most are under construction.

FISCAL IMPACT: None.

**RECOMMENDATION:** This is a report item. No action is necessary.

**ADDITIONAL MATERIAL:** Summer Work Projects Update Presentation.

Attached:

Yes

# RIVERSIDE UNIFIED SCHOOL DISTRICT SUMMER WORK PROJECTS UPDATE

OPERATIONS DIVISION
August 11, 2014
Board of Education Meeting



	Complete		Changes		
LOCATION	PROJECT MANAGER	PROJECT	DESCRIPTION	START DATE	END DATE
ADAMS	Kevin Hauser	Campus Security	New entrance door, fence	6/16/14	8/15/14
W. A	Kevin Hauser	Campus Security	New entrance door, fence	6/16/14	8/15/14
ALCOTT	Ken Sharum	Summer Painting	Kitchen & MPR	6/12/14	8/15/14
	Sergio Trujillo	5 Flat Screen TV	Installation in various rooms	Cor	nplete
	Kevin Hauser	Campus Security	New entrance door, fence	6/16/14	8/15/14
ARLINGTON	Kevin Hauser	Pick-up Projects	Pool equipment cover, assorted	In E	esign
ARLINGTON	Kevin Hauser	Pick-up Projects	Dumpster/bike rack, paint	7/30/14	8/22/14
	Ken Sharum	Summer Roofing	Building C	6/12/14	8/15/14
BRYANT	Kevin Hauser	Campus Security	Fencing, casework	6/16/14	8/15/14
CASTLE VIEW	Kevin Hauser	Campus Security	Flatwork, handrails, fencing	6/16/14	8/15/14
CENTRAL	Kevin Hauser	Campus Security	Fencing	6/16/14	8/15/14
	Kevin Hauser	Campus Security	New storefront, fencing	6/16/14	8/15/14
EMERSON	Kevin Hauser	Parking Lot Lighting	Lighting the admin lot	Complete	
	Ken Sharum	Summer Painting	Kitchen & MPR	6/12/14	8/15/14
EOC	Reggie Royster	Prop 39 Project	All portables	6/16/14	1/2/15
EDEMONIT	Kevin Hauser	Parking Lot Lighting	Lighting the front and back lots	Cor	mplete
FREMONT	Sergio Trujillo	Secure our Schools	Install security cameras	Cor	nplete
HARRISON	Ken Sharum	Summer Roofing	MPR	6/12/14	8/15/14
	Kevin Hauser	Demo Portables	Portables 18 & 19	Su	mmer
HIGHGROVE	Kevin Hauser	Sewer Retrofit	Install sewer to the campus	- Int	Jesign -
	Reggie Royster	Prop 39 Project	All portables	6/16/14	1/2/15
LIICHI AND	Kevin Hauser	Campus Security	Remodel admin	06/16/14	8/15/14
HIGHLAND	Ken Sharum	Summer Painting	Kitchen & MPR	6/12/14	8/15/14
JACKSON	Kevin Hauser	Campus Security	Remodel admin restroom/hallway	06/16/14	8/15/14

	Complete	Cha	nges Nev		-
LOCATION	PROJECT MANAGER	PROJECT	DESCRIPTION	START DATE	END DATE
	Kevin Hauser	Campus Security	New storefront, fencing	06/16/14	9/16/14
JEFFERSON	Ken Sharum	Summer Roofing	Health & Main Office	6/12/14	8/15/14
	Ken Sharum	Summer Painting	Kitchen & MPR	6/12/14	8/15/14
KING	Orin Williams/Juan Jimenez	Tennis Court	Tiered Viewing - Funding approved.	Bidding	
KING	Reggie Royster	Theater Lighting	Upgrade is in design phase	2/24/14	TBD
	Reggie Royster	Energy Efficiency (Meas B)	Evap cooler replacement	6/16/14	8/16/2014
	Kevin Hauser	Baseball Electrical	Code-compliant power	In Design	
LIBERTY	Kevin Hauser	New Wing	New wing replacing portables	01/13/14	10/10/14
LONGFELLOW	Ken Sharum	Summer Painting	Kitchen & MPR	6/12/14	8/15/14
MADISON	Kevin Hauser	Campus Security	New storefront, fencing, office mod	6/16/14	B/15/14
MADISON	Kevin Hauser	Parking Lot Lighting	Front and side lots	Complete	
	Sergio Trujillo	Secure our Schools	Install 17 security cameras	Cor	nplete
MAGNOLIA	Kevin Hauser	Campus Security	Storefront, fencing	6/16/14	8/15/14
MAGNOLIA	Ken Sharum	Summer Painting	Kitchen & MPR	6/12/14	8/15/14
MONROE	Kevin Hauser	Restroom Remodel	By Room 6 and 18, and Kinder Restrooms	06/16/14	B/15/14
MT MEM	Kevin Hauser	Storm Drain Repair	By Administration	Cor	nplete
MT. VIEW	Ken Sharum	Summer Painting	Kitchen & MPR	6/12/14	8/15/14

	Complete	Ch	anges Wew		
LOCATION	PROJECT MANAGER	PROJECT	DESCRIPTION	START DATE	END DATE
	Kevin Hauser	Campus Security	Fencing, concrete, casework	06/16/14	8/15/14
	Kevin Hauser	Pick-up Projects	Landscape, carpentry	06/15/14	08/15/14
NORTH	Ken Sharum	Summer Roofing	Room 400-405 North & South Sections	6/12/14	8/15/14
	Reggie Royster	Prop 39 Project	All portables	6/16/14	1/2/15
NUT CENTER	Hayley Calhoun	Central Kitchen Remodel	Cook and Chill Facility	6/1/15	8/23/15
DACHADDA	Ken Sharum	Summer Painting	Kitchen & MPR	6/12/14	8/15/14
PACHAPPA	Ken Sharum	Summer Roofing	Portable 31	6/12/14	8/15/14
	Kevin Hauser	Pool Bulkhead	Pool Bulkhead	Bio	dding
	Kevin Hauser	Site Pickup Projects	JV Softball, pump, dugouts	7/15/14	8/15/14
DOLV	Ken Sharum	Paint Exterior Trim	All areas	Punc	n Walk:
POLY	Ken Sharum	Summer Roofing	Science Lab, Print Shop, Gym Roof Section & P58	6/12/14	8/15/14
	Ken Sharum	New Electronic Marquee	Replace old marquee	1	BD
3.4		Theater Remodel	CTE Sound System, Seat Replacement, Alarm & ADA Upgrades	In Design	
Ramona	Kevin Hauser	Speaker Replacement	Replacing stadium speakers	Cor	nplete
	Kevin Hauser	Pick-up Projects	Landscape repairs, fencing	08/01/14	08/15/14
	Ken Sharum	Summer Roofing	Gym, Wings 40-43 & 361-369	6/12/14	8/15/14
	Ken Sharum	Reroof Stadium Garage	Reroof	Cor	nplete
SIERRA	Kevin Hauser	Campus Security	Admin Office	06/16/14	9/16/14
SIERRA	Ken Sharum	Summer Roofing	Gym Bldng A & Library	6/12/14	8/15/14
TAFT	Sergio Trujillo	Fire System	Replace Fire System	7/1/15	8/31/15
TWAIN	Kevin Hauser	Kitchen/MPR Floor	Creteseal warranty replacement	Pending	Litigation

	Complete		Changes		
LOCATION	PROJECT MANAGER	PROJECT	DESCRIPTION	START DATE	END DATE
UNIVERSITY	Eric Troxel	Flatwork	Mini makeover - extended	6/16/14	8/16/14
VICTORIA	Ken Sharum	Summer Painting	Kitchen & MPR	6/12/14	8/15/14
WASHINGTON	Ken Sharum	Summer Painting	Kitchen & MPR	6/12/14	8/15/14
VARIOUS SITES	Hayley Calhoun Sergio Trujillo	Security Projects TS Cabling Projects	Cable for future Berbee clocks	7/6/14 6/1/14	8/20/14
BUSINESS OFFICE	Hayley Calhoun/Kevin Hauser	Remodel	System Furniture Installation	7/25/14	8/14/14

### **CAMPUS ACCESS AND SECURITY UPGRADES**



Emerson Elementary School Entry Plaza



Jefferson Elementary School Flatwork





Magnolia Elementary School Fencing and Storefront

### LIBERTY ELEMENTARY SCHOOL CLASSROOM WING ADDITION





### **PAINTING PROJECTS**







Pachappa Elementary School MPR 118

### UNIVERSITY MIDDLE SCHOOL "MINI MAKEOVER" FRONT COURTYARD INSTALLATION









### **ROOFFING PROJECTS**





North High School Roofing Project





### NORTH HIGH SCHOOL ATHLETIC FACILITIES PICK-UP PROJECT





### RIVERSIDE POLYTECHNIC HIGH SCHOOL ATHLETIC FACILITIES PICK-UP PROJECT



