

#### A G E N D A BOARD OF EDUCATION MEETING RIVERSIDE UNIFIED SCHOOL DISTRICT Board Room 6735 Magnolia Avenue, Riverside, California

BOARD OF EDUCATION: MRS. GAYLE CLOUD PRESIDENT CHARLES L. BEATY, Ph.D. VICE PRESIDENT MRS. KATHY ALLAVIE CLERK MR. TOM HUNT MEMBER MRS. PATRICIA LOCK-DAWSON, MEMBER

**September 17, 2012** 

### Closed Session – 4:30 p.m.

Open Session – 5:30 p.m.

Upon request, this agenda will be made available in appropriate alternative formats to persons with disabilities, as required by Section 202 of the Americans with Disabilities Act of 1990. Any person with a disability who requires a modification of accommodation in order to participate in a meeting should direct such request to the District Superintendent at 788-7135, Ext. 80402 at least 48 hours before the meeting, if possible.

As required by Government Code 54957.5, agenda materials can be reviewed by the public at the District's administrative offices, Reception Area, First Floor, 3380 Fourteenth Street, Riverside, California.

At approximately 9:00 p.m., the Board of Education will determine which of the remaining agenda items can be considered and acted upon prior to 9:30 p.m., and may continue all other items on which additional time is required until a future meeting. All meetings are scheduled to end at 9:30 p.m.

#### CALL MEETING TO ORDER - 4:30 p.m.

# ESTABLISHMENT OF A QUORUM OF THE BOARD OF EDUCATION

#### PUBLIC PARTICIPATION ON CLOSED SESSION MATTERS

#### **CLOSED SESSION**

The Board of Education will recess to Closed Session at 4:30 p.m. to discuss:

- 1. Consideration of Pupil Services Matters Pursuant to Education Code Sections 35146 and 48918
- 2. Conference With Labor Negotiator Pursuant to Government Code Section 54957.6

District Representative:	Rick L. Miller, Ph.D., District Superintendent
Employee Organizations:	<b>Riverside City Teachers Association</b>
	California School Employees Association

 Conference With Legal Counsel – Anticipated Litigation Significant Exposure to Litigation Pursuant to Government Code Section 54956.9(b) (1 Case)

#### **RECONVENE OPEN SESSION**

The Board of Education will convene in Open Session at 5:30 p.m.

## ARLINGTON, MARTIN LUTHER KING, RAMONA, AND RIVERSIDE POLYTECHNIC HIGH SCHOOLS JOINT JROTC COLOR GUARD PRESENTATION

# PLEDGE OF ALLEGIANCE

The Pledge of Allegiance to our flag will be led by Lisbeth Hernandez, 6<sup>th</sup> grade Lake Mathews Elementary School student.

<u>SECTIO</u>	ON A	- PRESENTATION	Oral Report Assigned To	For <u>Board</u>	Page
	A.1	Recognition of Arlington High School's California Interscholastic Federation (CIF) Championship Tennis Team	Interim Asst. Supt. Inst. Services		1
		The Board of Education will recognize Arlington High School's 2011-12 California Interscholastic Federation (CIF) Championship Tennis Team.			
<u>SECTIO</u>	ON B	– PUBLIC INPUT			
i s c	dentij schoo emplo	c Input provides an opportunity for citizens to make suggestions, fy concerns, or request information about matters affecting the l District for items <u>NOT</u> on the agenda. Complaints against yees will normally be heard in Closed Session, and the District's laint procedure should be followed before discussion with the l.			
fi ti	ïll ou he ta	duals or groups who wish to address the Board are requested to t a "Request to Address the Board of Education" card located on ble at the back of the Board Room. Comments or presentations d be limited to five minutes or less.			
a C m r	liscus Conse nay p ceque	ant to the Brown Act, Board of Education members cannot as or take action on any item which does not appear on the ent and Action Calendars of the agenda. The Board of Education rovide a reference to staff or other resources of information, st staff to report back at a subsequent meeting, or direct staff to an item on a future agenda.			
<u>SECTIO</u>	<u>DN C</u>	- DISTRICT EMPLOYEE GROUP REPORT			
(	C <b>.1</b>	<b>RCTA Presentation by Mr. Tim Martin, President,</b> <b>Riverside City Teachers Association</b>	District Superintendent		
~					

*Mr. Tim Martin will report on the activities and accomplishments of the Riverside City Teachers Association (RCTA).* 

### **SECTION D – CONSENT**

Moved\_\_\_\_\_ Seconded\_\_\_\_ Vote\_\_\_\_\_

All items listed under the Consent Calendar are considered by the Board to be routine and will be enacted by the Board in one motion. There will be no discussion of these items prior to the time the Board votes on the motion unless members of the Board request specific items to be removed from the Consent Calendar.

<b>D.1</b>	Minutes of Board Meeting	District Superintendent	Consent	2-5
	September 4, 2012 – Regular Board Meeting			
<b>D.2</b>	Warrant List No. 4	Deputy Supt. Business	Consent	6-10
	The payment for the purchase of goods, materials, and services is done in school districts with checks called warrants. Warrant lists are presented to the Board of Education for ratification.			
<b>D.3</b>	Change Orders	Deputy Supt. Business	Consent	11-21
	Approval of Change Order No. 1 – Purchase Order C6002142 – Bid No. 2011/12-55 – Category 10 – Sheet Metal – Riverside Polytechnic High School Athletic Facilities Master Plan			
	A change is recommended in the scope of work for the Sheet Metal at the Riverside Polytechnic High School Athletic Facilities Master Plan.			
	Approval of Change Order No. 1 – Purchase Order C6002218 – Bid No. 2011/12-49 – Category 1 – Earthwork – Riverside Polytechnic High School Athletic Facilities Master Plan			
	A change is recommended in the scope of work for the Earthwork at the Riverside Polytechnic High School Athletic Facilities Master Plan.			
	Approval of Change Order No. 1 – Purchase Order C6002273 – Bid No. 2011/12-65 – Category 26 – Stadium Track and Field – Riverside Polytechnic High School Athletic Facilities Master Plan			

	A change is recommended in the scope of work for the Stadium Track and Field at the Riverside Polytechnic High School Athletic Facilities Master Plan Project.			
D.4	Notice of Completion – Purchase Order C6002218 – Bid No. 2011/12-49 – Category 1 – Earthwork – Riverside Polytechnic High School Athletic Facilities Master Plan	Deputy Supt. Business	Consent	22-24
	A Notice of Completion is recommended for the Earthwork category at the Riverside Polytechnic High School Athletic Facilities Master Plan.			
<b>D.5</b>	Donation of E-Waste Equipment	Deputy Supt. Business	Consent	25-30
	From time to time, the District needs to dispose of items that are surplus or obsolete. As an alternative, some items may be donated. Approval is requested for the disposal of surplus items otherwise constituting E-Waste (electronic waste) through donation to a charitable organization.			
D.6	Resolution No. 2012/13-12 – Resolution of the Board of Education of the Riverside Unified School District Certifying the 2012/2013 Operations Application for the K-3 Class Size Reduction Program	Deputy Supt. Business	Consent	31-36
	As a condition of applying for and receiving funds under the K- 3 Class Size Reduction Program, the Board of Education is being asked to adopt a resolution certifying the 2012/2013 Operations Application for the K-3 Class Size Reduction Program.			
D.7	Resolution No. 2012/13-14 – Resolution of the Board of Education of the Riverside Unified School District to Authorize the Establishment and Maintenance of Site Revolving Cash Funds	Deputy Supt. Business	Consent	37-39
	Establish and maintain site revolving cash funds.			
D.8	Resolution No. 2012/13-15– Resolution of the Board of Education of the Riverside Unified School District Authorizing the Maintenance of Bank Accounts, and Approving the Authorized Signatures for Such Bank Accounts	Deputy Supt. Business	Consent	40-43
	It is necessary to update the authorized signatures for Chemawa Middle School, Matthew Gage Middle School, STEM School, Martin Luther King High School, Riverside Polytechnic High School, and Ramona High School Associated Student Body (ASB) Accounts.			

D.9 Recommended Actions From the Administrative Hearing Panel and/or the Executive Director, Pupil Services/SELPA and Adoption of the Findings of Fact for All Approved Cases

#### **Cases for Readmission After Expulsion**

Students expelled from the Riverside Unified School District who have successfully completed the conditions stipulated in their rehabilitation plan may apply for readmission (RUSD Rules and Regulations #5144.1).

Student Cases: #2011-031, #2011-048

#### **Cases for Reinstatement After Suspended Expulsion**

Education Code Section 48917 provides that a student on a suspended expulsion may be reinstated by action of the Board of Education when the student has satisfactorily completed the conditions identified in the Rehabilitation Plan ordered at the time the student was expelled.

Student Cases: #2009-127, #2010-151, #2011-007

# Cases for Admittance of a Student Expelled by Another District

Education Code Section 48915 permits school districts to enroll a student expelled by another school district for certain specific violations following a hearing in which the receiving school district determines the student does not represent a threat to the safety of students or staff or of disrupting the instructional program.

Student Cases: #2012-00A, #2012-00B

#### Cases for Denial of Admission of Students Expelled by Another School District

Education Code Section 48915 permits school districts to enroll a student expelled by another school district for certain specific violations following a hearing in which the receiving school district determines the student does not represent a threat to the safety of students or staff or of disrupting the instructional program.

*Student Cases: #2011-00U, #2012-00C* 

Exec. Director Consent Confidential Pupil Serv./SELPA Insert

<b>D.10</b>	Approval of Employment Agreement With the Assistant Superintendent, Network and Information Systems	Deputy Supt. Business	Consent	44
	It is recommended that the Board of Education approve the employment agreement with the Assistant Superintendent, Network and Information Systems.			
D.11	Approval of Revised Employment Agreement With the District Superintendent	Board President	Consent	45
	It is recommended that the Board of Education approve the revised employment agreement with the District Superintendent.			
D.12	Certificated Personnel Assignment Order CE 2012/13-04	Asst. Supt. Human Res.	Consent	46-51
	The latest District's management, certificated personnel actions are presented to the Board of Education for approval.			
D.13	Classified/Non-Classified Personnel Assignment Order CL 2012/13-04	Asst. Supt. Human Res.	Consent	52-58
	The latest District's classified personnel actions are presented to the Board of Education for approval.			
SECTION E	- ACTION			
E.1	Resolution No. 2012/13-03 – Resolution of the Board of Education of the Riverside Unified School District Recommending That the Riverside County Committee on School District Organization Approve and Establish Trustee Areas From Which District Governing Board Members Will Be Elected in a By-Trustee Area Election Process	Deputy Supt. Business	Action	59-100
	The Board of Education will consider adopting Resolution No. 2012/13-03 asking the Riverside County Committee on School District Organization to approve and establish trustee areas from which District governing Board Members will be elected in a by-trustee area election process.			
	Moved Seconded Vote			
E.2	Resolution No. 2012/13-13 - Resolution of the Board of Education of Riverside Unified School District Declaring Its Intention to Grant an Easement and Right-of-Way to the Riverside County Transportation Commission for a Temporary Construction Easement at 700 Highlander Drive and Declaring a Public Hearing	Deputy Supt. Business	Action	101-105

It is recommended that the Board of Education adopt Resolution No. 2012/13-13 to declare its Intention to Grant an Easement and Right-of-Way to the City of Riverside for a Temporary Construction Easement at 700 Highlander Drive and Declaring a Public Hearing.

Moved\_\_\_\_\_ Seconded\_\_\_\_ Vote\_\_\_\_\_

# E.3 Material Revision of REACH Leadership Academy School of Math, Science and Technology Charter

Deputy Supt. Business Action 106-110

REACH has submitted a material revision of their Charter Petition in order to be eligible for funding under the Public Charter Schools Grant Program.

Moved\_\_\_\_\_ Seconded\_\_\_\_ Vote\_\_\_\_\_

#### **SECTION F – CONCLUSION**

- F.1 Board Members' Comments
- F.2 Superintendent's Announcements
- F.3 Agenda Items for Future Meetings Monday, October 1, 2012 – Regular Board Meeting

#### **ADJOURNMENT**

The next regular meeting of the Board of Education is scheduled for Monday, October 1, 2012. The meeting will be called to order at 4:30 p.m. in the Board Room at 6735 Magnolia Avenue, Riverside, California. The Board will adjourn to Closed Session from 4:30 to 5:30 p.m., at which time the Board of Education will reconvene in Open Session.

1

#### Board Meeting Agenda September 17, 2012

Topic:	Recognition of Arlington High School's California Interscholastic Federation (CIF) Championship Tennis Team
Presented by:	Mr. Antonio Garcia, Principal, Arlington High School
Responsible Cabinet Member:	Mrs. Cheryl A. Simmons, Interim Assistant Superintendent, Instructional Services 7-12
Type of Item:	Presentation
Short Description:	The Board of Education will recognize Arlington High School's 2011-12 California Interscholastic Federation (CIF) Championship Tennis Team.

#### **DESCRIPTION OF AGENDA ITEM:**

The Board of Education will recognize Arlington High School's 2011-12 California Interscholastic Federation (CIF) Championship Tennis Team.

**RECOMMENDATION:** None. Presentation only.

ADDITIONAL MATERIAL: None

#### UNOFFICIAL

This is an uncorrected copy of Board Minutes. The Minutes do not become official until they are approved by the Board at the next meeting.

#### RIVERSIDE UNIFIED SCHOOL DISTRICT MINUTES OF THE REGULAR MEETING OF THE BOARD OF EDUCATION TUESDAY, SEPTEMBER 4, 2012 BOARD ROOM 6735 MAGNOLIA AVENUE, RIVERSIDE, CALIFORNIA

#### CALL THE MEETING TO ORDER

Mrs. Cloud, Board President, called the meeting to order at 4:31 p.m.

#### MEMBERS PRESENT

Mrs. Gayle Cloud, President; Dr. Charles L. Beaty, Vice President; Mrs. Kathy Allavie Clerk; and Mr. Tom Hunt, Member.

Also present were District Superintendent, Dr. Rick L. Miller, members of the staff, and other interested citizens.

Mrs. Patricia Lock-Dawson, Member, was not able to attend the meeting.

#### **PUBLIC PARTICIPATION ON CLOSED SESSION MATTERS**

The Board adjourned to Closed Session at 4:31 p.m.

#### **CLOSED SESSION**

1. Conference With Labor Negotiator Pursuant to Government Code Section 54957.6

District Representative: Employee Organizations: Rick L. Miller, Ph.D., District Superintendent Riverside City Teachers Association California School Employees Association

2. Conference With Labor Negotiator Pursuant to Government Code Section 54957.6

District Negotiator: Ms. Cathy Holmes, General Counsel

Unrepresented Employee: Assistant Superintendent

 Conference With Legal Counsel – Anticipated Litigation Significant Exposure to Litigation Pursuant to Government Code Section 54956.9(b) (1 Case)

#### **RECONVENE OPEN SESSION**

The Board reconvened in Open Session at 5:36 p.m. Mrs. Cloud announced that no formal action was taken by the Board during Closed Session.

#### PLEDGE OF ALLEGIANCE

The Pledge of Allegiance to our flag was led by Bianca Gargicevich-Almeida, 6<sup>th</sup> grade John F. Kennedy Elementary School student.

#### **GROUP PERFORMANCE**

The Ramona High School Wind Ensemble performed for the Board of Education.

#### **SECTION A- PUBLIC INPUT**

The following individuals spoke to the Board of Education members regarding the following topics: Dr. Arthur Murray spoke regarding pupil personnel matters, Ms. Jing Li discussed high school physical education being included in the total grade point average (she provided a handout for Board members), and Ms. Stephanie Dingman spoke about Tech Trek (she provided a handout for Board members).

## **SECTION B – DISTRICT EMPLOYEE GROUP REPORTS**

#### B.1 Riverside Council PTA Presentation by Ms. Marilyn Orens, President

# B.2 CSEA Presentation by Mr. Richard Carpenter, President, Riverside Unified School District, Chapter #506

#### SECTION C – CONSENT

Approval of the Consent Calendar was moved by Mr. Hunt and seconded by Mrs. Allavie and unanimously approved by members present. Items in the Consent Calendar have been published with the agenda and copies are on file in the District administrative offices.

#### SECTION D - REPORT/DISCUSSION

#### D.1 Measure B Citizens' Oversight Committee 2011 Annual Report

Dr. Kirk Lewis, Assistant Superintendent, Operations, introduced Ms. Gladys Walker, Chairperson of the Measure B Citizens' Oversight Committee (COC), who presented the Board of Education with the 2011 Annual Report.

#### D.2 Disclosure of Tentative Agreement Between Riverside Unified School District and Its Employees Represented by the Riverside City Teachers Association

Mr. Michael Fine, Deputy Superintendent, Business Services and Governmental Relations, stated that this item represents the public disclosure of the terms and conditions, including financial impact, of a Tentative Agreement for employees represented by the Riverside City Teachers Association.

The Board took a break from 6:27 p.m. to 6:40 p.m.

#### **SECTION E – ACTION**

E.1 Resolution No. 2012/13-03 – Resolution of the Board of Education of the Riverside Unified School District Recommending That the Riverside County Committee on School District Organization Approve and Establish Trustee Areas From Which District Governing Board Members Will Be Elected in a By-Trustee Area Election Process

Mr. Fine explained that the Board of Education was being asked to consider adopting Resolution No. 2012/13-03 as presented by staff, asking the Riverside County Committee on School District Organization to approve and establish trustee areas based on Plan I from which District governing Board Members will be elected in a by-trustee area election process.

The following individuals spoke to the Board members regarding this topic: Ms. Jennifer Vaughn-Blakely, Ms. Stephanie Dingman, Ms. Woodie Rucker-Hughes on behalf of the NAACP, Mr. Tom Schultz, Ms. Christina Duran, Mr. Perry Chastain, Mr.

Bob Garcia, Mr. Gilberto Esquivel, Mr. Robert Rubin, Mr. Dennis Lopez, Mr. Paul Chavez, and Mr. Ruben Gomez.

The item was moved by Mrs. Allavie and seconded by Mr. Hunt and the item did not pass by a 2 to 2 vote with Dr. Beaty and Mrs. Cloud dissenting, to adopt Plan J.

The item was moved by Mr. Hunt and seconded by Mrs. Allavie and approved unanimously by members present to table the item until the September 17, 2012, Board of Education meeting and that no additional maps be submitted and that no refinements be made to any of the streets on the existing maps.

E.2 Resolution No. 2012/13-08 – Resolution of the Board of Education of the Riverside Unified School District Approving the Certification of the 2011-2012 Unaudited Financial Reports for All Operating Funds of the District, Establishing Appropriations Due to the Reconciliation of the 2011-2012 Estimated Ending Fund Balances to the 2011-2012 Unaudited Actual Ending Fund Balances Mr. Fine stated that the Board members were being asked to adopt Resolution No. 2012/13-08 to certify the 2011-12 unaudited financial reports as required by Education Code 42100, and establish appropriations for differences between the estimated year-end balances and the unaudited year-end balances and the unaudited year-end balances as required by Education Code 42600.

The item was moved by Dr. Beaty and seconded by Mrs. Allavie and unanimously approved by members present.

#### SECTION F – CONCLUSION

#### F.1 Board Members' Comments

Mr. Hunt stated that he would like the Board members to take into consideration Dr. Murray's comments and perhaps look at the procedure so that the Board can make recommendations for certain pupil services cases. He thanked Dr. Beaty for the 2013 Frank A. Miller Mt. Rubidoux Memorial Park calendar.

Mrs. Allavie gave a big shout out to John W. North High School for their hospitality towards the Jiangmen High School No. 1. She spoke about the diversity in performances and how pleased she was to see the students relating to each other.

Dr. Beaty said that he was not able to attend the event for Gene Hughes at John W. North High School, but he did send a letter of congratulations. He mentioned the schools that he visited on the first day of school, and that the kindergarten classrooms are the most interesting.

Mrs. Cloud mentioned her attendance at the New Employee Welcome on August 22. She said that this Saturday is Tyler Clary Day, and that RUSD will be presenting him with a plaque. She indicated that there is a Leadership Riverside Path of Life dinner also scheduled for Saturday. In closing, Mrs. Cloud thanked Dr. Lewis and his staff for the new projects that are going on throughout the District.

#### F.2 Superintendent's Announcements

Dr. Miller said that the school year is off to a good start, and that we have great staff members making great things happen throughout the District. He mentioned his attendance at the New Employee Welcome, and the John W. North High School

Celebration event. He stated that staff is engaged in working on a grant for Race to the Top (RTTT), and we are hoping for a positive outcome.

# F.3 Next Board Meeting: September 17, 2012

#### ADJOURNMENT

Mrs. Cloud adjourned the Public Session at 8:21 p.m.

Kathy Allavie Clerk Board of Education

#### Board Meeting Agenda September 17, 2012

Topic:	Warrant List No.4
Presented by:	Rita Paris, Account Clerk, Business Services
Responsible Cabinet Member:	Mike Fine, Deputy Superintendent, Business Services and Governmental Relations
Type of Item:	Consent
Short Description:	The payment for the purchase of goods, materials, and services is done in school districts with checks called warrants. Warrant lists are presented to the Board of Education for ratification.

#### **DESCRIPTION OF AGENDA ITEM:**

B-Warrants in excess of \$2,000 issued since last period. Invoices for the claims have been checked and audited by the Business Office. Warrants for the claims have been prepared.

#### **FISCAL IMPACT:** \$ 5,873,169.15

**RECOMMENDATION:** It is recommended that the Board approve the warrants.

ADDITIONAL MATERIAL: Warrant List No. 4 Attached: Yes

# **RIVERSIDE UNIFIED SCHOOL DISTRICT** Commercial Warrant Listing 2012 - 2013

#### September 17, 2012

	B-W	arrants		\$1,999.99 Issued Since Last Period	
Claim	Date	Fund	Warrant	Vendor Name	Claim Amount
GENERAL FUN	D UNRESTRICT	ED 03			
199832	08/13/2012	03	14312470	FOLLETT SOFTWARE	\$85,301.31
199839	08/13/2012	03	14312477	LENOVO (UNITED STATES), INC.	\$3,999.00
199844	08/13/2012	03	14312482	CONSILIANT TECHNOLOGIES	\$13,109.00
199850	08/13/2012	03	14312488	AUDIOMED, INC.	\$2,905.04
199853	08/13/2012	03	14312491	CANON BUSINESS SOLUTIONS, INC., WEST	\$3,062.38
199861	08/13/2012	03	14312499	DATA IMPRESSIONS	\$78,750.00
199864	08/13/2012	03	14312502	CERTICA SOLUTIONS, INC.	\$42,406.00
199900	08/14/2012	03	14313631	SOLARWINDS	\$27,540.00
199915	08/15/2012	03	14314118	NIC PARTNERS CONFIDENTIAL	\$2,954.85
199916	08/15/2012	03	14314119	NIC PARTNERS CONFIDENTIAL	\$2,265.03
199917	08/15/2012	03	14314120	NIC PARTNERS CONFIDENTIAL	\$5,628.78
199918	08/15/2012	03	14314121	NIC PARTNERS CONFIDENTIAL	\$5,807.05
199919	08/15/2012	03	14314122	NIC PARTNERS CONFIDENTIAL	\$5,792.36
199920	08/15/2012	03	14314123	NIC PARTNERS CONFIDENTIAL	\$5,630.45
199921	08/15/2012	03	14314124	NIC PARTNERS CONFIDENTIAL	\$7,634.25
199922	08/15/2012	03	14314125	NIC PARTNERS CONFIDENTIAL	\$7,786.87
199923	08/15/2012	03	14314126	NIC PARTNERS CONFIDENTIAL	\$4,237.29
199924	08/15/2012	03	14314127	NIC PARTNERS CONFIDENTIAL	\$6,697.18
199925	08/15/2012	03	14314128	NIC PARTNERS CONFIDENTIAL	\$5,914.43
199926	08/15/2012	03	14314129	NIC PARTNERS CONFIDENTIAL	\$5,584.70
199927	08/15/2012	03	14314130	NIC PARTNERS CONFIDENTIAL	\$5,139.28
199928	08/15/2012	03	14314131	NIC PARTNERS CONFIDENTIAL	\$4,382.37
199929	08/15/2012	03	14314132	NIC PARTNERS CONFIDENTIAL	\$4,543.05
199930	08/15/2012	03	14314133	GENERAL OUTDOOR ADVERTISING	\$2,500.00
199945	08/15/2012	03	14314148	CORE KNOWLEDGE FOUNDATION	\$2,917.33
199955	08/15/2012	03	14314158	CCS PRESENTATION SYS	\$2,639.88
199998	08/16/2012	03	14315099	HARLAND TECHNOLOGY SERVICES	\$2,171.00
200030	08/16/2012	03	14315131	WAXIE SANITARY SUPPLY	\$17,398.34
200035	08/16/2012	03	14315136	VERNIER SOFTWARE AND TECHNOLOGY, LL	\$6,052.92
200044	08/17/2012	03	14315611	FLINN SCIENTIFIC CO INC	\$19,099.27
200046	08/17/2012	03	14315613	GOPHER SPORT	\$3,617.59
200055	08/17/2012	03	14315622	NIC PARTNERS CONFIDENTIAL	\$11,584.38
200056	08/17/2012	03	14315623	NIC PARTNERS CONFIDENTIAL	\$3,245.17
200057	08/17/2012	03	14315624	NIC PARTNERS CONFIDENTIAL	\$3,337.14
200058	08/17/2012	03	14315625	NIC PARTNERS CONFIDENTIAL	\$4,731.81
200059	08/17/2012	03	14315626	NIC PARTNERS CONFIDENTIAL	\$3,330.98
200060	08/17/2012	03	14315627	NIC PARTNERS CONFIDENTIAL	\$2,857.26
200061	08/17/2012	03	14315628	NIC PARTNERS CONFIDENTIAL	\$4,731.55
200062	08/17/2012	03	14315629	NIC PARTNERS CONFIDENTIAL	\$9,914.83
200066	08/17/2012	03	14315633	AT&T	\$62,423.58
200100	08/20/2012	03	14316299	RIVERSIDE ED. ENRICHMENT FOUNDATION	\$5,010.96

	200101	08/20/2012	03	14316300	RUSD REVOLVING FUND	\$10,134.55
	200103	08/20/2012	03	14316302	URIBE PRINTING	\$9,217.49
	200118	08/20/2012	03	14316317	LENOVO (UNITED STATES), INC.	\$19,595.10
	200128	08/21/2012	03	14317218	WESTERN MUNICIPAL WATER DISTRICT	\$10,637.92
	200146	08/22/2012	03	14318028	SCHOOLWIRES, INC.	\$60,844.00
	200177	08/23/2012	03	14318954	WAXIE SANITARY SUPPLY	\$22,384.99
	200181	08/23/2012	03	14318958	OFFICE MAX	\$5,062.29
	200196	08/24/2012	03	14320270	NATIONAL UNIVERSITY	\$2,610.80
	200197	08/24/2012	03	14320271	NATIONAL UNIVERSITY	\$249,513.46
	200199	08/24/2012	03	14320273	RIVERSIDE, CITY OF	\$16,378.28
	200201	08/24/2012	03	14320275	WESTERN MUNICIPAL WATER DISTRICT	\$7,615.44
					TOTAL FOR FUND 03	\$918,628.98
GE	NERAL FUND	RESTRICTED	<u>06</u>			
	199833	08/13/2012	06	14312471	FREEDOM SCIENTIFIC BLV GROUP, L.L.C	\$4,140.88
	199834	08/13/2012	06	14312472	HEINEMANN	\$7,573.53
	199840	08/13/2012	06	14312478	LENOVO (UNITED STATES), INC.	\$11,797.05
	199852	08/13/2012	06	14312490	APOLLO WOOD RECOVERY, INC.	\$11,603.60
	199891	08/14/2012	06	14313622	AMTECH ELEVATORS	\$2,465.00
	199892	08/14/2012	06	14313623	HOME DEPOT	\$2,149.58
	199944	08/15/2012	06	14314147	CORE KNOWLEDGE FOUNDATION	\$3,254.94
	199964	08/15/2012	06	14314167	CAMBIUM LEARNING, INC.	\$2,435.89
	199966	08/15/2012	06	14314169	APPLE COMPUTER INC-AUSTIN	\$36,189.37
	199969	08/15/2012	06	14314172	APPLE COMPUTER INC-AUSTIN	\$36,189.37
	200047	08/17/2012	06	14315614	GRILLO'S FILTER SALES	\$3,597.58
	200104	08/20/2012	06	14316303	DELTA EDUCATION	\$6,752.05
	200147	08/22/2012	06	14318029	KERN RESOURCE CENTER	\$2,600.00
	200195	08/24/2012	06	14320269	INSTITUTE FOR MULTI-SENSORY EDUCATION	\$31,560.00
	200212	08/24/2012	06	14320286	BONNETT IRRIGATION	\$5,073.70
	200219	08/24/2012	06	14320293	WILSON LANGUAGE TRAINING	\$9,937.79
					TOTAL FOR FUND 06	\$177,320.33
<u>AD</u>	ULT EDUCAT	ON FUND 11				
	199935	08/15/2012	11	14314138	ETS-GED SCORING CENTER	\$5,049.00
					TOTAL FOR FUND 11	\$5,049.00
CA	FETERIA SPE	CIAL REVENU	E FUN			
	199901	08/14/2012	13	14313632	ARROW RESTAURANT EQUIPMENT	\$20,731.10
	199904	08/14/2012	13	14313635	E-Z UP	\$3,296.89
	199906	08/14/2012	13	14313637	HAWTHORNE LIFT SYSTEMS	\$6,137.44
	199909	08/14/2012	13	14313640	HEWLETT PACKARD-STL GOVT. SALES	\$2,651.98
	199910	08/14/2012	13	14313641	HILLCREST FIRE	\$4,364.15
	199911	08/14/2012	13	14313642	HOLLANDIA DAIRY	\$4,206.67
	199975	08/15/2012	13	14314178	GOLD STAR FOODS, INC.	\$26,967.42
	199982	08/15/2012	13	14314185	SUNRISE PRODUCE COMPANY	\$13,798.18
	200082	08/17/2012	13	14315649	GOLD STAR FOODS, INC.	\$13,378.25
	200088	08/17/2012	13	14315654	SUNRISE PRODUCE COMPANY	\$8,719.58
	200094	08/17/2012	13	14315660	SUNRISE PRODUCE COMPANY	\$12,896.56
	200098	08/17/2012	13	14315664	SYSCO LOS ANGELES, INC.	\$7,882.61
	200150	08/22/2012	13	14318032	A & R WHOLESALE DISTRIBUTORS INC	\$12,452.86
	200152	08/22/2012	13	14318034	AMERICAN PAPER AND PLASTICS, INC.	\$3,020.69

200153	08/22/2012	13	14318035	CAMPUS FOODS	\$2,784.59
200156	08/22/2012	13	14318038	GOLD STAR FOODS, INC.	\$37,938.07
200158	08/22/2012	13	14318040	GOLD STAR FOODS, INC.	\$11,155.44
200161	08/22/2012	13	14318043	GOLD STAR FOODS, INC.	\$107,950.38
200163	08/22/2012	13	14318045	HOLLANDIA DAIRY	\$3,293.36
200169	08/22/2012	13	14318051	P & R PAPER SUPPLY	\$12,797.81
				TOTAL FOR FUND 13	\$316,424.03
DEFERRED MA	INTENANCE FU	IND 14			
199962	08/15/2012	14	14314165	COLLINS & AIKMAN FLOORCOVERINGS	\$17,156.71
200144	08/21/2012	14	14317234	WHEELER PAVING	\$214,740.00
200145	08/22/2012	14	14318027	RITE-WAY ROOF CORPORATION	\$75,985.20
200233	08/24/2012	14	14320307	AGRICULTURAL PEST CONTROL SERVICES	\$11,693.70
				TOTAL FOR FUND 14	\$319,575.61
BUILDING FUN	<u>D 21</u>				
199872	08/14/2012	21	14313603	BRAVO CONSTRUCTION SERVICES, INC.	\$60,812.35
199873	08/14/2012	21	14313604	DOJA,INC.	\$15,722.50
199874	08/14/2012	21	14313605	ROADWAY ENGINEERING & CONTRACTING	\$284,985.87
199875	08/14/2012	21	14313606	NUWAY, INC.	\$4,935.49
199878	08/14/2012	21	14313609	ECONO FENCE	\$20,378.93
199887	08/14/2012	21	14313618	INLAND BUILDING COMPANIES	\$64,747.15
199888	08/14/2012	21	14313619	INLAND BUILDING COMPANIES	\$3,407.75
199903	08/14/2012	21	14313634	J. GLENNA CONSTRUCTION INC.	\$5,425.00
199988	08/16/2012	21	14315089	F.E.C. ELECTRIC	\$96,290.66
199989	08/16/2012	21	14315090	F.E.C. ELECTRIC	\$5,067.93
199990	08/16/2012	21	14315091	KCB TOWERS, INC.	\$7,344.26
199994	08/16/2012	21	14315095	VERNE PLUMBING, INC.	\$29,469.00
200001	08/16/2012	21	14315102	WHITEHEAD CONSTRUCTION, INC.	\$33,380.63
200003	08/16/2012	21	14315104	PRO-CRAFT PLUMBING COMPANY INC.	\$126,975.81
200004	08/16/2012	21	14315105	PRO-CRAFT PLUMBING COMPANY INC.	\$6,682.94
200005	08/16/2012	21	14315106	KRETSCHMAR & SMITH, INC.	\$15,323.50
200007	08/16/2012	21	14315108	C. S. LEGACY CONSTRUCTION, INC.	\$290,735.02
200008	08/16/2012	21	14315109	C. S. LEGACY CONSTRUCTION, INC.	\$15,301.84
200012	08/16/2012	21	14315113	CREW, INC.	\$71,250.00
200013	08/16/2012	21	14315114	SOUTHERN CALIFORNIA LANDSCAPING, INC.	\$253,623.88
200014	08/16/2012	21	14315115	SOUTHERN BLEACHER CONSTRUCTION CO.,	\$45,908.75
200018	08/16/2012	21	14315119	RIVER CITY TESTING	\$11,866.50
200020	08/16/2012	21	14315121	RIVER CITY TESTING	\$15,601.23
200022	08/16/2012	21	14315123	INLAND INSPECTIONS & CONSULTING	\$16,736.63
200023	08/16/2012	21	14315124	INLAND INSPECTIONS & CONSULTING	\$14,364.00
200122	08/21/2012	21	14317212	DIVISION OF THE STATE ARCHITECT	\$5,414.61
				TOTAL FOR FUND 21	\$1,521,752.23
SPECIAL RESE	RVE FUND FOR				
199876	08/14/2012	40	14313607	COLUMBIA STEEL, INC.	\$61,171.68
199877	08/14/2012	40	14313608	WB WALTON ELECTRIC	\$32,347.50
199879	08/14/2012	40	14313610	JPI DEVELOPMENT GROUP, INC.	\$39,633.86
199880	08/14/2012	40	14313611	JPI DEVELOPMENT GROUP, INC.	\$2,085.99
199881	08/14/2012	40	14313612	CALIFORNIA COMMERCIAL POOLS, INC.	\$187,949.90
199882	08/14/2012	40	14313613	CALIFORNIA COMMERCIAL POOLS, INC.	\$9,892.10

199992	08/16/2012	40	14315093	NATURE-TECH LANDSCAPING	\$62,527.10
199993	08/16/2012	40	14315094	NATURE-TECH LANDSCAPING	\$3,290.90
200009	08/16/2012	40	14315110	BLEDSOE MASONRY, INC.	\$143,583.00
200010	08/16/2012	40	14315111	BRAVO CONSTRUCTION SERVICES, INC.	\$277,552.46
200011	08/16/2012	40	14315112	A. J. FISTES CORPORATION	\$140,805.77
200015	08/16/2012	40	14315116	WB WALTON ELECTRIC	\$310,308.00
200017	08/16/2012	40	14315118	INLAND INSPECTIONS & CONSULTING	\$14,364.00
200019	08/16/2012	40	14315120	RIVER CITY TESTING	\$15,511.01
				TOTAL FOR FUND 40	\$1,301,023.27
SELF-INSURA	NCE FUND 67				
199968	08/15/2012	67	14314171	COMMUNITY ACTION EMPLOYEE ASSISTANC	\$6,530.00
200067	08/17/2012	67	14315634	UNION BANK OF CALIFORNIA	\$173,303.44
200109	08/20/2012	67	14316308	RUSD WORKER'S COMP TRUST	\$20,835.85
200211	08/24/2012	67	14320285	UNION BANK OF CALIFORNIA	\$194,401.68
200231	08/24/2012	67	14320305	ACTUARIAL & FINANCIAL CONSULTING	\$2,501.00
				TOTAL FOR FUND 67	\$397,571.97
MULTIPLE FUI	ND CODES				
199986	08/16/2012		14315087	C. S. LEGACY CONSTRUCTION, INC.	\$72,081.25
199987	08/16/2012		14315088	C. S. LEGACY CONSTRUCTION, INC.	\$3,793.75
200039	08/16/2012		14315140	OFFICE MAX	\$37,276.29
200040	08/16/2012		14315141	OFFICE MAX	\$10,319.69
200041	08/16/2012		14315142	OFFICE MAX	\$3,791.90
200114	08/20/2012		14316313	ALTURA CREDIT UNION	\$16,831.18
200115	08/20/2012		14316314	ALTURA CREDIT UNION	\$12,266.73
200127	08/21/2012		14317217	RIVERSIDE, CITY OF	\$426,431.05
200178	08/23/2012		14318955	OFFICE MAX	\$25,449.79
200179	08/23/2012		14318956	OFFICE MAX	\$17,007.39
200180	08/23/2012		14318957	OFFICE MAX	\$7,707.43
200182	08/23/2012		14318959	OFFICE MAX	\$3,039.27
200200	08/24/2012		14320274	THE GAS COMPANY	\$4,598.88
200216	08/24/2012		14320290	CDW-G	\$154,221.74
				TOTAL FOR VARIOUS FUND CODES	\$794,816.34
				TOTAL OF WARRANTS OVER \$1,999.99	\$5,752,161.76
				TOTAL OF WARRANTS LINDER \$1 999 99	\$121.007.39

TOTAL OF WARRANTS UNDER \$1,999.99 \$121,007.39 \$5,873,169.15

GRAND TOTAL OF WARRANTS



#### Board Meeting Agenda September 17, 2012

Topic:	Approval of Change Order No. 1 – Purchase Order C6002142 – Bid No. 2011/12-55 – Category 10 – Sheet Metal – Riverside Polytechnic High School Athletic Facilities Master Plan
Presented by:	Jane Jumnongsilp, Purchasing Manager
Responsible Cabinet Member:	Mike Fine, Deputy Superintendent, Business Services and Governmental Relations
Type of Item:	Consent
Short Description:	A change is recommended in the scope of work for the Sheet Metal at the Riverside Polytechnic High School Athletic Facilities Master Plan.

## **DESCRIPTION OF AGENDA ITEM:**

On January 17, 2012, the Board of Education approved Bid No. 2011/12-55 – Category 10 – Sheet Metal – Riverside Polytechnic High School Athletic Facilities Master Plan. The bid was awarded to United Contractors, Inc., and Purchase Order C6002142 was issued in the amount of \$249,950.00.

District staff is requesting a change in the scope of work for Change Order No. 1 to provide a custom color "white" for the metal roofing panels to exactly match the standard color for the metal ceiling panels.

Change Order No. 1, in the amount of \$3,971.12 brings the total amount of the purchase order to \$253,921.12. Funding for this project is fifty percent (50%) from Measure B; eleven percent (11%) from Redevelopment; and thirty-nine percent (39%) from Special Reserve.

**FISCAL IMPACT:** Change order value of \$3,971.12 is included in the budget for this project.

**RECOMMENDATION:** It is recommended that the Board of Education approve Change Order No. 1, in the amount of \$3,971.12 to United Contractors, Inc. – Purchase Order C6002142, bringing the new total amount of the purchase order to \$253,921.12.

**ADDITIONAL MATERIAL:** Request for Change Order No. 1 – Category 10 – Sheet Metal – Riverside Polytechnic High School Athletic Facilities Master Plan.

Attached: Yes

# Architects

Distribution to OWNER ARCHITECT CONTRACTO	•	FIELD II IOR II DSA II	
PROJECT:	Poly High School Aquatic Center 5450 Victoria Avenue	CHANGE ORDER NO: 08-1	0-01
	Riverside, CA 92506	DATE: August 8, 2012	
TO:	United Contractors 334 West Oak Street	PROJECT NO: 3152130	
	San Bernardino, CA 92401	DSA APPL # 04-11176 FILE#: 33-H9	6

#### You are directed to make the following changes in this Contract:

Not valid until signed by both the Owner and Architect. Signature of the Contractor indicates his agreement herewith, including any adjustment in the Contract Sum or Contract Time.

The original Contract Sum\$	249,950.00
Net change by previously authorized Change Orders\$	0.00
The Contract Sum prior to this Change Order was\$	249,950.00
The Contract Sum will be increased by this Change Order\$	3,971.12
The new Contract Sum including this Change Order will be	253,921.12
The Contract Time will be changed by [0] Days.	

The Date of Completion as of the date of this Change Order therefore is: April 3, 2013

ARCHITECT
HMC Architects 3546 Concours Street Ontario, CA 9176A R CHIT CA PERCHIT
No. C-28195
By OF THE STATE
Date 8.11. KE OF CALLED

#### CONTRACTOR

United Contractors 334 West Oak Street San Bernardino, CA 92401

Βv

Vate 8.20-12

Authorized: OWNER

**Riverside Unified School District** Post Office Box 2800 Riverside, CA 92516

2	Ву
	Date

ITEM CO-08.1:

Provide a custom color "white" for the metal roofing panels to exactly match the standard color for the metal ceiling panels.

Justification:

Metal roof panels to match same color as ceiling panels. Ceiling panels and roof panels by different manufacturers.

Requested By:

**TOTAL CHANGE ORDER** \$ 3,971.12

ADD

Architect.

\$ 3,971.12



#### Board Meeting Agenda September 17, 2012

Topic:	Approval of Change Order No. 1 – Purchase Order C6002218 – Bid No. 2011/12-49 – Category 1 – Earthwork – Riverside Polytechnic High School Athletic Facilities Master Plan
Presented by:	Jane Jumnongsilp, Purchasing Manager
Responsible Cabinet Member:	Mike Fine, Deputy Superintendent, Business Services and Governmental Relations
Type of Item:	Consent
Short Description:	A change is recommended in the scope of work for the Earthwork at the Riverside Polytechnic High School Athletic Facilities Master Plan.

# **DESCRIPTION OF AGENDA ITEM:**

On January 17, 2012, the Board of Education approved Bid No. 2011/12-49 – Category 1 – Earthwork – Riverside Polytechnic High School Athletic Facilities Master Plan. The bid was awarded to Southern California Grading, Inc., and Purchase Order C6002218 was issued in the amount of \$199,340.00.

District staff is requesting a change in the scope of work for Change Order No. 1 to (1) remove existing 3" high concrete masonry wall and footing to accommodate new irrigation and planting; (2) remove existing trees at the slope behind the bleachers to allow for new slope construction.

Change Order No. 1, in the amount of \$5,050.23 brings the total amount of the purchase order to \$204,390.23. Funding for this project is fifty percent (50%) from Measure B; eleven percent (11%) from Redevelopment; and thirty-nine percent (39%) from Special Reserve.

FISCAL IMPACT: Change order value of \$5,050.23 is included in the budget for this project.

**RECOMMENDATION:** It is recommended that the Board of Education approve Change Order No. 1, in the amount of \$5,050.23 to Southern California Grading, Inc. – Purchase Order C6002218, bringing the new total amount of the purchase order to \$204,390.23.

**ADDITIONAL MATERIAL:** Request for Change Order No. 1 – Category 1 – Earthwork – Riverside Polytechnic High School Athletic Facilities Master Plan.

Attached: Yes

# **HMC** Architects

\_ . . . . . .

Distribution to OWNER ARCHITECT CONTRACTO	1	FIELD IOR DSA I	
PROJECT:	Poly High School Aquatic Center	CHANGE ORDER NO: 07-01-01	
	5450 Victoria Avenue Riverside, CA 92506	DATE: July 19, 2012	
TO:	Southern California Grading, Inc. 16291 Construction Circle East	PROJECT NO: 3152130	
	Irvine, CA 92606	DSA APPL # 04-111766 FILE#: 33-H9	

You are directed to make the following changes in this Contract:

Not valid until signed by both the Owner and Architect. Signature of the Contractor indicates his agreement herewith, including any adjustment in the Contract Sum or Contract Time.

The original Contract Sum\$	199,340.00
Net change by previously authorized Change Orders\$	0.00
The Contract Sum prior to this Change Order was\$	199,340.00
The Contract Sum will be increased by this Change Order\$	5,050.23
The new Contract Sum including this Change Order will be\$	204,390.23
The Contract Time will be changed by [0] Days.	

The Date of Completion as of the date of this Change Order therefore is: April 3, 2013

ARCHITECT	CONTRACTOR	OWNER
HMC Architects 3546 Concours Street Ontario, CA 912 04 AR CANA No. C-28195 By OF CALIFORD	Southern California Grading, Inc. 16291 Construction Circle East Irvine, CA 92606 By By Date 3-16-20/2	Riverside Unified School District Post Office Box 2800 Riverside, CA 92516 By

ITEM CO-07.1:

Sawut and remove existing 3" high CMU wall and footing at northeast corner of student parking lot to accommodate new irrigation and planting.

Authorizodi

Justification:

Section of wall was not removed by Phase I demo contractor and footing in now exposed to view.

ADD \$1,766.40

Change Order No. 07-01-01 Poly High School Aquatic Center July 19, 2012

#### ITEM CO-07.2:

Remove (4) existing trees at slope behind bleachers to allow for slope construction.

Justification:

Slab was installed without design team's knowledge and impacts contract documents. Trees are unable to remain with new slope construction.

ADD \$ 3,283.83

TOTAL CHANGE ORDER \$ 5,050.23



#### Board Meeting Agenda September 17, 2012

Торіс:	Approval of Change Order No. 1 – Purchase Order C6002273 – Bid No. 2011/12-65 – Category 26 – Stadium Track and Field – Riverside Polytechnic High School Athletic Facilities Master Plan
Presented by:	Jane Jumnongsilp, Purchasing Manager
Responsible Cabinet Member:	Mike Fine, Deputy Superintendent, Business Services and Governmental Relations
Type of Item:	Consent
Short Description:	A change is recommended in the scope of work for the Stadium Track and Field at the Riverside Polytechnic High School Athletic Facilities Master Plan.

#### **DESCRIPTION OF AGENDA ITEM:**

On March 5, 2012, the Board of Education approved Bid No. 2011/12-65 – Category 26 – Stadium Track and Field – Riverside Polytechnic High School Athletic Facilities Master Plan. The bid was awarded to C. S. Legacy Construction, Inc., and Purchase Order C6002273 was issued in the amount of \$1,223,924.

District staff is requesting a change in the scope of work for Change Order No. 1 to (1) revise the retaining wall at the main entrance walkway to provide for future signage; (2) revise the access drive aisle to a fifteen foot width in lieu of a twenty foot width and add an additional catch basin and storm drain; and (3) revise the reinforced concrete pipe (RCP) to high density polyurethane pipe (HDPE) for value engineering.

Change Order No. 1, in the amount of \$3,289.67 brings the total amount of the purchase order to \$1,227,213.67. Funding for this project is fifty percent (50%) from Measure B; eleven percent (11%) from Redevelopment; and thirty-nine percent (39%) from Special Reserve.

**FISCAL IMPACT:** Change order value of \$3,289.67 is included in the budget for this project.

**RECOMMENDATION:** It is recommended that the Board of Education approve Change Order No. 1, in the amount of \$3,289.67 to C.S. Legacy Construction, Inc. – Purchase Order C6002273, bringing the new total amount of the purchase order to \$1,227,213.67.

**ADDITIONAL MATERIAL:** Request for Change Order No. 1 – Category 26 – Stadium Track and Field - Poly High School Athletic Facilities Master Plan.

Attached: Yes

# **A**CArchitects

Distribution to OWNER ARCHITECT CONTRACTO		FIELD IOR IDSA I	
PROJECT:	Poly High School Aquatic Center 5450 Victoria Avenue	CHANGE ORDER NO: 09-26-01	
	Riverside, CA 92506	DATE: August 8, 2012	
TO:	C.S. Legacy Construction, Inc.	PROJECT NO: 3152130	
	13263 Yorba Avenue Chino, CA 91710	DSA APPL # 04-111766	

#### You are directed to make the following changes in this Contract:

Not valid until signed by both the Owner and Architect. Signature of the Contractor indicates his agreement herewith, including any adjustment in the Contract Sum or Contract Time.

The original Contract Sum\$	1,223,924.00
Net change by previously authorized Change Orders\$	0.00
The Contract Sum prior to this Change Order was\$	1,223,924.00
The Contract Sum will be increased by this Change Order\$	3,289.67
The new Contract Sum including this Change Order will be	1,227,213.67
The Contract Time will be changed by [0] Days.	

The Date of Completion as of the date of this Change Order therefore is: April 3, 2013

ARCHITECT	
HMC Architects 3546 Concours Street Ontario, CA 91764 CED ARCK	C.S. Leg 13263 Y Chino, C
By	By Date

#### ACTOR

acy Construction, Inc. orba Avenue A 91710

Authorized: OWNER

FILE#: 33-H9

**Riverside Unified School District** Post Office Box 2800 Riverside, CA 92516

Ву
Date

#### ITEM CO-09.1: Reference Drawings CD-10.01 thru CD-10.03: Revise retaining wall at track and field near main entrance walkway as shown on attached drawings. Relocate drinking fountain from location shown in Addendum #2 to new location shown on CD-10.01. Provides for future dedication signage of track and field Justification: **Requested By:** Owner. ADD \$ 2,578.53

Change Order No. 09-26-01 Poly High School Aquatic Center August 8, 2012

ITEM CO-09.2:	Revise access drive aisle at stadium to 15' wide in lieu of 20'. Add additional catch basin and storm drain piping to capture additional water in grass area created by reduced access drive aisle.			
Justification:	Existing building was within over-ex limits of original proposed retaining wall.			
Requested By:	Contractor.	ADD	\$ 1,711.14	
ITEM CO-09.3:	Revise 15" cap RCP pipe at stadium to HDPE pipe.			
Justification:	Value engineering item.			
Requested By:	Architect.	DEDUCT	(\$ 1,000.00)	
	TOTAL CHAN	IGE ORDER	\$ 3,289.67	



#### Board Meeting Agenda September 17, 2012

Topic:	Notice of Completion – Purchase Order C6002218 – Bid No. 2011/12-49 – Category 1 – Earthwork – Riverside Polytechnic High School Athletic Facilities Master Plan
Presented by:	Jane Jumnongsilp, Purchasing Manager
Responsible Cabinet Member:	Mike Fine, Deputy Superintendent, Business Services and Governmental Relations
Type of Item:	Consent
Short Description:	A Notice of Completion is recommended for the Earthwork category at the Riverside Polytechnic High School Athletic Facilities Master Plan.

# **DESCRIPTION OF AGENDA ITEM:**

On January 17, 2012, the Board of Education approved Bid No. 2011/12-49 – Category 1 – Earthwork – Riverside Polytechnic High School Athletic Facilities Master Plan. The bid was awarded to Southern California Grading, Inc., and Purchase Order C6002218 was issued in the amount of \$199,340.00. One subsequent change order was approved for \$5,050.23, bringing the total of the purchase order to \$204,390.23.

The scope of work for this project was to provide the Earthwork at the Riverside Polytechnic High School Athletic Facilities Master Plan.

District staff, architect, and inspector of record have reviewed the project, deemed the project complete, and a notice of completion is now being requested.

Funding for this project is fifty percent (50%) from Measure B; eleven percent (11%) from Redevelopment; and thirty-nine percent (39%) from Special Reserve.

FISCAL IMPACT: None

**RECOMMENDATION:** It is recommended that the Board of Education direct that a Notice of Completion be filed for Southern California Grading, Inc. – Purchase Order C6002218, for a total of \$204,390.23.

**ADDITIONAL MATERIAL:** Notice of Completion – Category 1 – Earthwork – Riverside Polytechnic High School Athletic Facilities Master Plan.

Attached: Yes



1701 South Bon View Avenue Suite 104, Ontario, CA 91761

Telephone No. 909-947-3768 FAX 909-947-3823

# NOTICE OF COMPLETION REQUEST

Date:	August 20, 2012
То:	Laurie O'Brien Riverside Unified School District
From:	Neff Construction, Inc.
Project:	Poly H.S. Field Upgrades & Pool
Contractor:	<b>Southern California Grading, Inc.</b> 16291 Construction Circle East Irvine, CA 92606
Bid #:	2010/11-11
Category # / Title	01 - Earthwork
PO#:	C-6002218
Original Contract Amount:	\$199,340.00
Total # of Change Orders:	1
Total \$ of Change Orders:	\$5,050.23
New Contract Amount:	\$204,390.23
Date of Completion:	September 17, 2012
Requested Board Meeting:	September 17, 2012

The Contractor has completed their contractual obligation to the Riverside Unified School District. All Field Work has been performed, all Closeout Items have been submitted and all Change Orders have been approved.

Signed:



#### Board Meeting Agenda September 17, 2012

Topic:	Donation of E-Waste Equipment
Presented by:	John Schreck, Manager, Publications
Responsible Cabinet Member:	Mike Fine, Deputy Superintendent, Business Services and Governmental Relations
Type of Item:	Consent
Short Description:	From time to time, the District needs to dispose of items that are surplus or obsolete. As an alternative, some items may be donated. Approval is requested for the disposal of surplus items otherwise constituting E-Waste (electronic waste) through donation to a charitable organization.

# **DESCRIPTION OF AGENDA ITEM:**

Electronic equipment becomes obsolete and surplus after extensive use and or failure which may not be economically repaired. Items in this condition must be disposed of in accordance with District Policy, California Education Code and environmental regulations designed to protect from electronic waste (e-waste). As an alternative to traditional disposal, and depending on the declared value of the item, some items may be donated. California Education Code Section 17546 (c) provides that if a governing board, "by unanimous vote of those members present, finds that the property is of insufficient value to defray the costs of arranging a sale, the property may be donated to a charitable organization deemed appropriate by the board, or it may be disposed of in the local public dump". Given the environmental regulations associated to the disposition of electronic equipment, disposal in the public dump is not an option, and other disposal methods are costly.

The District partners with SmartRiverside and their Digital Inclusion Program (a charitable organization) to help provide low income students and their families with computers that they otherwise could not afford. Additionally, SmartRiverside is a state certified e-waste collection facility.

The electronic equipment on the attached list has been withdrawn from various sites and declared surplus/e-waste. Typically the items are considered surplus when they either become uneconomical to repair or obsolete for classroom usage.

## FISCAL IMPACT: None

**RECOMMENDATION:** It is recommended that the Board of Education 1) find and declare that the electronic equipment on the attached list is surplus and of insufficient value to defray the costs of arranging a sale, and 2) authorize staff to dispose of these items per District policy and California Education Code by donating such to SmartRiverside to be used in their Digital Inclusion Program.

#### ADDITIONAL MATERIAL: E-Waste List

Attached: Yes

	laneous E-Was	ste Items			
Item				Item	
Num.	RUSD #	Serial Num.	Description	Condition	Site No
1	79408	0015543155	CPU	Discard	350
2	79395	0015543122	CPU	Discard	350
3	75277	0012829059	CPU	Discard	350
4	79041	0015496690	CPU	Discard	350
5	79396	0015543144	CPU	Discard	350
6	79272	0015543174	CPU	Discard	350
7	79233	0015543188	CPU	Discard	350
8	81019	001701175	CPU	Discard	350
9	79234	0015543128	CPU	Discard	350
10	N/A	US91313720	CPU	Discard	133
11	N/A	US91257318	CPU	Discard	133
12	N/A	US91363179	CPU	Discard	133
13	N/A	US91257559	CPU	Discard	133
14	N/A	US90915141	CPU	Discard	133
15	N/A	US91204982	CPU	Discard	133
16	N/A	US91363275	CPU	Discard	133
17	N/A	US91254196	CPU	Discard	133
18	N/A	US81815347	CPU	Discard	133
19	N/A	US91363222	CPU	Discard	133
20	N/A	US91257277	CPU	Discard	133
21	N/A	US90907068	CPU	Discard	133
22	N/A	US91254253	CPU	Discard	133
23	N/A	US91313014	CPU	Discard	133
24	N/A	0022866700	CPU	Discard	280
25	N/A	0022055529	CPU	Discard	280
26	N/A	0026482275	CPU	Discard	280
27	N/A	0026482271	CPU	Discard	280
28	N/A	0026482276	CPU	Discard	280
29	N/A	0026705222	CPU	Discard	280
30	N/A	0022055505	CPU	Discard	280
31	N/A	0024303608	CPU	Discard	280
32	N/A	0025270385	CPU	Discard	280
33	N/A	0013641018	CPU	Discard	280
34	N/A	0024303612	CPU	Discard	280
35	N/A	0024303606	CPU	Discard	280
36	N/A	0013842632	CPU	Discard	280
37	N/A	0014301954	CPU	Discard	280
38	N/A	0024303601	CPU	Discard	280
39	N/A	0022055501	CPU	Discard	280

	laneous E-Was	ste Items		-	
Item				Item	
Num.	RUSD #	Serial Num.	Description	Condition	Site No
40	N/A	0024303595	CPU	Discard	280
41	N/A	0022236899	CPU	Discard	280
42	N/A	0024303615	CPU	Discard	280
43	N/A	0015543076	CPU	Discard	280
44	N/A	0024303613	CPU	Discard	280
45	N/A	0010652049	CPU	Discard	280
46	N/A	0026482272	CPU	Discard	280
47	N/A	0026705223	CPU	Discard	280
48	N/A	0024303610	CPU	Discard	280
49	N/A	0024303614	CPU	Discard	280
50	N/A	0014666416	CPU	Discard	280
51	N/A	0013842635	CPU	Discard	280
52	N/A	0024303609	CPU	Discard	280
53	N/A	0026292761	CPU	Discard	280
54	N/A	0022055502	CPU	Discard	280
55	N/A	0026292755	CPU	Discard	280
56	74232	N/A	CPU	Discard	280
57	80788	N/A	CPU	Discard	280
58	82270	N/A	CPU	Discard	280
59	76367	N/A	CPU	Discard	280
60	82279	N/A	CPU	Discard	280
61	82239	N/A	CPU	Discard	280
62	9346	N/A	CPU	Discard	280
63	N/A	US91313098	CPU	Discard	280
64	N/A	US91312896	CPU	Discard	280
65	N/A	US91313669	CPU	Discard	280
66	N/A	US193133238	CPU	Discard	280
67	N/A	US91572212	CPU	Discard	280
68	N/A	0016616056	CPU	Discard	280
69	86479	0025531714	CPU	Discard	640
70	070284	0036623808	CPU	Discard	640
71	106085	0040348626	CPU	Discard	640
72	N/A	0036733859	CPU	Discard	640
73	86479	0025531714	CPU	Discard	640
74	N/A	0034980688	CPU	Discard	640
75	102485	0036956211	CPU	Discard	640
76	070185	0035351583	CPU	Discard	640
77	94668	0033066683	CPU	Discard	640
78	80995	0017039703	CPU	Discard	640

Miscel	laneous E-Wa	ste Items			
Item				Item	
Num.	RUSD #	Serial Num.	Description	Condition	Site No.
79	84113	0022338900	CPU	Discard	640
80	80742	0016729440	CPU	Discard	640
81	N/A	TL819A502002830	Monitor	Discard	350
82	N/A	5160U72802429	Monitor	Discard	350
83	79493	15017A235774	Monitor	Discard	350
84	N/A	THTDE65418	Monitor	Discard	350
85	79514	15017A235720	Monitor	Discard	350
86	N/A	CNR338082H	Monitor	Discard	350
87	N/A	MY08G157	Monitor	Discard	350
88	79573	15017A231788	Monitor	Discard	350
89	79582	15017A231779	Monitor	Discard	350
90	N/A	TL819A502003575	Monitor	Discard	350
91	79459	15017A232010	Monitor	Discard	350
92	N/A	204044129	Monitor	Discard	350
93	73248	15009A558654	Monitor	Discard	350
94	N/A	MX91447916	Monitor	Discard	133
95	N/A	MX90317729	Monitor	Discard	133
96	N/A	MX90424008	Monitor	Discard	133
97	N/A	NU17026039425	Monitor	Discard	133
98	N/A	MX91869590	Monitor	Discard	133
99	N/A	MX90421219	Monitor	Discard	133
100	N/A	MDE2K8102167	Monitor	Discard	133
101	N/A	MX90421325	Monitor	Discard	133
102	N/A	KR85310742	Monitor	Discard	133
103	N/A	MX90206261	Monitor	Discard	133
104	N/A	MX90636675	Monitor	Discard	133
105	N/A	MX91976132	Monitor	Discard	133
106	N/A	MX90531660	Monitor	Discard	133
107	N/A	MUL7007A0096044	Monitor	Discard	133
108	N/A	TL819A408013112	Monitor	Discard	133
109	N/A	KR80714299	Monitor	Discard	133
110	10521	N/A	Monitor	Discard	280
111	10524	N/A	Monitor	Discard	280
112	80845	N/A	Monitor	Discard	280
113	N/A	7004665	Monitor	Discard	640
114	N/A	CNWBD42148	Printer	Discard	350
115	78846	MY93D111CC	Printer	Discard	350
116	78585	MY92B15103	Printer	Discard	350
117	88794	U6060F3J137488	Printer	Discard	350

Miscel	laneous E-Was	ste Items			
Item				Item	
Num.	RUSD #	Serial Num.	Description	Condition	Site No.
118	105918	N/A	Printer	Discard	350
119	86004	USGNH11078	Printer	Discard	350
120	105688	CNBJM49457	Printer	Discard	350
121	90914	CNDC52S1F9	Printer	Discard	350
122	N/A	KT44131433	Printer	Discard	350
123	91315	CNDC52S1BT	Printer	Discard	350
124	105690	CNBJM49454	Printer	Discard	350
125	107998	CNRCGB10F8	Printer	Discard	350
126	N/A	CNDC52S1DH	Printer	Discard	350
127	N/A	CNDC52S1F9	Printer	Discard	350
128	105705	CNBJL49640	Printer	Discard	350
129	105707	CNBJL49036	Printer	Discard	350
130	108993	N/A	Printer	Discard	280
131	88815	N/A	Printer	Discard	280
132	81059	N/A	Printer	Discard	280
133	N/A	52322360142	Printer	Discard	280
134	N/A	CN46LB10JJ	Printer	Discard	280
135	N/A	MY438201CK	Printer	Discard	280
136	N/A	UYP70754	Printer	Discard	280
137	103174	N/A	Scanner	Discard	350
138	2029	N/A	Television	Discard	280
139	10474	N/A	Television	Discard	280
140	095569	N/A	VCR	Discard	280

### Board Meeting Agenda September 17, 2012

Topic:	Resolution No. 2012/13-12 – Resolution of the Board of Education of the Riverside Unified School District Certifying the 2012/13 Operations Application for the K-3 Class Size Reduction Program
Presented by:	Annette Alvarez, Fiscal Services Manager
Responsible Cabinet Member:	Mike Fine, Deputy Superintendent, Business Services and Governmental Relations
Type of Item:	Consent
Short Description:	As a condition of applying for and receiving funds under the K-3 Class Size Reduction Program, the Board of Education is being asked to adopt a resolution certifying the 2012/2013 Operations Application for the K-3 Class Size Reduction Program.

### **DESCRIPTION OF AGENDA ITEM:**

Pursuant to California Education Code Section 52120, as a condition of applying for and receiving funds under the K-3 Class Size Reduction Program, the Governing Board of a district shall certify the 2012/2013 Operations Application for the K-3 Class Size Reduction Program.

The Riverside Unified School District intends to participate in the 2012/2013 K-3 Class Size Reduction Program at a lower level as reported on the 2011/2012 Form J-7CSR (but capped at the number of classes reported on the 2008-09 Operations Application). The February 2013 apportionment will therefore be based on the information reported on page three of this application.

The total number of classes identified as classes participating in the K-3 CSR Program will not exceed the total number of classes (468) identified on the 2008/2009 Operations Application.

**FISCAL IMPACT:** The Class Size Reduction funding calculations submitted in the application are for planning purposes only. The calculation of final entitlements will be based on actual enrollment data submitted on the Form J-7CSR (May 2013).

**RECOMMENDATION:** It is recommended that the Board of Education adopt Resolution No. 2012/13-12 - Resolution of the Board of Education of the Riverside Unified School District Certifying the 2012/2013 Operations Application for the K-3 Class Size Reduction Program.

**ADDITIONAL MATERIAL:** Resolution No. 2012/13-12, and the 2012/2013 Operations Application for the K-3 Class Size Reduction Program

Attached: Yes

### **RIVERSIDE UNIFIED SCHOOL DISTRICT**

### **RESOLUTION NO. 2012/13-12**

### RESOLUTION OF THE BOARD OF EDUCATION OF THE RIVERSIDE UNIFIED SCHOOL DISTRICT CERTIFYING THE 2012/2013 OPERATIONS APPLICATION FOR THE K-3 CLASS SIZE REDUCTION PROGRAM

**WHEREAS,** except as otherwise provided by Education Code Section 52123, any school district that maintains any kindergarten or any of grades 1 to 3, inclusive, may apply to the Superintendent of Public Instruction for an apportionment to implement a class size reduction program in that school district in grades kindergarten through third; and,

**WHEREAS,** pursuant to Education Code Section 52120, the Governing Board of the District shall certify the 2012/2013 Operations Application for the K-3 Class Size Reduction Program;

**NOW, THEREFORE, BE IT RESOLVED,** that the Board of Education intends to participate in the 2012/2013 K-3 Class Size Reduction Program at a lower level than what was reported on the 2011/2012 Form J-7CSR Report;

**AND BE IT FURTHER RESOLVED** that the Board of Education certifies the 2012/2013 Operations Application for the K-3 Class Size Reduction Program.

**PASSED AND ADOPTED** by the Board of Education of the Riverside Unified School District at its regular meeting held on September 17, 2012 by the following vote:

AYES:

NOES:

ABSTAIN:

ABSENT:

Kathy Y. Allavie, Clerk Board of Education

Dated:\_\_\_\_\_

### 2012–13 Operations Application K-3 Class Size Reduction Program

							District Code	Charter School Code*
County	RI	/ERSIDE				33	6 7 2 1 5	
District	District RIVERSIDE UNIFIED SCHOOL DISTRICT		*For u entity. includ	Do not subm	11 2 0	dependent of their authorizing for charter schools that were 9 through 2011–12		
Contact P	erso	MICHAEL H. FINE			Title	DEPUTY	SUPERINTENDEN	IT, BUSINESS SERVICE
Address	338	BO FOURTEENTH STRE	EET		City, 2	Zip Code	RIVERSIDE, CA 9	2501
Telephon	e	951-788-7135	Ext.	80423	E-ma	il Address	mfine@rusd.k12.ca	a.us

#### Certifications

As a condition of applying for and receiving funds under the Kindergarten and Grades One through Three Class Size Reduction (K-3 CSR) Program, commencing with California *Education Code (EC)* Section 52120, the Governing Board of the above named school district or charter school (applicant) certifies that the statements below are true and accurate, and are evidenced by a Board Resolution or entry in the Board meeting minutes. Please do not submit the Resolution or minutes to the California Department of Education (CDE):

- The number of classes participating in Option One and Option Two is identified and the total number of classes does not exceed the total number of classes identified on the 2008–09 Operations Application. [EC Section 52123(a), 52124.3(b), Title 5 California Code of Regulations Section 15103]
- 2. The pupil counts reported do not include special education pupils enrolled in special day classes full time, pupils enrolled in independent study, or charter school pupils enrolled in a home study program. [EC Section 52123(b)]
- 3. A certificated teacher has been hired by the applicant and is providing direct instructional services to each class participating in the K-3 CSR Program. [EC Section 52123(c)]
- 4. The applicant will provide a staff development program for any teacher who will participate for the first time in the K-3 CSR Program as specified in Certification #3. Appropriate training to maximize the education advantages of class size reduction will be provided to such teachers. This training shall include, but not be limited to, methods for providing each of the following: (1) individualized instruction, (2) effective teaching, including classroom management in smaller classes, (3) identifying and responding to pupil needs, and (4) opportunities to build on the individual strengths of pupils. [EC sections 52123(d), 52127]
- 5. The applicant will collect and maintain data required by the State Superintendent of Public Instruction for evaluation of the K-3 CSR Program. The data shall include, but not be limited to, individual test scores or other records of pupil achievement. Any data collected will be protected in a manner that will not permit the personal identification of any pupil or parent. [EC section 52123(e)]
- 6. Each class participating in the K-3 CSR Program is housed in either a separate, self-contained classroom or the space provided for each participating class for each grade level at that schoolsite is of a square footage per pupil enrolled in each class that is not less than the average square footage per pupil enrolled in those grade levels at that schoolsite in the 1995–96 school year. [*EC* section 52123(f)]
- 7. Priority for reducing class size or claiming reduced funding for classes exceeding 20.44 pupils is in accordance with the following grade level implementation requirements at each schoolsite:
  - If only one grade level is reduced/claimed, the grade level will be 1st grade.
  - If two grade levels are reduced/claimed, the grade levels will be 1st and 2nd grades.
  - If three or four grade levels are reduced/claimed, the grade levels will be 1st and 2nd and then any combination of kindergarten and/or 3rd grade.
- 8. The K-3 CSR Program has been implemented in the current year. A district is considered to have implemented the program even if it claims reduced funding for all eligible classes.
- 9. The applicant will submit final enrollment counts on the Form J-7CSR to the CDE by May 10, 2013.

#### Signature

I hereby certify that, to the best of my knowledge, this application is true and correct and is in compliance with state law and regulations of the California Department of Education and the State Board of Education. The Governing Board of the above named school district or charter school has authorized me to sign this application on its behalf.

Richard L. Miller, Ph.D. Printed Name

### 2012–13 Operations Application K-3 Class Size Reduction Program

		County and District Code	Charter School Code*
		3 3 6 7 2 1 5	
County	RIVERSIDE		
<b>D</b> : <i>i</i> : <i>i</i>			
District	RIVERSIDE UNIFIED SCHOOL DISTRICT	Charter School*	
		*For use only by charter schools applying	
		entity. Do not submit a separate application	
		included in their authorizing entity's 2008-	-09 through 2011–12
		applications.	

### Intended Level of Program Participation in 2012–13

Check the appropriate box below and, as noted, submit the required pages of the Operations Application to the CDE. This information is for planning purposes and to continue the flow of funds. The calculation of final entitlements will be based on actual enrollment data submitted on the Form J-7CSR. For more information, please see the Application Instructions.

> The district/charter school intends to participate in the 2012–13 K-3 CSR Program at the same level (number and size of classes) as reported on the 2011–12 Form J-7CSR. The February 2013 apportionment will therefore be based on the district/charter school's 2011–12 final entitlement. If this box is checked, complete and submit only pages 1 and 2 of this application to the CDE.

The district/charter school intends to participate in the 2012–13 K-3 CSR Program at a higher or lower level than what was claimed on the 2011–12 Form J-7CSR (but capped at the number of classes reported on the 2008–09 Operations Application). The February 2013 apportionment will therefore be based on the information reported on page 3 of this application. If this box is checked, complete and submit pages 1 through 3 of this application to the CDE.

3.

1.

2.

The district/charter school does not intend to participate in the 2012–13 K-3 CSR Program at either full or reduced funding. If this box is checked, complete and submit only this page of the application to the CDE. A signature below is necessary only if the district/charter school is not participating in the 2012–13 K-3 CSR Program.

Printed Name

Richard L. Miller, Ph.D.

Signature of District Superintendent or
Charter School Chief Administrative Officer
17-Sep-12

Date

Mail the required pages of this application by September 25, 2012 (postmark) to:

### 2012–13 Operations Application K-3 Class Size Reduction Program

County	RIVERSIDE
--------	-----------

District RIVERSIDE UNIFIED SCHOOL DISTRICT

3 3 6 7 2 1 5

Charter School\*

County and District Code

\*For use only by charter schools applying independent of their authorizing entity. Do not submit a separate application for charter schools that were included in their authorizing entity's 2008–09 through 2011–12 applications.

### Calculation of Provisional Funding for 2012–13 (February 2013 payment)

These calculations are for planning purposes and to continue the flow of funds. The calculation of final entitlements will be based on actual enrollment data submitted on the Form J-7CSR.

	1	2	3	4	5
	Class Size	Number of Classes	Number of Enrolled Pupils	2012–13 Funding Level	Estimated Allocation
Opt	tion One				
а	20.44 pupils or fewer			\$1,071	\$0
b	20.45 to 21.44			95%	\$0
с	21.45 to 22.44			90%	\$0
d	22.45 to 22.94			85%	\$0
е	22.95 to 24.94	122	2,938	80%	\$2,090,592
f	24.95 pupils or greater	289	8,635	70%	\$4,333,266
g	Subtotal, Option 1	411	11,573		\$6,423,858
Opt	tion Two				
h	20.44 pupils or fewer			\$535	\$0
i	20.45 to 21.44			95%	\$0
j	21.45 to 22.44			90%	\$0
k	22.45 to 22.94			85%	\$0
Ι	22.95 to 24.94			80%	\$0
m	24.95 pupils or greater			70%	\$0
n	Subtotal, Option 2	0	0		\$0
ο	Grand Totals* Option 1 + Option 2	411	11,573		\$6,423,858

\*The total number of classes reported on the application may not exceed the total number of classes reported on the 2008–09 Operations Application.

# Complete this page only if box 2 on page 2 was checked. Mail the entire 3-page application by September 25, 2012 (postmark) to:

Charter School Code\*



### Board Meeting Agenda September 17, 2012

Topic:	Resolution No. 2012/13-14 – Resolution of the Board of Education of the Riverside Unified School District to Authorize the Establishment and Maintenance of Site Revolving Cash Funds
Presented by:	Brenda Hofer, Accountant
Responsible Cabinet Member:	Mike Fine, Deputy Superintendent, Business Services and Governmental Relations
Type of Item:	Consent
Short Description:	Establish and maintain site revolving cash funds.

### **DESCRIPTION OF AGENDA ITEM:**

California Education Code Section 42800 provides that the governing board of any school district may establish a revolving cash fund for use by school principals and other administrative officials. Such funds are limited to three (3) percent of the annual instructional materials budget. Site revolving cash funds (or petty cash or imprest accounts) are commonplace at District schools and departments in amounts that range between \$100 and \$400. The attached resolution will be updated as staff changes necessitate or at least annually in order to maintain a current authorization and awareness.

### FISCAL IMPACT: \$0.00

**RECOMMENDATION:** It is recommended that the Board of Education adopt Resolution No. 2012/13-14 – Resolution Authorizing the Establishment and Maintenance of Site Revolving Cash Funds.

### ADDITIONAL MATERIAL: Resolution No. 2012/13-14

Attached: Yes

### **RIVERSIDE UNIFIED SCHOOL DISTRICT**

### **Resolution No. 2012/13-14**

### RESOLUTION OF THE BOARD OF EDUCATION OF THE RIVERSIDE UNIFIED SCHOOL DISTRICT TO AUTHORIZE THE ESTABLISHMENT AND MAINTENANCE OF SITE REVOLVING CASH FUNDS

WHEREAS, Section 42800 of the Education Code provides that the governing board of any school district may establish a revolving cash fund for use by school principals and other administrative officials; and

WHEREAS, the day-to-day expenditures of an urgent nature can be paid most efficiently from a revolving cash fund; and

WHEREAS, the procedures to ensure appropriate control, safeguarding and accounting of such revolving cash fund and related expenditures have been established.

WHEREAS, the Board of Education of the Riverside Unified School District authorized the custodian of the revolving cash fund to establish and maintain the following site revolving cash funds for use by school principals and other administrative officials herein designated:

Patricia Beatty Elementary School	Jacqueline Hall	\$300.00
Castle View Elementary School	Hayley Calhoun	\$300.00
Benjamin Franklin Elementary School	Vivian Lee	\$300.00
Fremont Elementary School	Patti Popovich	\$300.00
Harrison Elementary School	Jamelia Oliver	\$300.00
Hawthorne Elementary School	Ellen Parker	\$300.00
Highland Elementary School	Raul Ayala	\$200.00
Thomas Jefferson Elementary School	Maria Ortega	\$300.00
Henry W. Longfellow Elementary School	Michelle Cortes	\$300.00
Madison Elementary School	John McCombs	\$300.00
Mark Twain Elementary School	Debbie Ausman-Haskins	\$300.00
Mountain View Elementary School	Paula Allbeck	\$300.00
Pachappa Elementary School	Kiersten Reno-Frausto	\$300.00
Tomás Rivera Elementary School	JoLynn Barnes	\$300.00
Victoria Elementary School	Linda Daltrey	\$300.00
Woodcrest Elementary School	Christy Ekman	\$300.00
Central Middle School	John Paul Sanchez	\$300.00
Amelia Earhart Middle School	Coleman Kells	\$300.00
Frank Augustus Miller Middle School	Janelle Woodward	\$300.00

University Heights Middle School	Patricia Grice	\$200.00
Arlington High School	Antonio Garcia	\$300.00
Martin Luther King High School	Darel Hansen	\$300.00
Riverside Adult School	Jim Dawson	\$300.00
Educational Options Center	Dr. David Haglund	\$300.00
Educational Services 7-12	Sue Holmes	\$300.00
Nutrition Services	Rodney Taylor	\$400.00
Superintendent's Office	Cheryl Anderson	\$300.00

NOW THEREFORE BE IT RESOLVED that the custodian of the revolving cash fund be authorized to establish and revise the following site revolving cash funds for use by the school principals and other administrative officials herein designated as custodians of such funds:

SCHOOL/SITE	NAME	ACTION	AMOUNT
Central Middle School	Lynn McCown	Custodian Change	\$300.00

BE IT FURTHER RESOLVED that the persons entrusted with site revolving cash funds shall only be authorized to expend any portion of the fund for services or material according to district procedures for petty cash, the securing or purchasing of which is a legal charge against the district. No expenditure shall be made unless a receipt is obtained which provides the date, purpose of the expenditure and amount expended; and

BE IT FURTHER RESOLVED that the total amount of the site revolving cash funds shall not exceed three percent (3%) of the then-current year's instructional supply budget.

PASSED AND ADOPTED by the Board of Education of the Riverside Unified School District at its regular meeting held on September 17, 2012 by the following vote:

AYES:

NOES:

ABSTAIN:

ABSENT:

Kathy Allavie, Clerk Board of Education

Dated:\_\_\_\_\_

### Board Meeting Agenda September 17, 2012

Торіс:	Resolution No. 2012/13-15– Resolution of the Board of Education of the Riverside Unified School District Authorizing the Maintenance of Bank Accounts, and Approving the Authorized Signatures for Such Bank Accounts
Presented by:	Brenda Hofer, Accountant
Responsible Cabinet Member:	Mike Fine, Deputy Superintendent, Business Services and Governmental Relations
Type of Item:	Consent
Short Description:	It is necessary to update the authorized signatures for Chemawa Middle School, Matthew Gage Middle School, STEM School, Martin Luther King High School, Riverside Polytechnic High School, and Ramona High School Associated Student Body (ASB) Accounts.

### **DESCRIPTION OF AGENDA ITEM:**

Although the majority of the District's financial transactions are processed through the County Treasury, the District, in accordance with the California Education Code, has maintained bank accounts at various financial institutions in the community to support its special operations and Associated Student Bodies. This resolution will update the authorized signatures for Chemawa Middle School, Matthew Gage Middle School, STEM School, Martin Luther King High School, Riverside Polytechnic High School, and Ramona High School ASB accounts.

### FISCAL IMPACT: \$0

**RECOMMENDATION:** It is recommended that the Board of Education adopt Resolution No. 2012/2013-15 – Updating the Authorized Signatures for Chemawa Middle School, Matthew Gage Middle School, STEM School, Martin Luther King High School, Riverside Polytechnic High School, and Ramona High School ASB accounts.

### ADDITIONAL MATERIAL: Resolution No. 2012/13-15

Attached: Yes

### **RIVERSIDE UNIFIED SCHOOL DISTRICT**

### **Resolution No. 2012/13-15**

### RESOLUTION OF THE BOARD OF EDUCATION OF THE RIVERSIDE UNIFIED SCHOOL DISTRICT AUTHORIZING UPDATED SIGNATURES FOR CHEMAWA MIDDLE SCHOOL, MATTHEW GAGE MIDDLE SCHOOL, STEM SCHOOL, MARTIN LUTHER KING HIGH SCHOOL, RIVERSIDE POLYTECHNIC HIGH SCHOOL, AND RAMONA HIGH SCHOOL ASB ACCOUNTS

WHEREAS, THE Riverside Unified School District (District) must establish and maintain bank accounts for the purposes of District operations and associated student body activities; and

WHEREAS, the persons listed below by name and organizational title are designated as being authorized signatures for the purposes set forth below;

NOW, THEREFORE, BE IT RESOLVED AS FOLLOWS:

- 1. The financial institutions listed below are selected and designated as a depository of funds of the Riverside Unified School District (District), and that such deposit account or accounts be established and maintained by and in the name of the District, and that said financial institutions are authorized to act without further inquiry in accordance with writings bearing the signatures of the persons listed below until such financial institutions receive written notice that signature(s) are no longer authorized.
- 2. The officer named below has been duly authorized, is now acting and is authorized to access information on each account, on behalf of the District:

Michael H. Fine, Deputy Superintendent Business Services and Governmental Relations

3. The employees and/or agents named below have been duly authorized, are now acting and are authorized to draw checks in the manner set forth on each respective account as indicated below:

<u>Chemawa Middle School Associated Student Body</u> Altura Credit Union, Account Number ending in "8671" ID 27 By any two of the following persons designated by name and organizational title;

Michael H. Fine, Deputy Superintendent Business Services and Governmental Relations Sandra L. Meekins, Director V - Business Services Jill Collier, Fiscal Services Manager – Payroll/ASB Annette Alvarez, Fiscal Services Manager – Attendance Accounting Sean Curtin – Principal Lindsey Rosa - Assistant Principal

<u>Matthew Gage Middle School Associated Student Body</u> Altura Credit Union, Account Number ending in "8671" ID 29 By any two of the following persons designated by name and organizational title;

Michael H. Fine, Deputy Superintendent Business Services and Governmental Relations Sandra L. Meekins, Director V - Business Services Jill Collier, Fiscal Services Manager – Payroll/ASB Annette Alvarez, Fiscal Services Manager – Attendance Accounting John P. Sanchez – Principal Christian Hernandez, Assistant Principal Robert Alvarez, ASB Advisor

<u>STEM School Associated Student Body</u> Altura Credit Union, Account Number ending in "8671" ID To Be Determined By any two of the following persons designated by name and organizational title;

Michael H. Fine, Deputy Superintendent Business Services and Governmental Relations Sandra L. Meekins, Director V - Business Services Jill Collier, Fiscal Services Manager – Payroll/ASB Annette Alvarez, Fiscal Services Manager – Attendance Accounting Dale Moore – Principal Cecilia Rodriguez, ASB Advisor Eric Mayhew, Teacher

<u>Martin Luther King High School Associated Student Body</u> Altura Credit Union, Account Number ending in "1552" By any two of the following persons designated by name and organizational title;

Michael H. Fine, Deputy Superintendent Business Services and Governmental Relations Sandra L. Meekins, Director V - Business Services Jill Collier, Fiscal Services Manager – Payroll/ASB Darel Hansen – Principal Michael Rhodes, Assistant Principal Rebecca Brown, Assistant Principal

<u>Riverside Polytechnic High School Associated Student Body</u> Altura Credit Union, Account Number ending in "0938" By any two of the following persons designated by name and organizational title;

Michael H. Fine, Deputy Superintendent Business Services and Governmental Relations Sandra L. Meekins, Director V - Business Services Jill Collier, Fiscal Services Manager – Payroll/ASB Wade Coe – Principal Lisa Carrera, Assistant Principal Robert Ritzau, Athletics Director <u>United Students of Ramona High School</u> Altura Credit Union, Account Number ending in "2962" By any two of the following persons designated by name and organizational title;

Michael H. Fine, Deputy Superintendent Business Services and Governmental Relations Sandra L. Meekins, Director V - Business Services Jill Collier, Fiscal Services Manager – Payroll/ASB Jamie Angulo – Principal Gregory Anderson, Assistant Principal Tamara Kerr, Assistant Principal Annabelle Porter, Activities Director John Tibbels, Athletic Director

- 4. This resolution and each such certification shall remain in force and effect, and the financial institution listed above is authorized and requested to rely and act thereon and shall be indemnified and saved harmless from all liability and loss incurred by them in continuing to act in pursuance of this resolution (even though they may have been changed) until they shall receive at their office to which a certified copy of this resolution is delivered, either a certified copy of a further resolution of the Board of Education amending or rescinding this resolution or a further certification as above provided for, as the case may be.
- 5. The Clerk of the Board of Education is authorized and directed to certify to the financial institution listed above that this resolution has been duly adopted and is in conformity with the articles of incorporation, charter, and by-laws or other governing instrument of the District, and further to certify to the financial institution listed above a copy of this resolution, the names and specimen signatures of the present officers and other persons of this organization authorized to sign as aforesaid, and the fact of any change of the persons herein designated by title together with the names and specimen signature of the successor.

PASSED AND ADOPTED by the Board of Education of the Riverside Unified School District at its regular meeting held on September 17, 2012 by the following vote:

AYES:

NOES:

ABSTAIN:

ABSENT:

Kathy Allavie, Clerk Board of Education

Dated:
--------



### Board Meeting Agenda September 17, 2012

Topic:	Approval of Employment Agreement With the Assistant Superintendent, Network and Information Systems
Presented by:	Michael H. Fine, Deputy Superintendent, Business Services and Governmental Relations
Responsible Cabinet Member:	Michael H. Fine, Deputy Superintendent, Business Services and Governmental Relations
Type of Item:	Consent
Short Description:	It is recommended that the Board of Education approve the employment agreement with the Assistant Superintendent, Network and Information Systems.

### **DESCRIPTION OF AGENDA ITEM:**

The previous employment agreement for the Assistant Superintendent, Network and Information Systems expired on June 30, 2012. It is necessary to approve a new employment agreement effective July 1, 2012. All the terms and conditions of the previous agreement are unchanged except the effective dates which shall be July 1, 2012 through June 30, 2013.

### FISCAL IMPACT: None

**RECOMMENDATION:** It is recommended that the Board of Education approve the employment agreement with the Assistant Superintendent, Network and Information Systems.

### ADDITIONAL MATERIAL: None

Attached: No



### Board Meeting Agenda September 17, 2012

Topic:Approval of Revised Employment Agreement With the District<br/>SuperintendentPresented by:Gayle Cloud, President, Board of Education

Type of Item: Consent

Short Description: It is recommended that the Board of Education approve the revised employment agreement with the District Superintendent.

### **DESCRIPTION OF AGENDA ITEM:**

The Board of Education is recommending that the District Superintendent's employment agreement be revised to insert one paragraph of language to address responsibility for recommending staffing levels. All the terms and conditions of the previous agreement are unchanged except the one addition.

### FISCAL IMPACT: None

**RECOMMENDATION:** It is recommended that the Board of Education approve the employment agreement with the District Superintendent.

ADDITIONAL MATERIAL: None

Attached: No

### Board Meeting Agenda September 17, 2012

Торіс:	Certificated Personnel Assignment Order – CE 12/13-04 and Classified/Non-Classified Personnel Assignment Order CL 12/13-04
Presented by:	Kyley Ybarra, Director of Certificated Personnel and Vanessa Connor, Director of Classified Personnel
Responsible Cabinet Member:	Susan Mills, Assistant Superintendent, Human Resources
Type of Item:	Consent
Short Description:	The latest District's management, certificated and classified personnel actions are presented to the Board of Education for approval.

### **DESCRIPTION OF AGENDA ITEM:**

Board approval is requested of the District's latest management, certificated and classified personnel actions, which include the following:

Change in Status from Substitute Employee to Regular Employee, Change of Status - Remove Evening Shift Differential, Leaves, Management - Retirement, New Hires, New Hires - Interns, New Hires -Probationary 1, New Hires - Temporary Employee (E.C.'s §44911 & §44920), Non-Reemployment of Employee on an Intern Contract, Promotions, Reassignments - Management/Supervisors, Rehires, Rehires from the 39-Month Reemployment List, Rehires – Probationary 1 & 2, Rehires – Temporary Employees (E.C. §44920), Rehires - Tenured, Resignations, Retirements, Substitutes, Temporarily Assigned Higher Classification. Temporary Employees. Voluntary to а and Demotions/Reassignments/Reductions/Transfers.

### FISCAL IMPACT: To be determined

**RECOMMENDATION:** It is recommended that the Board of Education approve the District's latest personnel actions for both certificated and classified.

**ADDITIONAL MATERIAL:** Certificated Personnel Assignment Order – CE 12/13-04 and Classified/Non-Classified Personnel Assignment Order CL 12/13-04

Attached: Yes

# CERTIFICATED PERSONNEL ASSIGNMENT ORDER #CE 12/13-04

September 17, 2012

### CERTIFICATED PERSONNEL

Leaves

Fremont Elementary School		
(California Family Rights Act Leave)		
Barnett, Erin N.	Teacher	08/31/12 - 11/30/12

### **Management – Retirement**

Secondary Education		
Hiroto, Charles L.	Director Instructional Support	
	Services, 7-12	06/30/13

### New Hires – Intern

Amelia Earhart Middle School Ortiz, Maria I.	Teacher	08/29/12
New Hires – Probationary 1		
John Adams Elementary School Leroy, Natalie M.	Resource Specialist	08/22/12
Arlington High School Dufour Jr, Denis L.	Teacher	08/29/12
Rettig, John	Teacher	08/23/12
Patricia Beatty Elementary School		
Camba, Kimberly J.	Language, Speech & Hearing Specialist	08/22/12
Cox, Melinda B.	TSA/HEARTS	08/23/12
Ernst, Anthony G.	TSA/HEARTS	08/23/12

# New Hires – Probationary 1 - Continued

Bryant Elementary School Sanchez, Valerie M.	Resource Teacher/Special Projects	08/23/12
Central Middle School Holcomb, Maddison L.	Teacher	08/29/12
Educational Options Center Swick, Rosemary K.	Teacher	08/22/12
Benjamin Franklin Elementary School Barahona Molina, Mayra N.	Language, Speech & Hearing Specialist	08/23/12
Liberty Elementary School Kleinhans, Danielle M.	TSA/HEARTS	08/23/12
Frank Augustus Miller Middle School Lynch, Heather K.	Teacher	08/28/12
Ramona High School Raleigh, Craig T.	ROTC Instructor	08/27/12
Special Education Department Martinez, Victoria	Language, Speech & Hearing Specialist	08/22/12
George Washington Elementary School Paez, Gilda	Teacher	08/23/12
New Hires – Temporary Employee (E.C.	§44911)	
Frank August Miller Middle School Malone, Joel P.	Teacher	08/23/12
New Hires – Temporary Employee (E.C.	§44920)	
Riverside Polytechnic High School Portillo, Roger J.	Teacher	08/22/12

# Non-Reemployment of Employee on an Intern Contract

Secondary Site 1213-153636	Teacher	06/09/12	
<b>Rehires – Probationary 1</b>			
Matthew Gage Middle School Watts, Lindsey N.	Prime Time Coordinator	08/24/12	
Educational Options Center Craven, Kacy M.	Teacher	08/23/12	
John W. North High School Libolt, Charles H.	Teacher	08/27/12	
<b>Rehires – Probationary 2</b>			
Sierra Middle School Dudley, Brittani R.	Teacher	08/23/12	
Rehires – Temporary Employees (E.C. §44920)			
Louisa May Alcott Elementary School Kitagawa, Kristin M.	Teacher	08/23/12	
Lake Mathews Elementary School Irvin, Laurie J.	Teacher	08/23/12	

### **Rehires – Tenured**

Central Middle School Alberry, Tracy L. Campbell, Staci N. Mueting, Alexis P.	Teacher Teacher Teacher	08/24/12 08/27/12 08.23/12
Resignations		
Arlington High School Henderson Jr, John W.	ROTC Instructor	09/29/12
Emerson Elementary School Tran, Linda	HEARTS	06/09/12
Riverside Polytechnic High School Brown, Christoph	Teacher	06/09/12
Ramona High School Schacht, Karen E.	Teacher	06/09/12
Retirements		
Arlington High School Burdeaux, Donald R.	Teacher	06/09/12
Substitutes		
Atilano, Jesus Cardoza, Elsa Cauffiel, Krystal Dodson, Laura A. Drake, Alicia R. Esparza, Rachel Gonzalez, Vanessa V. Goodyear, Steven Gutierrez, Julio Harn, Teresa Jimenez, Joanna	Substitute Teacher Substitute Teacher	08/28/12 08/23/12 08/23/12 08/23/12 08/23/12 08/28/12 08/28/12 08/28/12 08/28/12 08/28/12 08/23/12

### Substitutes-Continued

Johnson, Holly R.	Substitute Teacher	08/23/12
Jones, Roslyn	Substitute Teacher	08/28/12
Judman, Janice	Substitute Teacher	08/28/12
King, Jenna N.	Substitute Teacher	08/23/12
Kleven, Debora L.	Substitute Teacher	08/23/12
Lombardi, Keiko	Substitute Teacher	08/28/12
Mantele, Rosemary	Substitute Teacher	08/28/12
Mattson, Stacy L.	Substitute Teacher	08/23/12
McCann, Kristina D.	Substitute Teacher	08/21/12
Moreno, Edgardo	Substitute Teacher	08/28/12
Morgan, Marcia	Substitute Teacher	08/28/12
Mun, Anny	Substitute Teacher	08/28/12
Ramirez, Wendy L.	Substitute Teacher	08/23/12
Riddle, Jennifer R.	Substitute Teacher	08/23/12
Ruley, Andrea	Substitute Teacher	08/21/12
Sinclair, Joy L.	Substitute Teacher	08/23/12
Stokes, Marisol M.	Substitute Teacher	08/21/12
Sweeney, Leila D.	Substitute Teacher	08/23/12
Thomas-West, Pamela	Substitute Teacher	08/28/12
Vara-Flores, Susan M.	Substitute Teacher	08/23/12
Ward, Danielle	Substitute Teacher	08/28/12
White, Monal	Substitute Teacher	08/23/12
Williams, Katherine M.	Substitute Teacher	08/23/12
Zyber, Michelle K.	Substitute Teacher	08/23/12

### **CLASSIFIED/NON-CLASSIFIED PERSONNEL ASSIGNMENT ORDER #CL 12/13-04** September 17, 2012

### CLASSIFIED PERSONNEL

### Change in Status from Substitute Employee to Regular Employee

John Adams Elementary School Rojas, Sara V.	Cafeteria Worker I	10 months, 3 hours	08/27/12
Arlington High School Dickenson, Heather D.	Cafeteria Worker I	10 months, 3 hours	08/27/12
Castle View Elementary School Inks, Megan J.	Instructional Assistant – Special Education II	10 months, 6 hours	08/28/12
Harrison Elementary School Nash, Stacey L.	Cafeteria Worker I	10 months, 3 hours	08/27/12
Maintenance & Operations Flores, Vicente	Custodian	12 months, 8 hours	08/30/12
John W. North High School Mendez, Mary	Cafeteria Worker I	10 months, 3 hours	08/27/12
Riverside Polytechnic High School Pamnani, Susana	Cafeteria Worker I	10 months, 3 hours	08/27/12

### **Change of Status – Remove Evening Shift Differential**

Martin Luther King High School			
Farfan, Moises I.	Custodian 12 months, 8 hours	Work Schedule: 10:00 a.m. – 6:30 p.m.	08/23/12

### Leaves

Arlington High School Williams, Lynette M.	Instructional Assistant – Special Education II	Personal Unpaid Leave	08/23/12 – 02/01/13
Educational Options Center Davis, Debra K.	Alternative Ed Learning Lab Assistant	Study Leave (Unpaid)	09/17/12 – 11/30/12
John W. North High School Vidana, Rosa M.	Instructional Assistant – Special Education I	Unpaid Parenthood Leave	08/23/12 – 10/26/12
Victoria Elementary School Mendez, Sandra	Instructional Assistant – Special Education II	Personal Unpaid Leave	08/23/12 – 01/04/13
New Hires			
John Adams Elementary School			
Smith, Kimberly R.	Elementary Library/Media Assistant	10 months, 5 hours	08/27/12
Thomas Jefferson Elementary School Perez, Taina L. Highgrove Elementary	School Office Assistant	10 months, 2.5 hours	08/27/12
School Hernandez, Mirna L.	Instructional Assistant -	10 months, 3 hours	08/31/12
	Preschool	10 11011110, 0 110010	

Sunshine Early Childhood Center Hernandez, Patricia V. Instructional Assistant - 10 months, 3.5 hours 08/27/12 Preschool

Preschool

### Promotions

Meyer, Sherry L.	From: Highland Elementary School, Instructional Assistant – Special Education I, 10 months, 5 hours	To: Highland Elementary School, Instructional Assistant – Special Education II, 10 months, 6 hours	08/23/12
Nusser, Wynona C.	From: Riverside Adult School, Account Clerk I, 11 months, 8 hours	To: Business Services, Budget Technician II, 12 months, 8 hours	08/27/12
Wright, Elaine M.	From: Special Education, Instructional Program Assistant & Instructional Assistant – Special Education II-Sign Language, 10 months, 7 hours	To: Special Education, Instructional Program Assistant & Sign Language Interpreter, 10 months, 7 hours	08/23/12

# **Reassignments – Management/Supervisors**

Grimsley, Dorothy G.	From: Nutrition	To: Nutrition Services,	08/13/12
	Services,	Operations Manager,	
	Central Kitchen	12 months, 8 hours	
	Manager,		
	12 months, 8 hours		

# **Re-Hires from the 39-Month Re-employment List**

Arlington High School Chavira, Stella	Instructional Assistant – Special Education I	10 months, 4 hours	08/27/12
Ramona High School Varela-Guerrero, Irene	Translator	10 months, 6 hours	08/22/12
Riverside Adult School Adair, Glenda	Account Clerk I	11 months, 8 hours	08/27/12

# Resignations

Arlington High School Castillo, Annette	Instructional Assistant – Special Education I	14 years, 8 months of service	08/17/12
Educational Options Center Miranda, Sonia L.	Alternative Ed Learning Lab Assistant	2 years, 9 months of service	08/21/12
Lake Mathews Elementary School Picazo, Diana A.	Instructional Assistant – Special Education II	4 years of service	09/08/12
Riverside Polytechnic High School Banderas, Michael	Cafeteria Worker I	4 years, 9 months of service	08/21/12

# Temporarily Assigned to a Higher Classification

Arlington High School Palomares, Maria	From: School Office Assistant	To: Attendance Assistant I	08/15/12 – 08/29/12
Business Services Kershaw, JoAnna M.	From: Office Assistant II	To: Budget Technician II	08/16/12 – 08/24/12
Maintenance & Operations Caballero, John	From: Custodian	To: Lead Custodian	07/31/12 – 08/10/12
Ybarra, Jerry J.	From: Ramona High School, Campus Supervisor	To: Painter I	08/14/12 - 08/23/12
John W. North High School Attical, Robert	From: Custodian	To: Plant Supervisor II	07/09/12 - 08/03/12

# **Temporary Employees**

Pupil Services

Rivera, Jaimee M.	School Mental Health Intern	10 months, 6 hours	08/27/12 – 06/13/13
Roper, Amber J.	School Mental Health Intern	10 months, 6 hours	08/27/12 - 06/13/13

# Voluntary Demotions/Reassignments/Reductions/Transfers

Braxton, Tamiko J.	From: John Adams Elementary School, Cafeteria Worker I, 10 months, 3 hours	To: Mountain View Elementary School, Cafeteria Worker I, 10 months, 3 hours	08/27/12
Camou, Elva Y.	From: Emerson Elementary School, Instructional Assistant – Special Education II, 10 months, 6 hours	To: Pachappa Elementary School, Instructional Assistant – Special Education II, 10 months, 6 hours	08/23/12
Castanon II, Thomas G.	From: Mail/Stockroom, Stockroom/Mailroom/ Delivery Driver 12 months, 6 hours	To: Mail/Stockroom, Stockroom/Mailroom/ Delivery Driver 12 months, 8 hours	08/16/12
Godinez, Martha A.	From: Maintenance & Operations, Custodian, 12 months, 8 hours	To: Riverside Polytechnic High School, Custodian, 12 months, 8 hours	08/27/12
Jimenez, Elaine M.	From: Madison Elementary School, Instructional Assistant – Special Education II, 10 months, 6 hours	To: Hawthorne Elementary School, Instructional Assistant – Special Education II, 10 months, 6 hours	09/04/12

# Voluntary Demotions/Reassignments/Reductions/Transfers - Continued

Martinez, Monica C.	From: Nutrition Services, Cafeteria Worker I, 10 months, 3 hours	To: Nutrition Services Cafeteria Worker I, 10 months, 2.7 hours	08/27/12
Quigney, Elizabeth L.	From: Pachappa Elementary School, Instructional Assistant – Special Education II, 10 months, 6 hours	To: Harrison Elementary School, Instructional Assistant – Special Education II, 10 months, 6 hours	08/23/12
Seol, Angela M.	From: Arlington High School, Instructional Assistant – Special Education I, 10 months, 4 hours	To: Arlington High School, Instructional Assistant – Special Education I, 10 months, 5 hours	08/23/12
Thomas, Barbara A.	From: Ramona High School, Registrar II, 10 months, 8 hours	To: Arlington High School, Attendance Assistant I, 10 months, 8 hours	08/30/12
Zavala, Jaemy	From: Ramona High School, Translator, 10 months, 6 hours	To: John W. North High School, Assistant Principal's Secretary, 10 months, 8 hours	08/22/12

### NON-CLASSIFIED PERSONNEL

### **New Hires**

		0/00/0010
Archuletta, Sonia J.	Sub Noon Playground Supervisor	8/28/2012
Bermundez, Teresa	Sub Cafeteria Worker I	8/27/2012
Castellanos, Leo IB	Sub Cafeteria Worker I	8/27/2012
Connor, Brittany	Sub Noon Playground Supervisor	8/27/2012
Chaira, Maria T.	Sub Noon Playground Supervisor	8/28/2012
Dart, Doreen L.	Sub Noon Playground Supervisor	8/27/2012
Flores, Audrey L.	Sub Noon Playground Supervisor	8/28/2012
Frazee, Stacy L.	Sub Noon Playground Supervisor	8/28/2012
Garner, Liza M.	Sub Noon Playground Supervisor	8/27/2012
Gastelum, Richard G.	Sub Noon Playground Supervisor	8/27/2012
Hanson, Karen L.	Sub Cafeteria Worker I	8/28/2012
Herrera, Lucy	Sub Noon Playground Supervisor	8/27/2012
Le, Lynn T.	Sub Noon Playground Supervisor	8/27/2012
Lin, Jessica	Sub Noon Playground Supervisor	8/27/2012
Lugo, Melissa	Sub Noon Playground Supervisor	8/27/2012
Monreal, Marissa	Sub Noon Playground Supervisor	8/27/2012
Mendez, Shannon M.	Sub Noon Playground Supervisor	8/28/2012
Moise, Jessica L.	Sub Noon Playground Supervisor	8/27/2012
Peraino, Susan M.	Sub Noon Playground Supervisor	8/27/2012
Petrick, Michelle L.	Sub Noon Playground Supervisor	8/28/2012
Rodriguez, Daisy	Sub Cafeteria Worker I	8/27/2012
Santos, April R.	Sub Noon Playground Supervisor	8/27/2012
Vega, Josefina	Sub Noon Playground Supervisor	8/28/2012
Vernon, Alisha	Sub Cafeteria Worker I	8/27/2012
White, Geralyn A.	Sub Noon Playground Supervisor	8/28/2012

### **New Hires – \*Athletic Coaches**

John W. North High School Michaels, Kimberly Rice, John Trujillo, Everardo	Band – Assistant Football – Varsity Assistant Band – Assistant	08/17/12 08/24/12 08/30/12
Riverside Polytechnic High School Alonso, Alexander Klug, Jason F. Pogue, Joshua	Band – Assistant Baseball – Varsity Assistant Baseball – Varsity Assistant	08/15/12 08/14/12 08/20/12

\*The temporary athletic coaches listed above are knowledgeable of the assigned sports and meet the qualifications and competencies required by law.

### Board Meeting Agenda September 17, 2012

Topic: Resolution No. 2012/13-03 – Resolution of the Board of Education of the Riverside Unified School District Recommending That the Riverside County Committee on School District Organization Approve and Establish Trustee Areas From Which District Governing Board Members Will Be Elected in a By-Trustee Area Election Process

Presented by: Michael Fine, Deputy Superintendent, Business Services and Governmental Relations

### Responsible

Cabinet Member: Michael Fine, Deputy Superintendent, Business Services and Governmental Relations

Type of Item: Action

Short Description: The Board of Education will consider adopting Resolution No. 2012/13-03 asking the Riverside County Committee on School District Organization to approve and establish trustee areas from which District governing Board Members will be elected in a by-trustee area election process.

### **DESCRIPTION OF AGENDA ITEM:**

On August 15, 2011, the Board of Education began a conversation about undertaking a study to determine whether or not the need exists to consider the establishment of trustee areas for Governing Board elections pursuant to the provisions of the California Education Code and the California Elections Code. On February 6, 2012, the Board of Education continued the discussion by identifying specific legal and demographical criteria that would be used to draw potential districting scenarios. Eight criteria were broken down into two categories – "legal" and "local preference" criteria. Based on these criteria, potential trustee area map scenarios were prepared and reviewed by the Board of Education on May 7, May 21, June 4 and June 18, 2012. Additionally, The Board of Education held three community meetings on May 14, 15 and 16, 2012, and a Public Hearing on May 21, 2012.

On June 18, 2012, the Board of Education adopted Resolution 2011/12-86 – Resolution of the Board of Education of the Riverside Unified School District Recommending That the Riverside County Committee on School District Organization Approve a By-Trustee Area Election Process – formally requesting that the District's election system change from the current at-large system to a system based on trustee-areas. A Public Hearing was held on July 16, 2012, seeking input on a waiver request to the State Board of Education regarding waiving Education Code Sections 5019 and 5020. Subsequent to the

Public Hearing, the Board of Education adopted a waiver request to waive portions of Education Code Sections 5019, 5021 and 5030, and all of Education Code Section 5020.

On June 18, 2012, the Board of Education asked staff and community members and their representatives to meet and discuss a potential trustee area map that would create a majority-minority area. The meeting to fulfill this request was held on July 11, 2012, and included District staff, consultants and approximately 20 members of the community and their representatives. Staff has continued to refine map scenario options and shared various scenarios with community members and their representatives.

On August 20, 2012, the Board of Education considered potential Trustee Area Map Scenario H. The agenda item was tabled and deferred to September 4. On September 4, 2012, the Board of Education considered potential Trustee Area Map Scenarios I, J, K. A motion was made and seconded in support of Scenario J, but the motion failed upon vote. The agenda item was tabled and deferred to September 17.

An outline of the pros and cons of each potential Trustee Area Map Scenario/Option is attached. In addition, a more simple description of each potential Trustee Area Map Scenario/Option is provided below. Recall that "Scenarios" and "Letters" are maps prepared by the District; "Options" and "Numbers" are maps prepared by community members and their representatives. While most of the follow-on scenarios are refinements of previous versions, there are four distinct approaches reflected in the potential Trustee Area Map Scenario/Options.

### <u>Theme 1 – Legal and Local Criteria</u>

Scenario A:	Original Map Scenario
Scenario B:	A refinement of Scenario A with attention to community of interests
Scenario C:	A refinement of Scenario B with adjustments Downtown and Ramona
Scenario D:	A refinement of Scenario B with adjustments Canyon Crest and Ramona
<u>Theme 2 – Le</u>	egal Criteria, Ignores Incumbency
Scenario E:	Original Map Scenario drawn without regard to incumbency
Theme $3 - C$	reation of a Majority-Minority Trustee Area, Ignores Incumbency
Option 3:	Original Majority-Minority option
Option 3:	Original Majority-Minority option
1	Original Majority-Minority option reation of a Majority-Minority Trustee Area, Local Criteria
1	
$\frac{\text{Theme } 4 - C}{2}$	reation of a Majority-Minority Trustee Area, Local Criteria
$\frac{\text{Theme } 4 - C}{\text{Option } 6}$	reation of a Majority-Minority Trustee Area, Local Criteria A refinement of Option 3 with incumbency honored

Scenario H: A refinement of Scenario G with adjustments to Downtown and Emerson

The Board of Education has previously considered draft Trustee Area Map Scenarios A-H, and Option 3, Option 6 and Option 8. Staff has considered additional draft Trustee Area Map Options 1 and 2. The party that submitted Option 1 and Option 2 has withdrawn them from consideration.

Subsequent to the Board's last meeting, Trustee Area Map Scenarios I, J and K have been developed and are attached. All were shared with representatives of community members on August 27 and 28, including the supporting data files.

Scenario I - Refinement of Scenario H by 1) moving all of Highgrove into Trustee Area 3, 2) moving University Heights MS and its adjacent areas into Trustee Area 3, and 3) making changes to the Downtown neighborhood to correspond to the movement of University Heights MS in order to balance CVAP data. While staff believes that Scenario H poses a long-term risk to maintaining a majority-minority area, the Federal Voting Rights Act focuses on only what exists today and leaves the long-term concerns to future revisions of trustee area boundaries. The Hispanic/Latino CVAP (2005-2009) percentage in Trustee Area 3 is 50.06%.

Scenario J – Refinement of Option 6 by 1) including the area of Victoria north of Arlington in Trustee Area 2, 2) moving areas of Orangecrest south of John F. Kennedy Drive into Trustee Area 1, and 3) smoothing out the line between Trustee Areas 4 and 5 through the Ramona neighborhood. Staff has reservations with Trustee Areas 4 and 5 in Scenario J. The Hispanic/Latino CVAP (2005-2009) percentage in Trustee Area 3 is 50.23%.

Scenario K – Refinement of Scenario B by 1) extending Trustee Area 4 north to Third Street (like Scenarios C and D), 2) moving the Canyon Crest "triangle" to Trustee Area 3 (like Scenario D), and 3) including the area of Victoria north of Arlington in Trustee Area 2. Scenario K does not include a pure majority-minority trustee area based on current data. However, in a longer term view, it has the potential to grow to two majority-minority areas. The Hispanic/Latino CVAP (2005-2009) percentage in Trustee Area 3 is 33.03% and in Trustee Area 4 is 40.34%.

As written, Resolution No. 2012/13-03 adopts Trustee Area Map Scenario I. Scenarios J and K were prepared and are part of this consideration as a result of suggestions of individual Board Members that were made subsequent to the August 20 Board Meeting. Specifically, Scenario J was developed as an improvement to Option 6, and Scenario K was developed as an improvement to Scenario B (C and D).

Copies of each of the potential Trustee Area Map Scenarios and Options are attached. Also attached is a Summary of the Consideration of Scenarios which provides pros and cons for each scenario and option considered in this process.

**FISCAL IMPACT:** None related to this specific agenda item.

**RECOMMENDATION:** It is recommended that the Board of Education adopt Resolution No. 2012/13-03 – Resolution of the Board of Education of the Riverside Unified School District Recommending that the Riverside County Committee on School District Organization Approve and Establish Trustee Areas From Which District Governing Board Members Will Be Elected in a By-Trustee Area Election Process.

**ADDITIONAL MATERIAL:** 1) Draft Trustee Area Map Scenarios A-K, 2) Draft Trustee Area Map Scenarios Option 3, Option 6 and Option 8, 3) Summary of Consideration of Scenarios, 4) Resolution No. 2012/13-03

Attached: Yes

# Riverside Unified School District

Scenario	Pros	Cons
Scenario A	<ul> <li>Honors the following legal criteria:</li> <li>Trustee Areas are compact and contiguous and roughly equal in total population</li> <li>No "packing" or "cracking"</li> <li>Honors the following local criteria:</li> <li>Respect incumbency</li> <li>Two Trustees per HS boundary</li> </ul>	<ul> <li>Some communities of interest are divided</li> <li>Does not create a majority-minority trustee area based on CVAP</li> </ul>
Scenario B	<ul> <li>Honors the following legal criteria:</li> <li>Trustee Areas are compact and contiguous and roughly equal in total population</li> <li>No "packing" or "cracking"</li> <li>Does a better job of keep communities of interest together than Scenario A.</li> <li>Honors the following local criteria:</li> <li>Respect incumbency</li> <li>Two Trustees per HS boundary</li> </ul>	• Does not create a majority-minority trustee area based on CVAP, but increases percentage of Latinos in one area above what was in Scenario A.
Scenario C	<ul> <li>Honors the following legal criteria:</li> <li>Trustee Areas are compact and contiguous and roughly equal in total population</li> <li>No "packing" or "cracking"</li> <li>Keeps most communities of interest together.</li> <li>Keeps Eastside community intact.</li> <li>Honors the following local criteria:</li> <li>Respect incumbency</li> <li>Two Trustees per HS boundary</li> </ul>	<ul> <li>Does not create a majority-minority trustee area based on CVAP, but increases percentage of Latinos in one area above 40%.</li> <li>Divides Downtown in a less logical manner than other scenarios.</li> </ul>
Scenario D	<ul> <li>Honors the following legal criteria:</li> <li>Trustee Areas are compact and contiguous and roughly equal in total population</li> <li>No "packing" or "cracking"</li> <li>Keeps most communities of interest together.</li> <li>Keeps Eastside community intact</li> <li>Downtown is divided in a more logical manner than Scenario C.</li> <li>Honors the following local criteria:</li> <li>Respect incumbency</li> <li>Two Trustees per HS boundary</li> </ul>	<ul> <li>Does not create a majority-minority trustee area based on CVAP, but increases percentage of Latinos in one area above 40%.</li> <li>Creates a minor division in the Canyon Crest area</li> </ul>

# **Trustee Areas: Summary of Consideration of Scenarios**

### **Riverside Unified School District Trustee Areas: Summary of Consideration of Scenarios**

Scenario	Pros	Cons
Scenario E	<ul> <li>Honors the following legal criteria:</li> <li>Trustee Areas are compact and contiguous and roughly equal in total population</li> <li>No "packing" or "cracking"</li> <li>Creates compact areas divided by major streets with no "fingers".</li> <li>Honors the following local criteria:</li> <li>Two Trustees per HS boundary</li> </ul>	<ul> <li>Does not honor local criteria on incumbency</li> <li>Does not create a majority-minority trustee area based on CVAP, but increases percentage of Latinos in one area above 40%.</li> <li>Some communities of interest in Mission Grove, Orangecrest are divided and the University Neighborhood is divided between the UCR Campus and the residential areas to the north and east.</li> </ul>
Scenario F	<ul> <li>Honors all legal and local criteria.</li> <li>Creates a majority-minority trustee area based on CVAP.</li> <li>Logically groups communities together.</li> <li>Responds to concerns expressed by community groups.</li> </ul>	• Areas are not as compact as other scenarios considered.
Scenario G	<ul> <li>Honors all legal and local criteria.</li> <li>Creates a majority-minority trustee area based on CVAP (2006-2010).</li> <li>Logically groups communities together.</li> <li>Responds to concerns expressed by community groups and a request to have the North High School campus in Trustee Area 3.</li> </ul>	• Areas are not as compact as other scenarios considered.
Scenario H	<ul> <li>Honors all legal and local criteria.</li> <li>Creates a majority-minority trustee area based on CVAP (2005-2009 &amp; 2006- 2010).</li> <li>Logically groups communities together.</li> <li>Responds to concerns expressed by community groups and a request to have the North High School campus in Trustee Area 3.</li> </ul>	• Areas are not as compact as other scenarios considered.

### **Riverside Unified School District** Trustee Areas: Summary of Consideration of Scenarios

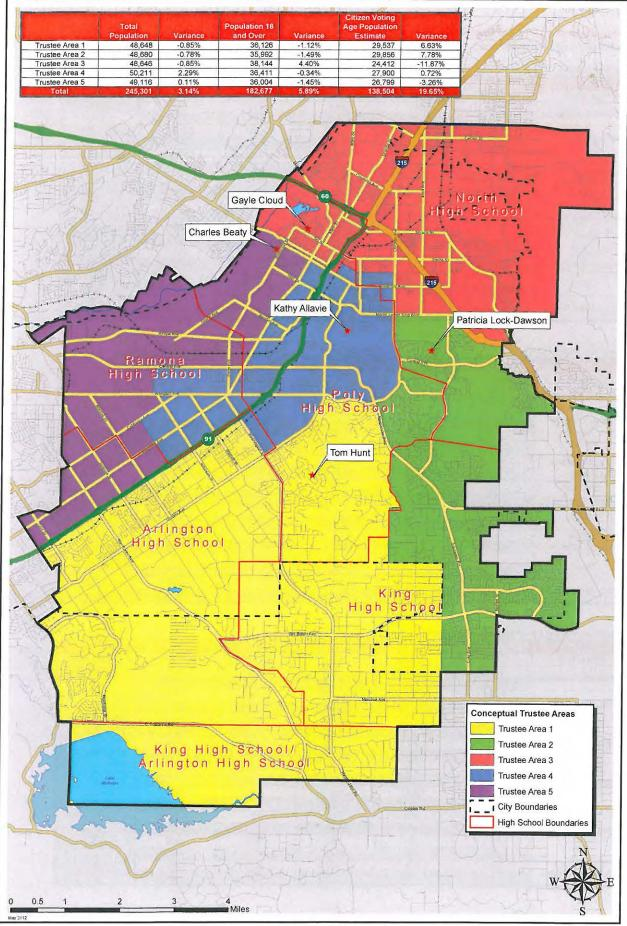
Scenario I	<ul> <li>Honors all legal and local criteria.</li> <li>Creates a majority-minority trustee area based on CVAP (2005-2009 &amp; 2006- 2010).</li> <li>Logically groups communities together.</li> <li>Responds to concerns expressed by community groups and a request to have the North High School and University Heights Middle School campuses in Trustee Area 3.</li> </ul>	<ul> <li>Areas are not as compact as other scenarios considered.</li> <li>Inclusion of the census block containing University Heights Middle School reduces CVAP (2005-2009 &amp; 2006-2010).</li> </ul>
Scenario J	<ul> <li>Honors the following legal criteria:</li> <li>Trustee Areas are contiguous and roughly equal in total population.</li> <li>No "packing" or "cracking"</li> <li>Creates a majority-minority trustee area based on CVAP (2005-2009 &amp; 2006-2010).</li> <li>Combines the Highgrove community, Eastside community and Casa Blanca community.</li> <li>Responds to concerns expressed by community groups and a request to have the North High School and University Heights Middle School campuses in Trustee Area 3.</li> <li>Honors the following local criteria:</li> <li>Respect incumbency</li> <li>Two Trustees per HS boundary</li> </ul>	<ul> <li>Creates areas that combine communities illogically (Downtown with Victoria Grove).</li> <li>Areas are not as compact as other scenarios considered.</li> </ul>
Scenario K	<ul> <li>Honors the following legal criteria:</li> <li>Trustee Areas are compact and contiguous and roughly equal in total population.</li> <li>No "packing" or "cracking"</li> <li>Keeps most communities of interest together.</li> <li>Keeps Eastside community intact.</li> <li>Keeps Highgrove community intact.</li> <li>Downtown is divided in a logical manner.</li> <li>Honors the following local criteria:</li> <li>Respect incumbency</li> <li>Two Trustees per HS boundary</li> </ul>	<ul> <li>Does not create a majority-minority trustee area based on CVAP, but increases percentage of Latinos in one area above 40% (2005-2009) and above 44% (2006-2010).</li> <li>Creates a minor division in the Canyon Crest area</li> </ul>

Option 3	• Honors the following legal criteria:	• Divides communities (Victoria Grove)
	<ul> <li>Trustee Areas are contiguous and roughly equal in total population</li> <li>No "packing" or "cracking"</li> <li>Keeps most communities of interest together.</li> <li>Keeps Eastside Community intact.</li> <li>Creates a majority-minority trustee area based on CVAP (2005-2009).</li> </ul>	<ul> <li>Does not honor local criteria on incumbency.</li> <li>Areas are not as compact as other scenarios considered.</li> </ul>
Option 6	<ul> <li>Honors the following legal criteria:</li> <li>Trustee Areas are contiguous and roughly equal in total population.</li> <li>No "packing" or "cracking"</li> <li>Keeps Eastside Community intact.</li> <li>Creates a majority-minority trustee area based on CVAP (2005-2009 &amp; 2006-2010, as calculated by community group's consultant).</li> <li>Honors the following local criteria:</li> <li>Respect incumbency</li> <li>Two Trustees per HS boundary</li> </ul>	<ul> <li>Divides communities in illogical manner (division of Downtown, Orangecrest).</li> <li>Creates areas that combine communities illogically (Downtown with Victoria Grove).</li> <li>Areas are not as compact as other scenarios considered.</li> </ul>
Option 8	<ul> <li>Honors the following legal criteria:</li> <li>Trustee Areas are contiguous and roughly equal in total population</li> <li>No "packing" or "cracking"</li> <li>Keeps Eastside Community intact.</li> <li>Creates a majority-minority trustee area based on CVAP (2005-2009 &amp; 2006-2010, as calculated by community group's consultant).</li> <li>Honors the following local criteria:</li> <li>Respect incumbency</li> <li>Two Trustees per HS boundary</li> </ul>	<ul> <li>Divides communities in illogical manner (division of Downtown).</li> <li>Creates "fingers" around several current trustees to successfully respect incumbency.</li> </ul>

# **Trustee Areas: Summary of Consideration of Scenarios**

Conceptual Trustee Area Scenario A







# Riverside Unified School District Conceptual Trustee Areas Scenario A

## **Total Population**

	Trustee Area 1	Trustee Area 2	Trustee Area 3	Trustee Area 4	Trustee Area 5	Variance
Population	48,648	48,680	48,646	50,211	49,116	-
Denulation Maximum	-412	-380	-414	1,151	56	
Population Variance	-0 85%	-0.78%	-0.85%	2.29%	0.11%	3.14%
Hispanic/Latino	17,600	12,511	22,883	25,888	24,953	
	36.18%	25.70%	47.04%	51.56%	50 80%	
16/1-11-	23,236	24,408	12,506	17,633	18,406	
White	47.76%	50.14%	25.71%	35.12%	37.47%	
Black/African	2,622	4,335	4,015	3,993	2,629	
American	5.39%	8.91%	8.25%	7.95%	5.35%	
American	192	136	166	220	287	
Indian/Alaska Native	0.39%	0.28%	0.34%	0.44%	0 58%	
A	3,726	5,496	7,481	1,245	1,467	
Asian	7.66%	11.29%	15.38%	2.48%	2.99%	
Native	130	104	200	134	173	
Hawaiian/Other	0.27%	0.21%	0.41%	0.27%	0.35%	
0.0	99	105	129	97	99	
Other	0.20%	0.22%	0.27%	0.19%	0.20%	
	1,043	1,585	1,266	1,001	1,102	
Two or More Races	2.14%	3.26%	2.60%	1.99%	2.24%	

## Population 18 and Over

	Trustee Area 1	Trustee Area 2	Trustee Area 3	Trustee Area 4	Trustee Area 5	Variance
Population	36,126	35,992	38,144	36,411	36,004	
Decidation Maximum	-409	-543	1,609	-124	-531	
Population Variance	-1.12%	-1.49%	4.40%	-0.34%	-1 45%	5.89%
Hispanic/Latino	11,583	8,149	15,529	16,547	15,960	
	32.06%	22.64%	40.71%	45.45%	44 33%	
VA II- it-	18,770	19,066	10,959	14,802	15,707	
White	51.96%	52.97%	28.73%	40.65%	43 63%	
Black/African	1,986	3,262	3,199	3,079	1,994	
American	5.50%	9.06%	8 39%	8.46%	5 54%	
American	136	101	133	179	236	
Indian/Alaska Native	0.38%	0.28%	0 35%	0.49%	0.66%	
A - 1	2,929	4,423	7,138	1,061	1,220	
Asian	8 11%	12.29%	18.71%	2.91%	3.39%	
Native	82	86	136	99	124	
Hawaiian/Other	0.23%	0.24%	0.36%	0.27%	0.34%	
Other	67	69	110	67	75	
Other	0.19%	0.19%	0.29%	0.18%	0.21%	
T	573	836	940	577	688	
Two or More Races	1 59%	2.32%	2.46%	1 58%	1.91%	

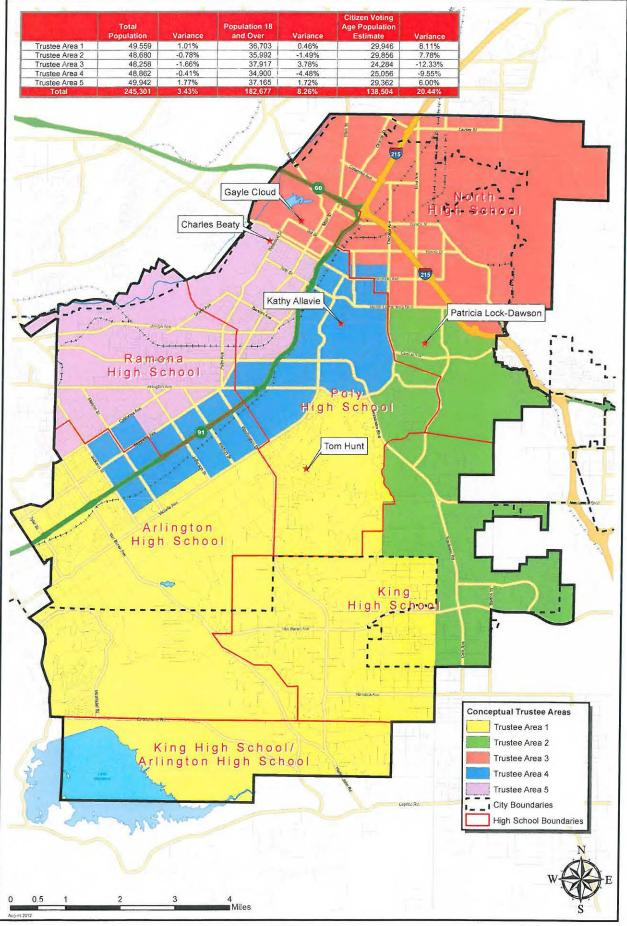
## Citizens by Voting Age Population Estimate

	Trustee Area 1	Trustee Area 2	Trustee Area 3	Trustee Area 4	Trustee Area 5	Variance
Population	29,537	29,856	24,412	27,900	26,799	
B I I N I	1,836	2,155	-3,289	199	-902	
Population Variance	6.63%	7.78%	-11.87%	0.72%	-3.26%	19.65%
Hispanic/Latino	8,233	6,823	8,513	8,880	7,964	
	27.87%	22.85%	34.87%	31.83%	29.72%	
14.0-11-	17,328	17,110	9,565	14,520	14,982	
White	58.67%	57.31%	39.18%	52.04%	55 91%	
Black/African	1,466	2,671	2,773	3,141	2,006	
American	4.96%	8.95%	11 36%	11.26%	7.49%	
American	133	115	245	162	201	
Indian/Alaska Native	0.45%	0.39%	1.00%	0.58%	0.75%	
A	1,788	2,501	2,572	851	985	
Asian	6.05%	8.38%	10.54%	3.05%	3.68%	
Native	56	118	175	14	85	
Hawaiian/Other	0 19%	0.40%	0.72%	0.05%	0.32%	
0	N/A	N/A	N/A	N/A	N/A	
Other	N/A	N/A	N/A	N/A	N/A	
T. N. D.	533	518	569	332	576	
Two or More Races	1.80%	1.73%	2.33%	1.19%	2.15%	

Conceptual Trustee Area Scenario B



69





## Riverside Unified School District Conceptual Trustee Areas Scenario B

#### Total Population

	Trustee Area 1	Trustee Area 2	Trustee Area 3	Trustee Area 4	Trustee Area 5	Variance
Population	49,559	48,680	48,258	48,862	49,942	
Deside las Madagas	499	-380	-802	-198	882	
Population Variance	1.01%	-0.78%	-1.66%	-0.41%	1.77%	3.43%
Hispanic/Latino	17.259	12,511	22,555	28,185	23,325	
	34.83%	25.70%	46.74%	57.68%	46.70%	
18 miles	24,291	24,408	12,481	14,422	20,587	
White	49.01%	50 14%	25.86%	29 52%	41.22%	
Black/African	2,654	4,335	3,996	3,450	3,159	
American	5.36%	8.91%	8.28%	7 06%	6.33%	
American	230	136	166	212	257	
Indian/Alaska Native	0.46%	0.28%	0.34%	0.43%	0.51%	
Asian	3,727	5,496	7,473	1,444	1,275	
Asian	7.52%	11.29%	15.49%	2.96%	2.55%	
Native	135	104	200	158	144	
Hawaiian/Other	0.27%	0.21%	0.41%	0.32%	0.29%	
Other	106	105	129	99	90	
Other	0.21%	0.22%	0.27%	0.20%	0.18%	
	1,157	1,585	1,258	892	1,105	
Two or More Races	2.33%	3.26%	2.61%	1.83%	2.21%	

#### Population 18 and Over

	Trustee Area 1	Trustee Area 2	Trustee Area 3	Trustee Area 4	Trustee Area 5	Variance
Population	36,703	35,992	37,917	34,900	37,165	-
Desided as Madanas	168	-543	1,382	-1,635	630	
Population Variance	0.46%	-1.49%	3.78%	-4.48%	1 72%	8.26%
Hispanic/Latino	11,138	8,149	15,343	18,015	15,123	
	30.35%	22.64%	40.46%	51.62%	40.69%	
10.00:40	19,654	19,066	10,937	12,130	17,517	
White	53 55%	52.97%	28.84%	34 76%	47.13%	
Black/African	1,993	3,262	3 189	2,654	2,422	
American	5.43%	9.06%	8.41%	7.60%	6.52%	
American	180	101	133	154	217	
Indian/Alaska Native	0.49%	0.28%	0.35%	0.44%	0.58%	
Aning	2,943	4,423	7,133	1,247	1,025	
Asian	8.02%	12.29%	18.81%	3.57%	2.76%	
Native	87	86	136	105	113	
Hawaiian/Other	0.24%	0.24%	0.36%	0.30%	0.30%	
Other	73	69	110	67	69	
Other	0.20%	0.19%	0.29%	0 19%	0.19%	
Tur as Mars Danse	635	836	936	528	679	
Two or More Races	1.73%	2.32%	2.47%	1.51%	1.83%	

## Citizens by Voting Age Population Estimate (2005-2009)

	Trustee Area 1	Trustee Area 2	Trustee Area 3	Trustee Area 4	Trustee Area 5	Variance
Population	29,946	29,856	24,284	25,056	29,362	
Bandadan Madanaa	2.245	2,155	-3,417	-2,645	1,661	
Population Variance	8.11%	7.78%	-12.33%	-9.55%	6.00%	20.44%
Hispanic/Latino	7,288	6,823	8,405	9,508	8,389	
	24.34%	22.85%	34.61%	37.95%	28.57%	
White	18,542	17,110	9,557	11,463	16,833	
vvnite	61.92%	57.31%	39.36%	45.75%	57.33%	
Black/African	1,574	2,671	2,765	2,676	2,371	
American	5.26%	8.95%	11.39%	10.68%	8.08%	
American	147	115	245	69	280	
Indian/Alaska Native	0.49%	0.39%	1.01%	0.28%	0.95%	
A	1,741	2,501	2,568	1,026	861	
Asian	5.81%	8.38%	10.57%	4.09%	2.93%	
Native	56	118	175	14	85	
Hawaiian/Other	0.19%	0.40%	0.72%	0.06%	0.29%	
Other	N/A	N/A	N/A	N/A	N/A	
Other	N/A	N/A	N/A	N/A	N/A	
Torra Maria Dana	598	518	569	300	543	
Two or More Races	2.00%	1.73%	2.34%	1.20%	1.85%	

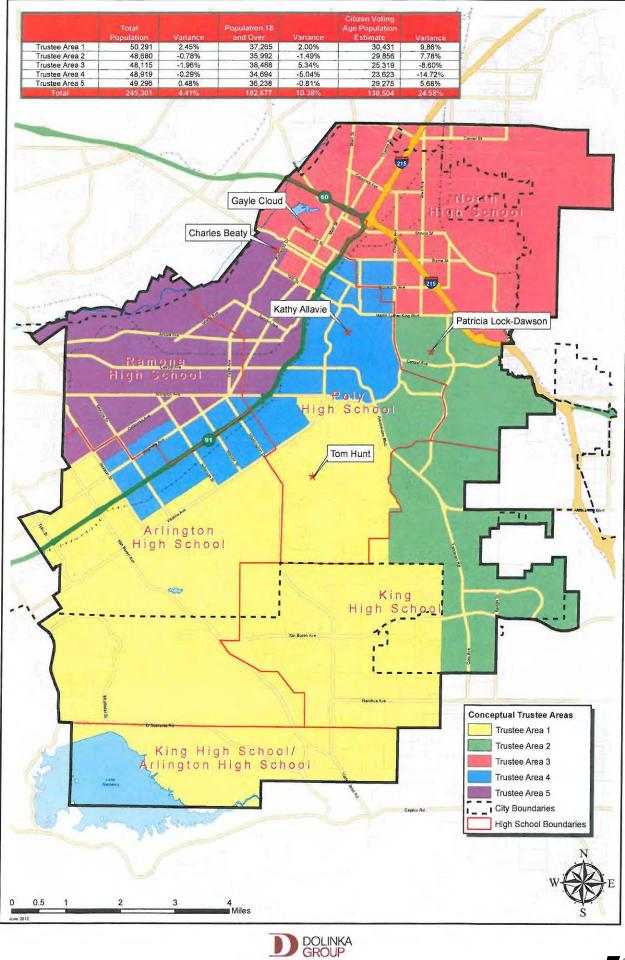
## Citizens by Voting Age Population Estimate (2006-2010)

	Trustee Area 1	Trustee Area 2	Trustee Area 3	Trustee Area 4	Trustee Area 5	Variance
Population	31,360	32,460	28,574	26,574	30,828	
Denside Kein Meridensen	1,401	2,501	-1,385	-3,385	869	
Population Variance	4.68%	8.35%	-4.62%	-11.30%	2.90%	19.65%
Succession and succession	7,711	7,081	10,188	11,134	10,381	
Hispanic/Latino	24.59%	21.81%	35.65%	41.90%	33.67%	
146-11-	19,229	18,540	10,615	11,933	17,288	
White	61.32%	57.12%	37.15%	44.90%	56.08%	
Black/African	1,839	3,162	2,715	2,597	2,318	
American	5.86%	9.74%	9.50%	9.77%	7.52%	
American	102	15	42	61	166	
Indian/Alaska Native	0.33%	0.05%	0.15%	0.23%	0 54%	
A	2,385	3,439	4.748	824	594	
Asian	7 61%	10.59%	16.62%	3.10%	1 93%	
Native	17	40	60	13	5	
Hawaiian/Other	0.05%	0.12%	0.21%	0.05%	0.02%	
04	N/A	N/A	N/A	N/A	N/A	
Other	N/A	N/A	N/A	N/A	N/A	
T	77	183	206	12	76	
Two or More Races	0.25%	0.56%	0.72%	0.05%	0.25%	

	Trustee Area 1	Trustee Area 2	Trustee Area 3	Trustee Area 4	Trustee Area 5	Variance
Registered Voters	24,683	25 417	18,678	18,832	21,762	N/A

Conceptual Trustee Area Scenario C





## Riverside Unified School District Conceptual Trustee Areas Scenario C

## Total Population

	Trustee Area 1	Trustee Area 2	Trustee Area 3	Trustee Area 4	Trustee Area 5	Variance
Population	50,291	48,680	48,115	48,919	49,296	
Deputation Variance	1,231	-380	-945	-141	236	
Population Variance	2.45%	-0.78%	-1.96%	-0.29%	0.48%	4.41%
Hispanic/Latino	17,430	12,511	21,157	29,390	23,347	
	34.66%	25.70%	43.97%	60.08%	47.36%	
184-0-	24,757	24,408	13,351	13,286	20,387	
White	49.23%	50.14%	27.75%	27.16%	41.36%	
Black/African	2,706	4,335	4,304	3,495	2,754	
American	5.38%	8.91%	8.95%	7.14%	5.59%	
American	232	136	188	199	246	
Indian/Alaska Native	0.46%	0.28%	0.39%	0.41%	0.50%	
Anima	3,751	5,496	7 489	1,402	1.277	
Asian	7.46%	11.29%	15.56%	2.87%	2.59%	
Native	135	104	198	165	139	
Hawaiian/Other	0.27%	0.21%	0.41%	0.34%	0.28%	
Other	106	105	132	95	91	
Other	0.21%	0.22%	0 27%	0.19%	0.18%	
T	1,174	1,585	1.296	887	1,055	
Two or More Races	2.33%	3.26%	2.69%	1.81%	2.14%	

#### Population 18 and Over

	Trustee Area 1	Trustee Area 2	Trustee Area 3	Trustee Area 4	Trustee Area 5	Variance
Population	37,265	35,992	38,488	34,694	36,238	
Population Variance	730	-543	1,953	-1,841	-297	
Population variance	2.00%	-1.49%	5.34%	-5.04%	-0.81%	10.38%
Hispanic/Latino	11,256	8,149	14,734	18,699	14,930	
	30.21%	22 64%	38.28%	53.90%	41.20%	
White	20,037	19,066	11,756	11,227	17,218	
wille	53.77%	52.97%	30.54%	32 36%	47.51%	
Black/African	2.026	3 262	3,482	2,704	2,046	
American	5.44%	9.06%	9.05%	7.79%	5.65%	
American	181	101	155	143	205	
Indian/Alaska Native	0.49%	0.28%	0.40%	0.41%	0.57%	
Asian	2,966	4,423	7,151	1,204	1,027	
Asian	7.96%	12.29%	18.58%	3.47%	2.83%	
Native	87	86	135	110	109	
Hawaiian/Other	0.23%	0.24%	0.35%	0.32%	0.30%	
Other	73	69	113	65	68	
Other	0.20%	0.19%	0.29%	0.19%	0.19%	
Tue estine Desse	639	836	962	542	635	
Two or More Races	1.71%	2.32%	2.50%	1.56%	1.75%	

## Citizens by Voting Age Population Estimate (2005-2009)

	Trustee Area 1	Trustee Area 2	Trustee Area 3	Trustee Area 4	Trustee Area 5	Variance
Population	30,431	29,856	25,319	23,623	29,275	-
Population Variance	2,730	2,155	-2,382	-4,078	1,574	
Population variance	9.86%	7.78%	-8.60%	-14.72%	5.68%	24.58%
Hispanic/Latino	7,318	6,823	8,509	9,775	7,988	
	24.05%	22.85%	33.61%	41.38%	27.29%	
10 miles	18,932	17,110	10,143	10,075	17,245	
White	62.21%	57.31%	40.06%	42.65%	58.91%	
Black/African	1,599	2,671	3,012	2,614	2,161	
American	5.25%	8.95%	11.90%	11.07%	7.38%	
American	147	115	283	54	257	
Indian/Alaska Native	0.48%	0.39%	1.12%	0.23%	0.88%	
Anian	1,766	2,501	2,588	879	963	
Asian	5.80%	8.38%	10.22%	3.72%	3.29%	
Native	56	118	179	14	81	
Hawaiian/Other	0.18%	0.40%	0.71%	0.06%	0.28%	
0	N/A	N/A	N/A	N/A	N/A	
Other	N/A	N/A	N/A	N/A	N/A	
Turn outline Deser	613	518	605	212	580	
Two or More Races	2.01%	1.73%	2.39%	0.90%	1.98%	

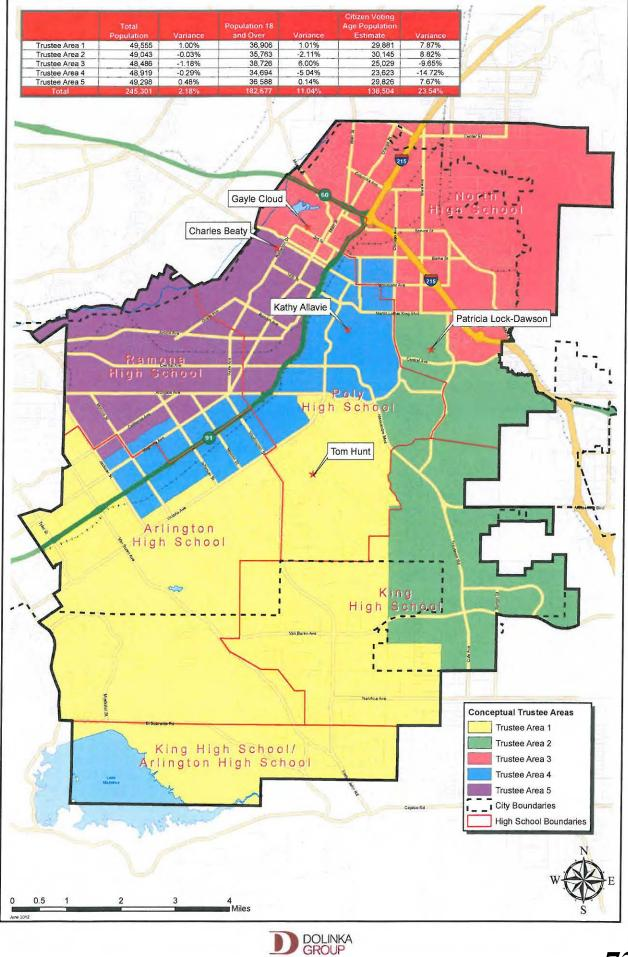
#### Citizens by Voting Age Population Estimate (2006-2010)

	Trustee Area 1	Trustee Area 2	Trustee Area 3	Trustee Area 4	Trustee Area 5	Variance
Population	31,869	32,460	29,648	25,872	29,947	
Population Variance	1,910	2,501	-311	-4,087	-12	
Population variance	6.37%	8.35%	-1.04%	-13.64%	-0 04%	21.99%
Hispanic/Latino	7,791	7,081	10,136	11,293	10,194	
hispanic/Latino	24.45%	21.81%	34.19%	43.65%	34.04%	
White	19,612	18 540	11,413	11,071	16,969	
	61.54%	57.12%	38.50%	42.79%	56.66%	
Black/African	1,872	3,162	3,000	2,639	1,958	
American	5.87%	9.74%	10.12%	10.20%	6.54%	
American	102	15	57	56	156	
Indian/Alaska Native	0.32%	0.05%	0.19%	0.22%	0.52%	
Asian	2.398	3,439	4,768	786	599	
Asian	7.52%	10.59%	16.08%	3.04%	2.00%	
Native	17	40	64	13	1	
Hawaiian/Other	0.05%	0.12%	0.22%	0.05%	0.00%	
Other	N/A	N/A	N/A	N/A	N/A	
Other	N/A	N/A	N/A	N/A	N/A	
Too and the Design	77	183	210	14	70	
Two or More Races	0.24%	0.56%	0.71%	0.05%	0.23%	

	Trustee Area 1	Trustee Area 2	Trustee Area 3	Trustee Area 4	Trustee Area 5	Variance
Registered Voters	25,146	25,417	18,899	17,933	21.977	N/A

Conceptual Trustee Area Scenario D





#### Riverside Unified School District Conceptual Trustee Areas Scenario D

#### Total Population

	Trustee Area 1	Trustee Area 2	Trustee Area 3	Trustee Area 4	Trustee Area 5	Variance
Population	49 555	49,043	48,486	48,919	49 298	
Deculation Variance	495	-17	-574	-141	238	
Population Variance	1.00%	-0.03%	-1.18%	-0.29%	0.48%	2.18%
Hispanic/Latino	17,655	12,774	20,934	29,390	23,082	
hispanic/Latino	35.63%	26.05%	43 18%	60.08%	46.82%	
White	24,034	24,793	13.541	13,286	20,535	
vvnite	48.50%	50 55%	27.93%	27 16%	41.65%	
Black/African	2,701	4,226	4,203	3,495	2,969	
American	5.45%	8.62%	8.67%	7.14%	6.02%	
American	230	135	177	199	260	
Indian/Alaska Native	0.46%	0.28%	0.37%	0.41%	0.53%	
Asian	3,549	5,318	7,984	1,402	1,162	
Asian	7.16%	10.84%	16.47%	2.87%	2.36%	
Native	137	114	194	165	131	
Hawaiian/Other	0.28%	0.23%	0.40%	0.34%	0.27%	
Other	116	99	134	95	85	
Other	0.23%	0.20%	0.28%	0.19%	0.17%	
Total and Marca Design	1,133	1,584	1,319	887	1.074	
Two or More Races	2.29%	3.23%	2.72%	1.81%	2.18%	

## Population 18 and Over

	Trustee Area 1	Trustee Area 2	Trustee Area 3	Trustee Area 4	Trustee Area 5	Variance
Population	36,906	35,763	38,726	34,694	36,588	
Population Variance	371	-772	2,191	-1,841	53	
Population variance	1.01%	-2.11%	6.00%	-5.04%	0.14%	11.04%
Hispanic/Latino	11,441	8,195	14,496	18,699	14,937	
Hispanic/Latino	31.00%	22.91%	37.43%	53 90%	40.82%	
White	19,617	19,183	11,880	11,227	17,397	
	53.15%	53.64%	30,68%	32.36%	47.55%	
Black/African	2,047	3,144	3,360	2,704	2,265	
American	5.55%	8.79%	8.68%	7.79%	6.19%	
American	178	100	140	143	224	
Indian/Alaska Native	0.48%	0.28%	0.36%	0.41%	0.61%	
Asian	2,826	4.181	7.612	1,204	948	
Asian	7.66%	11.69%	19.66%	3.47%	2.59%	
Native	92	88	132	110	105	
Hawaiian/Other	0.25%	0.25%	0.34%	0.32%	0.29%	
Other	81	64	114	65	64	
Outer	0.22%	0.18%	0.29%	0.19%	0.17%	
Tue as Mars Danas	624	808	992	542	648	
Two or More Races	1.69%	2.26%	2.56%	1.56%	1.77%	

## Citizens by Voting Age Population Estimate (2005-2009)

	Trustee Area 1	Trustee Area 2	Trustee Area 3	Trustee Area 4	Trustee Area 5	Variance
Population	29,881	30,145	25,029	23,623	29,826	
Decidation Madaman	2,180	2,444	-2,672	-4,078	2,125	
Population Variance	7.87%	8.82%	-9.65%	-14.72%	7.67%	23.54%
Hispanic/Latino	7,387	6.820	8,269	9,775	8,162	
r noparno/Latino	24.72%	22.62%	33.04%	41.38%	27.37%	
White	18,557	17,409	10,043	10,075	17,421	
	62.10%	57.75%	40.13%	42.65%	58.41%	
Black/African	1,555	2,677	2,825	2,614	2,386	
American	5.20%	8.88%	11.29%	11.07%	8.00%	
American	167	115	245	54	275	
Indian/Alaska Native	0.56%	0.38%	0.98%	0.23%	0.92%	
Asian	1,593	2,517	2,809	879	899	
Asian	5.33%	8.35%	11.22%	3.72%	3.01%	
Native	36	125	188	14	85	
Hawaiian/Other	0.12%	0.41%	0.75%	0.06%	0.28%	
Other	N/A	N/A	N/A	N/A	N/A	
Other	N/A	N/A	N/A	N/A	N/A	
Tur as Mars Dans	586	482	650	212	598	
Two or More Races	1.96%	1.60%	2.60%	0.90%	2.00%	

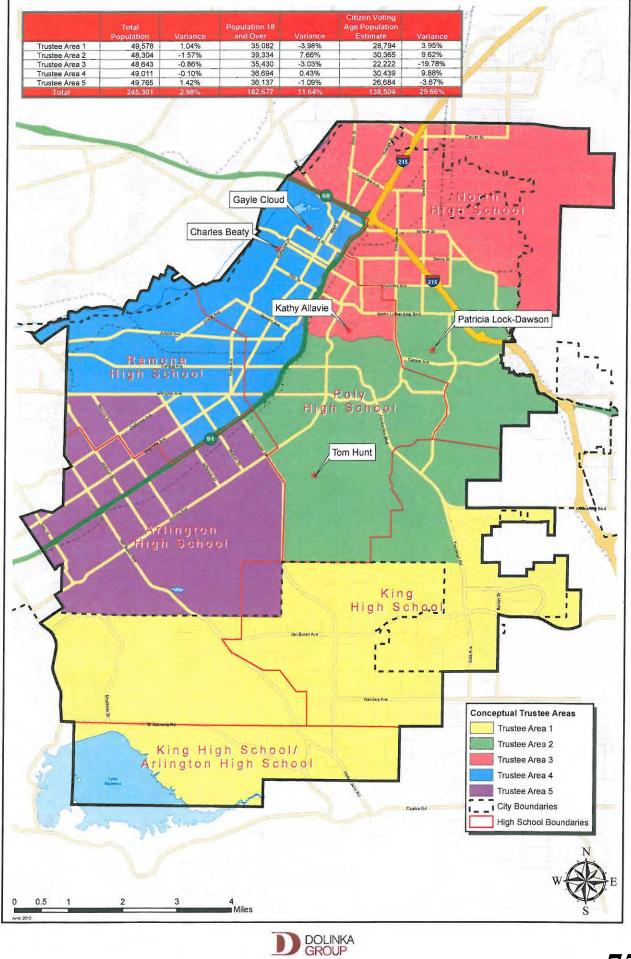
#### Citizens by Voting Age Population Estimate (2006-2010)

	Trustee Area 1	Trustee Area 2	Trustee Area 3	Trustee Area 4	Trustee Area 5	Variance
Population	31,258	32,325	29,952	25,872	30,389	1
Population Variance	1,299	2,366	-7	-4,087	430	
Population variance	4.34%	7.90%	-0.02%	-13.64%	1.43%	21.54%
Linearia/Latina	7,711	7,169	10,006	11,293	10,316	
Hispanic/Latino	24.67%	22.18%	33.41%	43.65%	33.95%	
White	19,205	18,645	11,554	11,071	17,130	
	61.44%	57.68%	38.58%	42.79%	56.37%	
Black/African	1,884	3,040	2,896	2,639	2,172	
American	6.03%	9.40%	9.67%	10 20%	7.15%	
American	101	20	42	56	167	
Indian/Alaska Native	0.32%	0.06%	0.14%	0.22%	0.55%	
A	2,276	3,249	5.153	786	526	
Asian	7 28%	10.05%	17.20%	3.04%	1.73%	
Native	13	42	62	13	5	
Hawaiian/Other	0.04%	0.13%	0.21%	0.05%	0.02%	
Other	N/A	N/A	N/A	N/A	N/A	
Other	N/A	N/A	N/A	N/A	N/A	
Tue as Mars Dasse	68	160	239	14	73	
Two or More Races	0.22%	0.49%	0.80%	0.05%	0.24%	

	Trustee Area 1	Trustee Area 2	Trustee Area 3	Trustee Area 4	Trustee Area 5	Variance
Registered Voters	24,636	25 494	19 521	17,933	21,788	N/A

Conceptual Trustee Area Scenario E





## Riverside Unified School District Conceptual Trustee Areas Scenario E

# Total Population

	Trustee Area 1	Trustee Area 2	Trustee Area 3	Trustee Area 4	Trustee Area 5	Variance
Population	49,578	48,304	48,643	49,011	49,765	
Population Variance	518	-756	-417	-49	705	
Population variance	1.04%	-1.57%	-0.86%	-0.10%	1.42%	2.98%
Hispanic/Latino	14,113	11,735	28,538	22,354	27,095	
hispanic/Launo	28.47%	24.29%	58.67%	45.61%	54.45%	
White	24,739	24,808	9,332	20,601	16,709	
vvinte	49.90%	51.36%	19.18%	42.03%	33.58%	
Black/African	3,695	3,428	4,568	3,315	2,588	
American	7.45%	7.10%	9.39%	6.76%	5.20%	
American	128	152	169	252	300	
Indian/Alaska Native	0.26%	0.31%	0.35%	0.51%	0.60%	
Asian	5,235	6,554	4,706	1,131	1,789	
Asian	10.56%	13.57%	9.67%	2.31%	3.59%	
Native	111	103	213	111	203	
Hawaiian/Other	0.22%	0.21%	0.44%	0.23%	0.41%	
Other	98	105	128	84	114	
Other	0.20%	0.22%	0.26%	0.17%	0.23%	
T	1,459	1,419	989	1.163	967	
Two or More Races	2.94%	2 94%	2.03%	2.37%	1.94%	

## Population 18 and Over

	Trustee Area 1	Trustee Area 2	Trustee Area 3	Trustee Area 4	Trustee Area 5	Variance
Population	35,082	39,334	35,430	36,694	36,137	
Population Variance	-1,453	2,799	-1,105	159	-398	
Population variance	-3.98%	7 66%	-3.03%	0.43%	-1 09%	11.64%
Hispanic/Latino	8,914	8,447	18,401	14,555	17,451	
Hispanic/Latino	25.41%	21.48%	51.94%	39.67%	48.29%	
White	18,627	20,872	8,085	17,543	14.177	
	53.10%	53.06%	22.82%	47.81%	39.23%	
Black/African	2,673	2,802	3,495	2,574	1,976	
American	7.62%	7.12%	9.86%	7.01%	5.47%	
American	87	121	132	222	223	
Indian/Alaska Native	0.25%	0.31%	0.37%	0.61%	0.62%	
Asian	3,934	6,003	4,400	954	1,480	
Asian	11.21%	15.26%	12 42%	2.60%	4.10%	
Native	85	77	135	89	141	
Hawaiian/Other	0.24%	0.20%	0.38%	0.24%	0.39%	
Other	52	94	96	66	80	
Outer	0.15%	0.24%	0.27%	0.18%	0.22%	
Tue to Mare Dance	710	918	686	691	609	
Two or More Races	2.02%	2.33%	1.94%	1.88%	1.69%	

## Citizens by Voting Age Population Estimate (2005-2009)

	Trustee Area 1	Trustee Area 2	Trustee Area 3	Trustee Area 4	Trustee Area 5	Variance
Population	28,794	30,365	22,222	30,439	26,684	
Population Variance	1,093	2,664	-5,479	2,738	-1,017	
Population variance	3.95%	9.62%	-19.78%	9.88%	-3.67%	29.66%
Hispanic/Latino	6,941	6,275	9,524	8,584	9.089	
Hispanic/Latino	24.11%	20.67%	42.86%	28.20%	34.06%	
White -	16,344	19,137	7,094	17,090	13,840	
	56.76%	63.02%	31.92%	56.15%	51.87%	
Black/African	2,296	1,676	3,202	2,830	2,053	
American	7.97%	5.52%	14 41%	9.30%	7.69%	
American	145	60	150	336	165	
Indian/Alaska Native	0.50%	0.20%	0.68%	1.10%	0.62%	
Asian	2,412	2,652	1,652	1,013	968	
Asian	8.38%	8.73%	7.43%	3.33%	3.63%	
Native	161	28	125	130	4	
Hawaiian/Other	0.56%	0.09%	0.56%	0.43%	0.01%	
0	N/A	N/A	N/A	N/A	N/A	
Other	N/A	N/A	N/A	N/A	N/A	
T	495	537	475	456	565	
Two or More Races	1.72%	1.77%	2.14%	1.50%	2.12%	

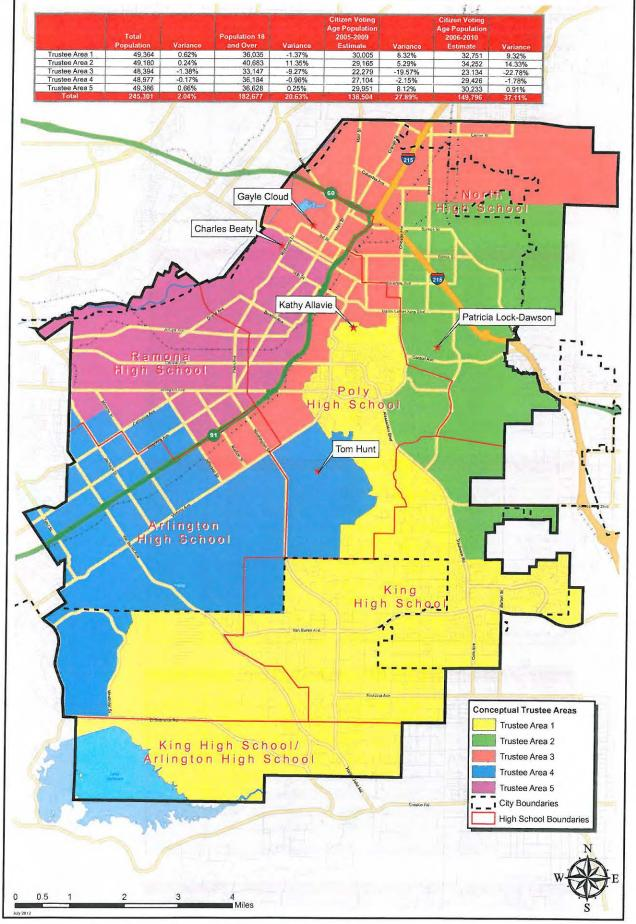
## Citizens by Voting Age Population Estimate (2006-2010)

	Trustee Area 1	Trustee Area 2	Trustee Area 3	Trustee Area 4	Trustee Area 5	Variance
Population	31,177	34,788	24,956	30,554	28,321	1
Des Johns Medanes	1,218	4,829	-5,003	595	-1,638	
Population Variance	4.06%	16.12%	-16.70%	1.99%	-5.47%	32.82%
Liberarie (Lesine	7.353	7,100	10,874	10,004	11,164	
Hispanic/Latino	23.58%	20.41%	43.57%	32.74%	39.42%	
White	17,993	20,454	7,858	17,278	14,022	
	57.71%	58 80%	31.49%	56.55%	49.51%	
Black/African	2,464	2,690	3,065	2,500	1,912	
American	7.90%	7.73%	12 28%	8 18%	6.75%	
American	32	43	30	147	134	
Indian/Alaska Native	0.10%	0.12%	0.12%	0.48%	0.47%	
Anton	3,177	4.248	2,966	544	1,055	
Asian	10 19%	12.21%	11.88%	1.78%	3.73%	
Native	49	11	54	8	13	
Hawaiian/Other	0.16%	0.03%	0.22%	0.03%	0.05%	
Other	N/A	N/A	N/A	N/A	N/A	
Outer	N/A	N/A	N/A	N/A	N/A	
Torrestore Deser	109	242	109	73	21	
Two or More Races	0.35%	0.70%	0.44%	0.24%	0.07%	

	Trustee Area 1	Trustee Area 2	Trustee Area 3	Trustee Area 4	Trustee Area 5	Variance
Registered Voters	24,410	27,452	17,119	22,039	18,352	N/A

AUSD Innovation in Education

Conceptual Trustee Area Scenario F





#### Riverside Unified School District Conceptual Trustee Areas Scenario F

#### Total Population

	Trustee Area 1	Trustee Area 2	Trustee Area 3	Trusten Arna 4	Trustee Area 5	Variance
Population	49,364	49,180	48,394	48.977	49,386	
Population Variance	304	120	-666	-83	326	
Population variance	0.62%	0.24%	-1.38%	-0 17%	0.66%	2.04%
Hispanic/Latino	12 902	1 13,385	32,622	21,949	22,977	
	26.14%	27.22%	67.41%	44.81%	46.53%	
White	26.851	19,796	9,194	19,780	20,568	
AALING	54.39%	40 25%	19.00%	40.39%	41.65%	
Black/African	3,423	4,653	3,734	2,627	3,157	
American	6.93%	9.46%	7.72%	5.36%	6.39%	
American	147	149	191	269	245	
Indian/Alaska Native	0.30%	0 30%	0.39%	0.55%	0.50%	
Asian	4.462	9,233	1.614	2,979	1.127	
Asian	9.04%	18.77%	3.34%	6.08%	2.28%	
Native	90	157	191	173	130	
Hawarian/Other	0 18%	0.32%	0.39%	0 35%	0.26%	
Other	90	141	89	120	80	
Other	0.20%	0 29%	0 18%	0.25%	0 16%	
Turn an Mary Dansa	1,390	1,666	759	1,080	1.102	
wo or More Races	2.82%	3.39%	1.67%	2.21%	2.23%	

#### Population 18 and Over

	Trustee Area 1	Trustee Area 2	Trustee Area 3	Trustee Area 4	Trustee Area 5	Variance
Population	36,035	40,683	33,147	36,184	36,628	
Population Variance	-500	4.148	-3 388	-351	93	
Population variance	-1.37%	11 35%	-9.27%	-0.96%	0.25%	20.63%
Hispanic/Latino	8,312	9,937	20.510	14,157	14.852	
	23.07%	24.43%	61.88%	39 13%	40.55%	
White	20.812	16,854	7,702	16,525	17,411	
white	57,75%	41.43%	23 24%	45.67%	47 53%	
Black/African	2.495	3,764	2,806	2,058	2,397	
American	6.92%	9.25%	8.47%	5.69%	6.54%	
American	106	1 117	141	207	214	
Indian/Alaska Native	0.29%	0.29%	0.43%	0.57%	0.58%	
Anlan	3,498	8,605	1.360	2.382	926	
Aslan	9.71%	21.15%	4 10%	6 58%	2.53%	
Native	67	109	126	121	104	
Hawaiian/Other	0.19%	0.27%	0.38%	0.33%	0.28%	
Albert .	62	123	57	82	64	
Other L	0 17%	0.30%	0 17%	0 23%	0.17%	
Two or More Races	683	1,174	445	652	660	
	1.90%	2,89%	1.34%	1.80%	1.80%	la martina

## Citizens by Voting Age Population Estimate (2005-2009)

	Trustee Area 1	Trustee Area 2	Trusten Arisa 3	Trustee Area 4	Trustee Area 5	Variance
Population	30,005	29,165	22,279	27,104	29,951	
Desidution Materia	2,304	1,464	-5.422	-597	2,250	
Population Variance	8.32%	5.29%	-19.57%	-2.15%	8 12%	27 89%
Hispanic/Latino	6,654	6,794	11,116	7,624	8,225	
Hispanic/Latino	22 18%	23 30%	49.89%	28.13%	27.46%	
White	18 185	15,023	7 336	15,826	17,135	
vvriite	60.61%	51.51%	32.93%	58.39%	57.21%	
Black/African	2,143	2.972	2 503	1,716	2,723	
American	7 14%	10 19%	11.23%	6.33%	9.09%	
American	128	63	249	171	245	
Indian/Alaska Native	0 43%	0.22%	1 12%	0.63%	0.82%	
Anton	2,216	3.437	827	1.233	984	
Asian	7.39%	11.78%	3.71%	4.55%	3.29%	
Native	117	115	110	21	85	
Hawaiian/Other	0.39%	0.39%	0.49%	0.08%	0.28%	
Other	N/A	N/A	N/A	N/A	N/A	
Other	N/A	N/A	N/A	N/A	N/A	
-	562	761	138	513	554	
Two or More Races	1.87%	2.61%	0.62%	1.89%	1.85%	

## Citizens by Voting Age Population Estimate (2006-2010)

	Trustee Area 1	Trustee Area 2	Trustee Area 3	Inustee Area 4	Trustee Area 5	Variance
Population	32.751	34,252	23.134	29,426	30.233	
Population Variance	2,792	4,293	-6,825	-533	274	
Population variance	9.32%	14 33%	-22 78%	-1.78%	0.91%	37.11%
Linearial ation	7,143	7,947	12,159	9.234	10.012	
Hispanic/Latino	21.81%	23.20%	52.56%	31.38%	33.12%	
White	20.368	16,330	7,575	16,177	17,155	
vvnite	62 19%	47.68%	32.74%	54.98%	56.74%	
Black/African	2,305	3,547	2.431	2.041	2,307	
American	7.04%	10.36%	10.51%	6.94%	7 63%	
American	44	25	32	123	162	
Indian/Alaska Native	0.13%	0.07%	0 14%	0.42%	0.54%	
Asian	2.758	6.034	893	1,786	519	
Asian	8.42%	17.62%	3.86%	6.07%	1 72%	
Native	24	51	37	18	5	
Hawaiian/Other	0.07%	0.15%	0.16%	0.06%	0.02%	
0	N/A	N/A	N/A	N/A	N/A	
Other	N/A	N/A	N/A	N/A	N/A	
-	109	318	7	47	73	
Two or More Races	0.33%	0.93%	0.03%	0.16%	0.24%	_

# Registered Voters<sup>[1]</sup>

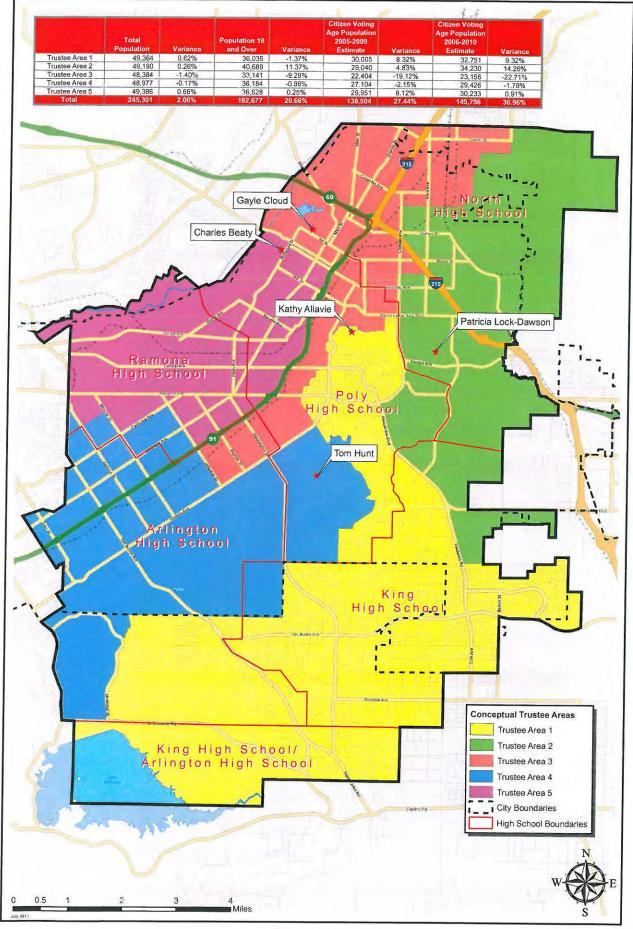
 Trustee Area 1
 Trustee Area 3
 Trustee Area 4
 Trustee Area 5
 Variance

 Registered Voters
 26,618
 23,833
 17,005
 20,443
 21,573
 N/A

 [1] Source: Statwide Database, University of Colffornie, Berkoley
 Erkoley
 100
 20,443
 21,573
 N/A

Conceptual Trustee Area Scenario G







## Riverside Unified School District Conceptual Trustee Areas Scenario G

#### Total Population

	Trustee Area 1	Trustee Area 2	Trustee Area 3	Trustee Area 4	Trustee Area 5	Variance
Population	49,364	49,190	48,384	48,977	49,386	
-	304	130	-676	-83	326	
Population Variance	0.62%	0.26%	-1.40%	-0.17%	0.66%	2.06%
Hispanic/Latino	12,902	13,308	32,699	21,949	22.977	
	26.14%	27.05%	67.58%	44.81%	46.53%	
	26.851	19,899	9.091	19,780	20,568	
White	54.39%	40.45%	18.79%	40.39%	41.65%	
Black/African American	3.423	4.641	3.746	2.627	3.157	
	6.93%	9.43%	7.74%	5.36%	6.39%	
American	147	149	191	269	245	
Indian/Alaska Native	0.30%	0.30%	0.39%	0.55%	0.50%	
	4.462	9.231	1,616	2.979	1,127	
Asian	9.04%	18.77%	3.34%	6.08%	2.28%	
Native	90	157	191	173	130	
Hawaiian/Other	0.18%	0.32%	0.39%	0.35%	0.26%	
	99	138	92	120	80	
Other	0.20%	0.28%	0.19%	0.25%	0 16%	
	1.390	1,667	758	1,080	1,102	
Two or More Races	2.82%	3.39%	1.57%	2.21%	2.23%	

## Population 18 and Over

	Trustee Area 1	Trustee Area 2	Trustee Area 3	Trustee Area 4	Trustee Area 5	Variance
Population	36.035	40,689	33,141	36,184	36,628	
	-500	4,154	-3,394	-351	93	
Population Variance	-1.37%	11.37%	-9.29%	-0.96%	0.25%	20.66%
Hispanic/Latino	8,312	9,881	20.566	14,157	14,852	
	23.07%	24 28%	62.06%	39.13%	40.55%	
White	20,812	16,932	7.624	16,525	17,411	
	57.75%	41.61%	23.00%	45.67%	47.53%	
Black/African American	2,495	3,755	2,815	2,058	2,397	
	6.92%	9.23%	8.49%	5.69%	6.54%	
American	106	117	141	207	214	
Indian/Alaska Native	0.29%	0.29%	0.43%	0.57%	0.58%	
40100	3,498	8,602	1,363	2,382	926	
Asian	9.71%	21.14%	4.11%	6.58%	2.53%	
Native	67	109	126	121	104	
Hawaiian/Other	0.19%	0.27%	0.38%	0.33%	0.28%	
0.1	62	120	60	82	64	
Other	0.17%	0.29%	0.18%	0.23%	1 0.17%	
	683	1,173	446	652	660	
Two or More Races	1.90%	2.88%	1.35%	1.80%	1.80%	

#### Citizens by Voting Age Population Estimate (2005-2009)

	Trustee Area 1	Trustee Area 2	Trustee Area 3	Trustee Area 4	Trustee Area 5	Variance
Population	30,005	29,040	22,404	27,104	29,951	
De la la Mariana	2,304	1,339	-5,297	-597	2,250	
Population Variance	8.32%	4.83%	-19.12%	-2.15%	8.12%	27.44%
Hispanic/Latino	6,654	6.762	11,148	7,624	8,225	
	22.18%	23.29%	49.76%	28.13%	27.46%	
140.14	18,185	14,992	7,367	15,826	17,135	
White	60.61%	51.63%	32.88%	58.39%	57.21%	
Black/African American	2,143	2,950	2,525	1,716	2,723	
	7.14%	10.16%	11.27%	6.33%	9.09%	
American	128	65	247	171	245	
Indian/Alaska Native	0.43%	0.22%	1.10%	0.63%	0.82%	
	2.216	3.429	835	1,233	984	
Asian	7.39%	11.81%	3.73%	4.55%	3.29%	
Native	117	115	110	21	85	
Hawaiian/Other	0.39%	0.40%	0.49%	0.08%	0.28%	
Other	N/A	N/A	N/A	N/A	N/A	
	N/A	N/A	N/A	N/A	N/A	
-	562	727	172	513	554	
Two or More Races	1.87%	2.50%	0.77%	1.89%	1.85%	

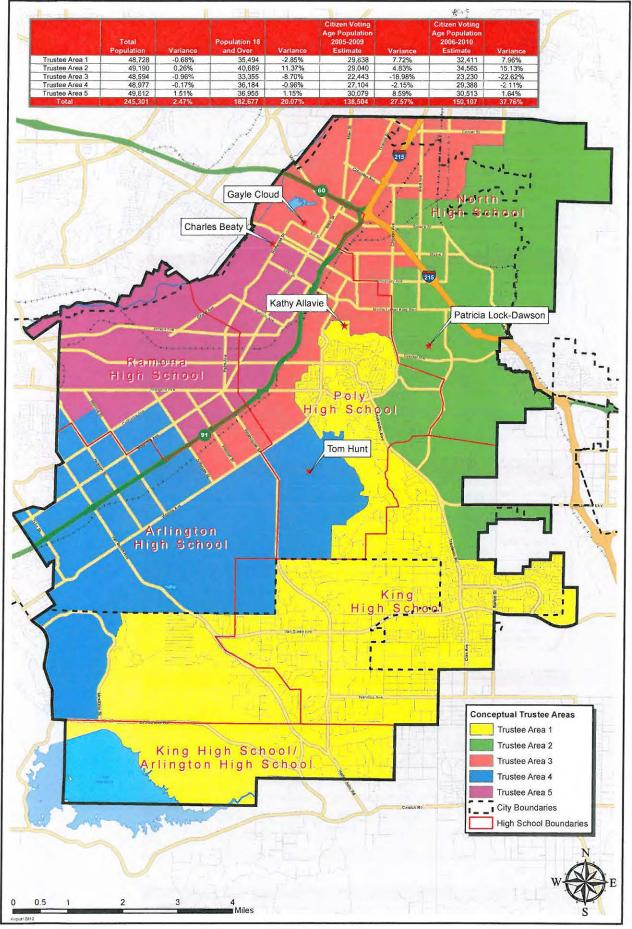
#### Citizens by Voting Age Population Estimate (2006-2010)

	Trustee Area 1	Trustee Area 2	Trustee Area 3	Trustee Area 4	Trustee Area 5	Variance
Population	32,751	34,230	23,156	29,426	30,233	
	2,792	4,271	-6,803	-533	274	
Population Variance	9.32%	14.26%	-22.71%	-1.78%	0.91%	36.96%
Hispanic/Latino	7,143	7,903	12,203	9,234	10,012	
	21.81%	23.09%	52.70%	31.38%	33.12%	
100-16-	20,368	16,369	7.536	16,177	17,155	
White	62.19%	47.82%	32.54%	54.98%	56.74%	
Black/African American	2.305	3,535	2,443	2,041	2,307	
	7.04%	10.33%	10.55%	6.94%	7.63%	
American	44	25	32	123	162	
Indian/Alaska Native	0.13%	0.07%	0.14%	0.42%	0.54%	
Autou	2,758	6,031	896	1,786	519	
Asian	8.42%	17.62%	3.87%	6.07%	1.72%	
Native	24	51	37	18	5	
Hawaiian/Other	0.07%	0.15%	0.16%	0.06%	0.02%	
	N/A	N/A	N/A	N/A	N/A	
Other	N/A	N/A	N/A	N/A	N/A	
	109	316	9	47	73	
Two or More Races	0.33%	0.92%	0.04%	0.16%	0.24%	-

	Trustee Area 1	Trustee Area 2	Trustee Area 3	Trustee Area 4	Trustee Area 5	Variance
Registered Voters	26,518	23,863	16,975	20,443	21,573	N/A

Conceptual Trustee Area Scenario H







# Riverside Unified School District Conceptual Trustee Areas Scenario H

	Trustee Area 1	Trustee Area 2	Trustee Area 3	Trustee Area 4	Trustee Area 5	Variance
Population	48,728	49,190	48,594	48,977	49,812	
Population Variance	-332	130	-466	-83	752	
	-0.68%	0.26%	-0.96%	-0.17%	1.51%	2.47%
10	12,749	13,308	32,654	21,949	23,175	
Hispanic/Latino	26.16%	27.05%	67.20%	44.81%	46.52%	
White	26,658	19,899	9,199	19,780	20,653	
	54.71%	40.45%	18.93%	40.39%	41.46%	
Black/African	3,347	4,641	3,702	2,627	3,277	
American	6.87%	9.43%	7.62%	5.36%	6.58%	
American	146	149	186	269	251	
Indian/Alaska Native	0.30%	0.30%	0.38%	0.55%	0.50%	
A	4,265	9,231	1,822	2,979	1.118	
Asian	8.75%	18.77%	3.75%	6.08%	2.24%	
Native	89	157	191	173	131	
Hawaiian/Other	0.18%	0.32%	0.39%	0.35%	0.26%	
Ollers	96	138	92	120	83	
Other	0.20%	0.28%	0.19%	0.25%	0.17%	
T	1,378	1,667	748	1,080	1,124	
Two or More Races	2.83%	3.39%	1.54%	2.21%	2.26%	

#### Population 18 and Over

	Trustee Area 1	Trustee Area 2	Trustee Area 3	Trustee Area 4	Trustee Area 5	Variance
Population	35,494	40,689	33,355	36,184	36,955	
Denulation Marianan	-1.041	4,154	-3,180	-351	420	
Population Variance	-2.85%	11.37%	-8.70%	-0.96%	1.15%	20.07%
Hispanic/Latino	8,196	9.881	20,548	14,157	14,986	
	23.09%	24.28%	61.60%	39.13%	40.55%	
M/bito	20,634	16.932	7,720	16,525	17,493	
White	58.13%	41.61%	23.14%	45.67%	47.34%	
Black/African American	2,443	3,755	2,767	2,058	2,497	
	6.88%	9.23%	8.30%	5.69%	6.76%	
American	105	117	138	207	218	
Indian/Alaska Native	0.30%	0.29%	0.41%	0.57%	0.59%	
Aalaa	3,314	8,602	1,556	2,382	917	
Asian	9.34%	21.14%	4.66%	6.58%	2.48%	
Native	66	109	126	121	105	
Hawaiian/Other	0.19%	0.27%	0.38%	0.33%	0.28%	
0#	59	120	60	82	67	
Other	0.17%	0.29%	0.18%	0.23%	0.18%	
T	677	1,173	440	652	672	
Two or More Races	1.91%	2.88%	1.32%	1.80%	1.82%	

#### Citizens by Voting Age Population Estimate (2005-2009)

	Trustee Area 1	Trustee Area 2	Trustee Area 3	Trustee Area 4	Trustee Area 5	Variance
Population	29,838	29,040	22,443	27,104	30,079	
Devid-the Medanes	2,137	1,339	-5,258	-597	2,378	
Population Variance	7.72%	4.83%	-18.98%	-2.15%	8.59%	27.57%
Hispanic/Latino	6.530	6,762	11,316	7,624	8,181	
	21.88%	23.29%	50.42%	28.13%	27.20%	
344.11	18,166	14,992	7,348	15,826	17,173	
White	60.88%	51.63%	32.74%	58.39%	57.09%	
Black/African American	2.141	2,950	2,416	1,716	2,834	
	7.18%	10.16%	10.77%	6.33%	9.42%	
American	128	65	227	171	265	
Indian/Alaska Native	0.43%	0.22%	1.01%	0.63%	0.88%	
	2,194	3,429	854	1,233	987	
Asian	7.35%	11.81%	3.81%	4.55%	3.28%	
Native	117	115	110	21	85	
Hawaiian/Other	0.39%	0.40%	0.49%	0.08%	0.28%	
Other	N/A	I N/A	N/A	N/A	N/A	
	N/A	N/A	N/A	N/A	N/A	
-	562	727	172	513	554	
Two or More Races	1.88%	2.50%	0.77%	1.89%	1.84%	

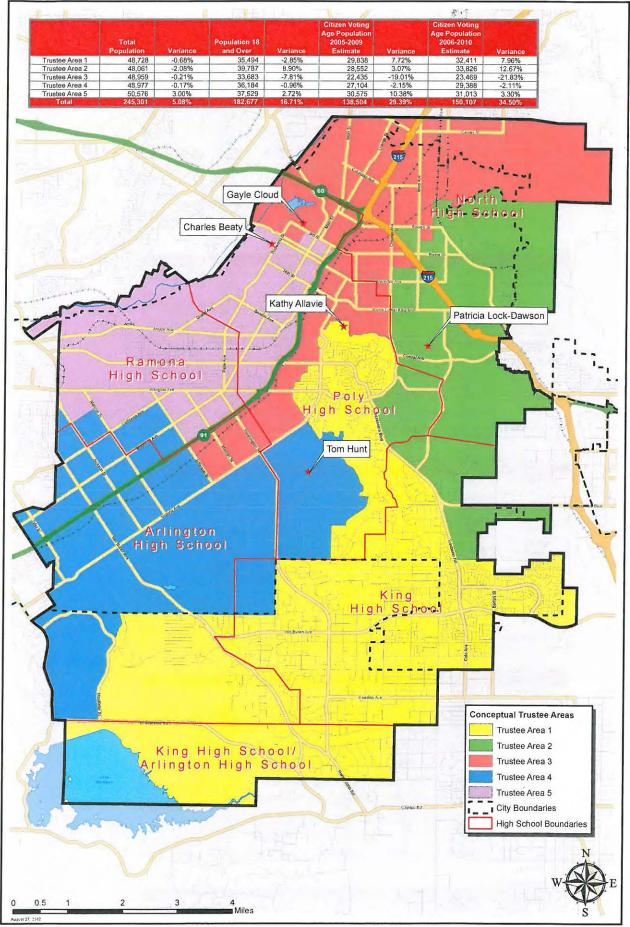
#### Citizens by Voting Age Population Estimate (2006-2010)

	Trustee Area 1	Trustee Area 2	Trustee Area 3	Trustee Area 4	Trustee Area 5	Variance
Population	32.411	34,565	23,230	29,388	30,513	-
Deside line Madages	2,390	4,544	-6,791	-633	492	
Population Variance	7.96%	15.13%	-22.62%	-2.11%	1.64%	37.76%
Lissasia/Latina	7,076	7,995	12,162	9,233	10,110	
Hispanic/Latino	21.83%	23.13%	52.35%	31.42%	33.13%	
White	20.265	16,557	7,572	16,136	17,243	
	62 53%	47.90%	32.60%	54.91%	56.51%	
Black/African American	2,259	3.554	2,398	2,041	2,401	
	6.97%	10.28%	10.32%	6.95%	7.87%	
American	44	25	28	123	166	
Indian/Alaska Native	0.14%	0.07%	0.12%	0.42%	0.54%	
Autos	2,634	6,063	1,026	1,790	513	
Asian	8.13%	17.54%	4.42%	6.09%	1.68%	
Native	24	53	36	18	6	
Hawaiian/Other	0.07%	0.15%	0.15%	0.06%	0.02%	
0.1	N/A	N/A	N/A	N/A	N/A	
Other	N/A	N/A	N/A	N/A	N/A	
	109	318	8	47	74	
Two or More Races	0.34%	0.92%	0.03%	0.16%	0.24%	

	Trustee Area 1	Trustee Area 2	Trustee Area 3	Trustee Area 4	Trustee Area 5	Variance
Registered Voters	26,186	23.863	17,164	20,443	21,716	N/A

Conceptual Trustee Area Scenario I







## Riverside Unified School District Conceptual Trustee Areas Scenario I

#### Total Population

	Trustee Area 1	Trustee Area 2	Trustee Area 3	Trustee Area 4	Trustee Area 5	Variance
Population	48,728	48,061	48,959	48,977	50,576	
Decidation Verinnes	-332	-999	-101	-83	1,516	
Population Variance	-0.68%	-2.08%	-0.21%	-0.17%	3.00%	5.08%
Hispanic/Latino	12,749	12,893	32,712	21,949	23,532	
hispanic/Launo	26.16%	26.83%	66.82%	44.81%	46.53%	
White	26,658	19,508	9,333	19,780	20,910	
vvnite	54.71%	40.59%	19.06%	40.39%	41.34%	
Black/African	3,347	4,447	3,802	2,627	3,371	
American	6.87%	9.25%	7.77%	5.36%	6.67%	
American	146	147	182	269	257	
Indian/Alaska Native	0.30%	0.31%	0.37%	0.55%	0.51%	
Asian	4,265	9,143	1,886	2,979	1,142	
Asian	8.75%	19.02%	3.85%	6.08%	2.26%	
Native	89	156	191	173	132	
Hawaiian/Other	0.18%	0.32%	0.39%	0.35%	0.26%	
0	96	135	95	120	83	
Other	0.20%	0.28%	0.19%	0.25%	0.16%	
Tore and Marrie Darres	1,378	1,632	758	1,080	1,149	
Two or More Races	2.83%	3.40%	1.55%	2.21%	2.27%	

#### Population 18 and Over

	Trustee Area 1	Trustee Area 2	Trustee Area 3	Trustee Area 4	Trustee Area 5	Variance
Population	35,494	39,787	33,683	36,184	37,529	
Population Variance	-1,041	3,252	-2,852	-351	994	
Population variance	-2.85%	8.90%	-7.81%	-0.96%	2.72%	16.71%
Hispanic/Latino	8,196	9,589	20,613	14,157	15,213	
Hispanic/Latino	23.09%	24.10%	61.20%	39.13%	40,54%	
White	20,634	16,583	7,842	16,525	17,720	
	58.13%	41.68%	23.28%	45.67%	47.22%	
Black/African	2,443	3,603	2,841	2,058	2,575	
American	6.88%	9.06%	8.43%	5.69%	6,86%	
American	105	115	135	207	223	
Indian/Alaska Native	0.30%	0.29%	0.40%	0.57%	0,59%	
Asian	3,314	8,521	1.613	2,382	941	
Asian	9.34%	21.42%	4,79%	6.58%	2.51%	
Native	66	108	126	121	106	
Hawaiian/Other	0.19%	0.27%	0.37%	0.33%	0.28%	
Other	59	117	63	82	67	
Other	0.17%	0.29%	0.19%	0.23%	0.18%	
T	677	1,151	450	652	684	
Two or More Races	1.91%	2.89%	1.34%	1.80%	1.82%	

#### Citizens by Voting Age Population Estimate (2005-2009)

	Trustee Area 1	Trustee Area 2	Trustee Area 3	Trustee Area 4	Trustee Area 5	Variance
Population	29,838	28,552	22,435	27,104	30,575	
Population Variance	2,137	851	-5,266	-597	2,874	
Population variance	7.72%	3.07%	-19.01%	-2.15%	10,38%	29.39%
Hispanic/Latino	6,530	6,669	11,231	7,624	8,359	
Hispanic/Launo	21.88%	23.36%	50.06%	28.13%	27.34%	
White	18,166	14,729	7,367	15,826	17,417	
	60.88%	51.59%	32.84%	58.39%	56.96%	
Black/African	2,141	2,885	2,428	1,716	2,887	
American	7.18%	10.10%	10.82%	6.33%	9.44%	
American	128	63	216	171	278	
Indian/Alaska Native	0.43%	0.22%	0.96%	0.63%	0.91%	
A	2,194	3,364	917	1,233	989	
Asian	7.35%	11.78%	4.09%	4.55%	3.23%	
Native	117	115	104	21	91	
Hawaiian/Other	0.39%	0.40%	0.46%	0.08%	0.30%	
04	N/A	N/A	N/A	N/A	N/A	
Other	N/A	N/A	N/A	N/A	N/A	
T	562	727	172	513	554	
Two or More Races	1.88%	2.55%	0.77%	1.89%	1.81%	

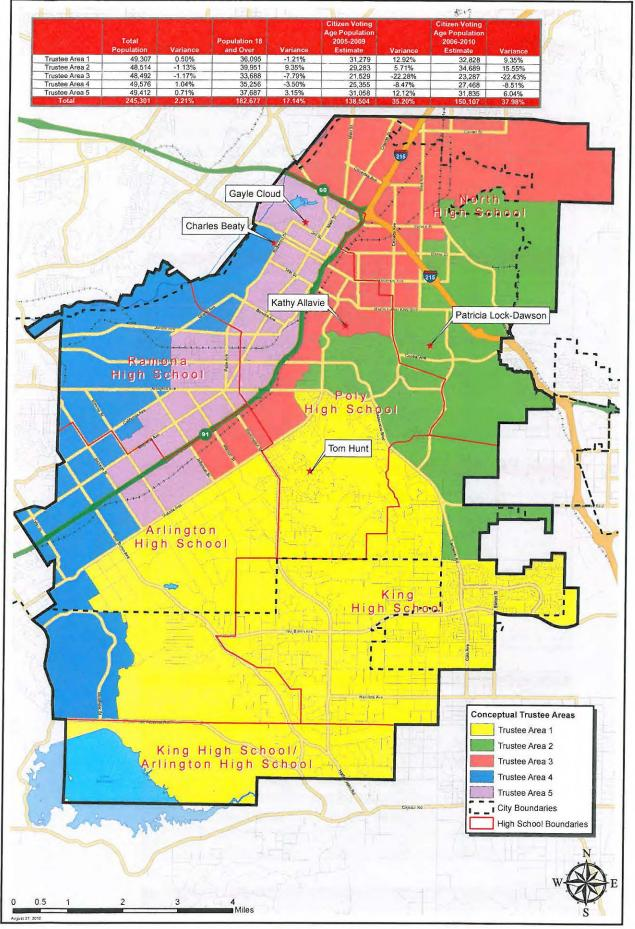
## Citizens by Voting Age Population Estimate (2006-2010)

	Trustee Area 1	Trustee Area 2	Trustee Area 3	Trustee Area 4	Trustee Area 5	Variance
Population	32,411	33,826	23,469	29.388	31,013	
Daniel - Can Madanas	2,390	3,805	-6,552	-633	992	
Population Variance	7.96%	12.67%	-21,83%	-2.11%	3.30%	34.50%
Liberarie / ating	7,076	7,795	12,187	9,233	10,285	
Hispanic/Latino	21.83%	23.04%	51.93%	31.42%	33.16%	
White	20,265	16,213	7,689	16,136	17,470	
	62.53%	47.93%	32.76%	54.91%	56.33%	
Black/African	2,259	3,409	2,469	2,041	2,475	
American	6.97%	10.08%	10.52%	6.95%	7.98%	
American	44	25	23	123	171	
Indian/Alaska Native	0.14%	0.07%	0.10%	0.42%	0.55%	
Asian	2,634	6,015	1,057	1,790	530	
Asian	8.13%	17.78%	4.50%	6.09%	1,71%	
Native	24	52	36	18	7	
Hawaiian/Other	0.07%	0.15%	0.15%	0.06%	0.02%	
Other	N/A	N/A	N/A	N/A	N/A	
Other	N/A	N/A	N/A	N/A	N/A	
T 11 D	109	317	8	47	75	
Two or More Races	0.34%	0.94%	0.03%	0.16%	0.24%	

	Trustee Area 1	Trustee Area 2	Trustee Area 3	Trustee Area 4	Trustee Area 5	Variance
Registered Voters	26,186	23,462	17,262	20,443	22,019	N/A

Conceptual Trustee Area Scenario J







#### Riverside Unified School District Conceptual Trustee Areas Scenario J

Total Population

	Trustee Area 1	Trustee Area 2	Trustee Area 3	Trustee Area 4	Trustee Area 5	Variance
Population	49.307	48,514	48,492	49,576	49,412	
	247	-546	-568	516	352	
Population Variance	0.50%	-1.13%	-1.17%	1.04%	0.71%	2.21%
1. Para da Araba Para	12,802	12,108	31,889	25,799	21,237	
Hispanic/Latino	25.96%	24.96%	65.76%	52.04%	42.98%	
140-11-	26,943	22,006	8,503	17,215	21,522	
White	54.64%	45.36%	17.53%	34.72%	43.56%	
Black/African	3,282	3,987	4,214	2,582	3,529	
American	6.66%	8.22%	8.69%	5.21%	7.14%	
American	153	136	179	247	286	
Indian/Alaska Native	0.31%	0.28%	0.37%	0.50%	0.58%	
4.15.4	4,522	8,407	2,646	2,478	1,362	
Asian	9.17%	17.33%	5.46%	5.00%	2.76%	
Native	95	149	191	180	126	
Hawaiian/Other	0.19%	0.31%	0.39%	0.36%	0.25%	
0.1	107	115	114	124	69	
Other	0.22%	0.24%	0.24%	0.25%	0.14%	
	1,403	1,606	756	951	1,281	
Two or More Races	2.85%	3.31%	1.56%	1.92%	2.59%	

#### Population 18 and Over

	Trustee Area 1	Trustee Area 2	Trustee Area 3	Trustee Area 4	Trustee Area 5	Variance
Population	36,095	39,951	33,688	35,256	37,687	
5 1 P 11 Pares	-440	3,416	-2,847	-1,279	1,152	
Population Variance	-1.21%	9.35%	-7.79%	-3.50%	3.15%	17.14%
I Reseated ation	8,242	9,016	20,171	16,298	14,041	
Hispanic/Latino	22.83%	22.57%	59.88%	46.23%	37.26%	
White	20,973	18.518	7,180	14,153	18,480	
	58.11%	46.35%	21.31%	40.14%	49.04%	
Black/African	2,410	3,221	3,174	1,920	2,795	
American	6.68%	8.06%	9.42%	5.45%	7.42%	
American	118	107	126	189	245	
Indian/Alaska Native	0.33%	0.27%	0.37%	0.54%	0.65%	
Asian	3,526	7,779	2,358	1,939	1,169	
Asian	9.77%	19.47%	7.00%	5.50%	3.10%	
Native	71	99	127	127	103	
Hawaiian/Other	0.20%	0.25%	0.38%	0.36%	0.27%	
Other	68	101	80	85	54	
Other	0.19%	0.25%	0.24%	0.24%	0.14%	
T	687	1,110	472	545	800	
Two or More Races	1.90%	2.78%	1.40%	1.55%	2 12%	

# Citizens by Voting Age Population Estimate (2005-2009)

	Trustee Area 1	Trustee Area 2	Trustee Area 3	Trustee Area 4	Trustee Area 5	Variance
Population	31,279	29,283	21,529	25,355	31,058	
Devideting Madagas	3,578	1,582	-6,172	-2,346	3,357	
Population Variance	12.92%	5.71%	-22.28%	-8.47%	12.12%	35.20%
Hispanic/Latino	6,726	6,381	10,815	8,129	8,362	
hispanic/Launo	21.50%	21.79%	50.23%	32.06%	26.92%	
144-11-	19,354	16,293	6,703	13,493	17,662	
White	61.88%	55.64%	31.13%	53.22%	56.87%	
Black/African	2,089	2,653	2,493	1,650	3,172	
American	6.68%	9.06%	11.58%	6.51%	10.21%	
American	178	63	129	196	290	
Indian/Alaska Native	0.57%	0.22%	0.60%	0.77%	0.93%	
40400	2,247	3.318	893	1,223	1,016	
Asian	7.18%	11.33%	4.15%	4.82%	3.27%	
Native	115	106	74	94	59	
Hawaiian/Other	0.37%	0.36%	0.34%	0.37%	0.19%	
0.0	N/A	N/A	N/A	N/A	N/A	
Other	N/A	N/A	N/A	N/A	N/A	
	570	469	422	570	497	
Two or More Races	1.82%	1.60%	1.96%	2.25%	1.60%	

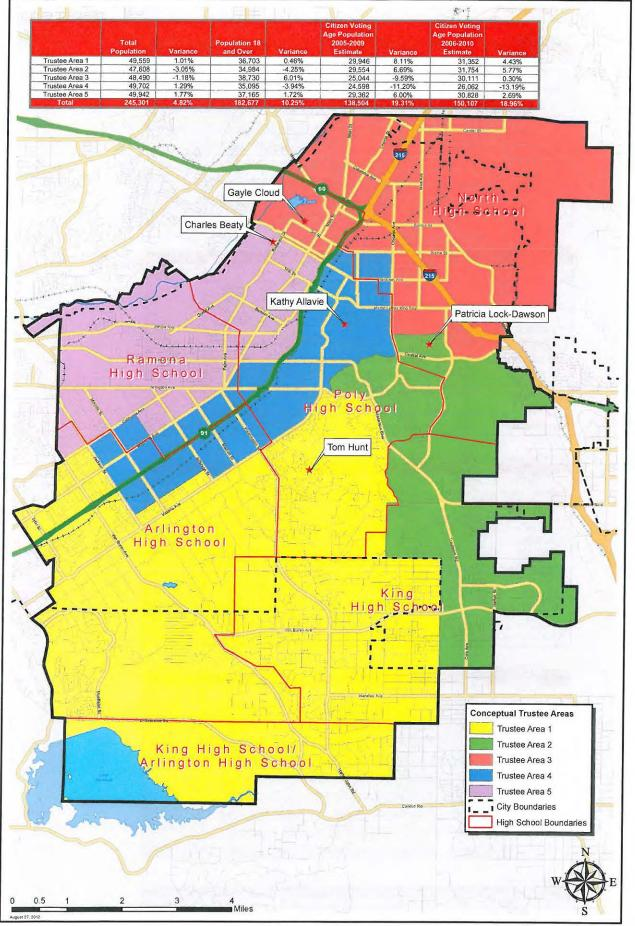
## Citizens by Voting Age Population Estimate (2006-2010)

	Trustee Area 1	Trustee Area 2	Trustee Area 3	Trustee Area 4	Trustee Area 5	Variance
Population	32,828	34,689	23,287	27,468	31,835	
B 10 16	2,807	4,668	-6,734	-2,553	1,814	
Population Variance	9.35%	15.55%	-22.43%	-8.51%	6.04%	37.98%
1 Margareta Margareta	7,080	7,715	11,709	10,128	9,944	
Hispanic/Latino	21.57%	22.24%	50.28%	36.87%	31.24%	
14.0.2	20.542	18,131	7,034	13,822	18,244	
White	62.57%	52.27%	30.21%	50.32%	57.31%	
Black/African	2.234	3,024	2,798	1,876	2,721	
American	6.81%	8.72%	12.02%	6.83%	8.55%	
American	58	28	21	126	153	
Indian/Alaska Native	0.18%	0.08%	0.09%	0.46%	0.48%	
	2,767	5,472	1,632	1,465	690	
Asian	8.43%	15.77%	7.01%	5.33%	2.17%	
Native	24	51	36	10	16	
Hawaiian/Other	0.07%	0.15%	0.15%	0.04%	0.05%	
	N/A	N/A	N/A	N/A	N/A	
Other	N/A	N/A	N/A	N/A	N/A	
2000.00.00.000	123	268	57	41	67	
Two or More Races	0.37%	0.77%	0.24%	0.15%	0.21%	

	Trustee Area 1	Trustee Area 2	Trustee Area 3	Trustee Area 4	Trustee Area 5	Variance
Registered Voters	26,600	24.997	16,747	19,716	21,312	N/A

Conceptual Trustee Area Scenario K







## Riverside Unified School District Conceptual Trustee Areas Scenario K

# Total Population

	Trustee Area 1	Trustee Area 2	Trustee Area 3	Trustee Area 4	Trustee Area 5	Variance
Population	49,559	47,608	48,490	49,702	49,942	
Population Variance	499	-1.452	-570	642	882	
Population variance	1.01%	-3.05%	-1.18%	1.29%	1.77%	4.82%
Hispanic/Latino	17,259	12,115	20,936	30,200	23,325	
hispanic/Launo	. 34.83%	25.45%	43.18%	60.76%	46.70%	
White	24,291	24,527	13,541	13,243	20,587	
vvnite	49.01%	51.52%	27.93%	26.64%	41.22%	
Black/African	2,654	4,082	4,205	3,494	3,159	
American	5.36%	8.57%	8.67%	7.03%	6.33%	
American	230	128	177	209	257	
Indian/Alaska Native	0.46%	0.27%	0.37%	0.42%	0.51%	
Astes	3,727	5.009	7,984	1,420	1,275	
Asian	7.52%	10.52%	16.47%	2.86%	2.55%	
Native	135	103	194	165	144	
Hawaiian/Other	0.27%	0.22%	0.40%	0.33%	0.29%	
04	106	103	134	96	90	
Other	0.21%	0.22%	0.28%	0.19%	0.18%	
To a set Marca Dansa	1,157	1,541	1,319	875	1,105	
Two or More Races	2.33%	3.24%	2.72%	1.76%	2.21%	

#### Population 18 and Over

	Trustee Area 1	Trustee Area 2	Trustee Area 3	Trustee Area 4	Trustee Area 5	Variance
Population	36,703	34,984	38,730	35,095	37,165	
Denvioline Verlagen	168	-1,551	2,195	-1,440	630	
Population Variance	0.46%	-4.25%	6.01%	-3.94%	1.72%	10.25%
I Remented atten	11,138	7,831	14,498	19,178	15,123	
Hispanic/Latino	30.35%	22.38%	37.43%	54.65%	40.69%	
SA/Le ta -	19.654	19,102	11,880	11,151	17,517	
White	53.55%	54.60%	30.67%	31.77%	47.13%	
Black/African	1,993	3,053	3,362	2,690	2,422	
American	5.43%	8.73%	8.68%	7.66%	6.52%	
American	180	95	140	153	217	
Indian/Alaska Native	0.49%	0.27%	0.36%	0.44%	0.58%	
A	2,943	3,965	7,612	1,226	1,025	
Asian	8.02%	11.33%	19.65%	3.49%	2.76%	
Native	87	85	132	110	113	
Hawaiian/Other	0.24%	0.24%	0.34%	0.31%	0.30%	
0.0	73	67	114	65	69	
Other	0.20%	0.19%	0.29%	0.19%	0.19%	
Tour and dama Damas	635	786	992	522	679	
Two or More Races	1.73%	2.25%	2.56%	1.49%	1.83%	

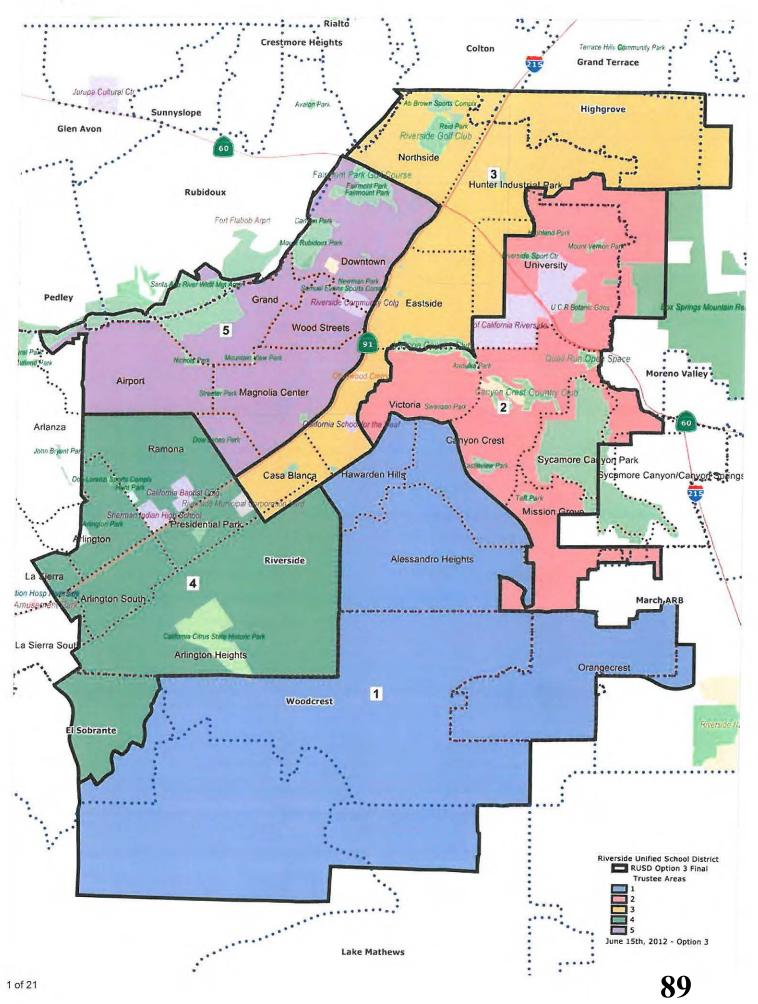
## Citizens by Voting Age Population Estimate (2005-2009)

	Trustee Area 1	Trustee Area 2	Trustee Area 3	Trustee Area 4	Trustee Area 5	Variance
Population	29,946	29,554	25,044	24,598	29,362	
Population Variance	2,245	1,853	-2,657	-3,103	1,661	
Population variance	8.11%	6.69%	-9.59%	-11.20%	6.00%	19.31%
Hispanic/Latino	7,288	6,539	8,273	9,924	8,389	
hispanic/Latino	24.34%	22.13%	33.03%	40.34%	28.57%	
White	18,542	17,471	10,046	10,613	16,833	
winte	61.92%	59.12%	40.11%	43.15%	57.33%	
Black/African	1,574	2,584	2,826	2,702	2,371	
American	5.26%	8.74%	11.28%	10.98%	8.08%	
American	147	115	245	69	280	
ndian/Alaska Native	0.49%	0.39%	0.98%	0.28%	0.95%	
Antan	1,741	2,280	2,816	999	861	
Asian	5.81%	7.71%	11.24%	4.06%	2.93%	
Native	56	105	188	14	85	
Hawaiian/Other	0.19%	0.36%	0.75%	0.06%	0.29%	
Other	N/A	N/A	N/A	N/A	N/A	
Other	N/A	N/A	N/A	N/A	N/A	
Ture and Maria Danas	598	460	650	277	543	
Two or More Races	2.00%	1. 1.56%	2.60%	1.13%	1.85%	

# Citizens by Voting Age Population Estimate (2006-2010)

	Trustee Area 1	Trustee Area 2	Trustee Area 3	Trustee Area 4	Trustee Area 5	Variance
Population	31,352	31,754	30,111	26,062	30,828	
Developing Marineses	1,331	1,733	90	-3,959	807	
Population Variance	4.43%	5.77%	0.30%	-13.19%	2.69%	18.96%
I Barratall Allan	7,719	6.846	10,046	11,584	10,381	
Hispanic/Latino	24.62%	21.56%	33.36%	44.45%	33.67%	
1411-11-2	19.225	18,702	11,581	10,977	17.288	
White	61.32%	58.90%	38.46%	42.12%	56.08%	
Black/African	1,834	2,967	2,909	2,625	2,318	
American	5.85%	9.34%	9.66%	10.07%	7.52%	
American	102	16	42	60	166	
Indian/Alaska Native	0.33%	0.05%	0.14%	0.23%	0.54%	
A	2,378	3,032	5,231	791	594	
Asian	7.58%	9.55%	17.37%	3.04%	1.93%	
Native	17	40	62	13	5	
Hawaiian/Other	0.05%	0.13%	0.21%	0.05%	0.02%	
Other	N/A	N/A	N/A	N/A	N/A	
Other	N/A	N/A	N/A	N/A	N/A	
	77	151	240	12	76	
Two or More Races	0.25%	0.48%	0.80%	0.05%	0.25%	

1	Trustee Area 1	Trustee Area 2	Trustee Area 3	Trustee Area 4	Trustee Area 5	Variance
Registered Voters	24,683	25,207	19,521	18,199	21,762	N/A



RUSD Option 3 : Table 1

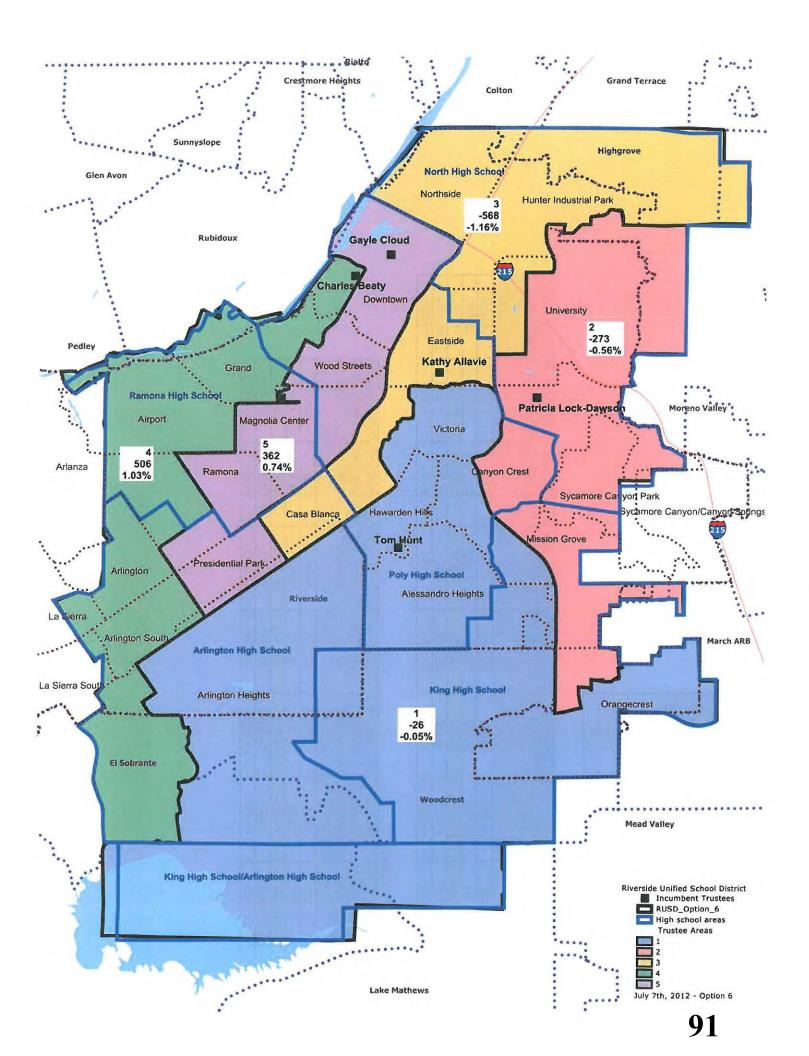
Area	Population (2010)	Deviation (2010)	%Deviation (2010)
-	48,626	-434	-0.88%
2	49,743	683	1.39%
3	48,492	-568	-1.16%
4	49,429	369	0.75%
5	49,011	-49	-0.10%

- non in inda								
Area	Latino (2010)	%Latino (2010)	oLatino (2010) Latino VAP (2010)	%Latino VAP Latino CVAP Latino CVAP %Latino CVAP %Latino CVAP (2010) (2005-2009) (2005-2009) (2006-2010) (2006-2010)	Latino CVAP (2005-2009)	%Latino CVAP (2005-2009)	Latino CVAP (2006-2010)	(2006-2010) (2006-2010)
-	12,831	26.39%	8,192	23.18%	6.546	22 10%	8 503	100 00
0	100.01				0:06		0000	0/ 67.77
N	12,364	24.86%	9,189	22.48%	6,425	21.53%	7.796	21.59%
3	31,889	65.76%	20,171	59.88%	10.815	50.28%	11 651	51 13%
4	24,397	49.36%	15,661	43.40%	8.049	%62.66	13 211	/000 00
5	22,354	45.61%	14,555	39.67%	8.584	28.18%	11 416	20,000/00

RUSD Option 3: Table 3

Area	Total Registration (2010G)	Spanish Surname Registration (2010G)	%Spanish Surname Registration (2010G)	Total Vote (2010G)	%Reg. Voter Turnout (2010G)	er Spanish %6 Surname Vote Surn (2010G) (2	%Spanish Surname Vote (2010G)
-	25,815	4,588	17.77%	16.175	62.66%	2 480	15 33%
2	25,751	4,439	17.24%	14,203	55 16%	1 927	12 570/
3	16,832	7,252	43.08%	7.038	41.81%	2 732	38 87%
4	19,022	5,322	27.98%	10.210	53 67%	2 3EO	0/ 70.00 /0/ 00
2	22,039	5.262	23.88%	11 582	50 55°/	2 105	10 170/

90



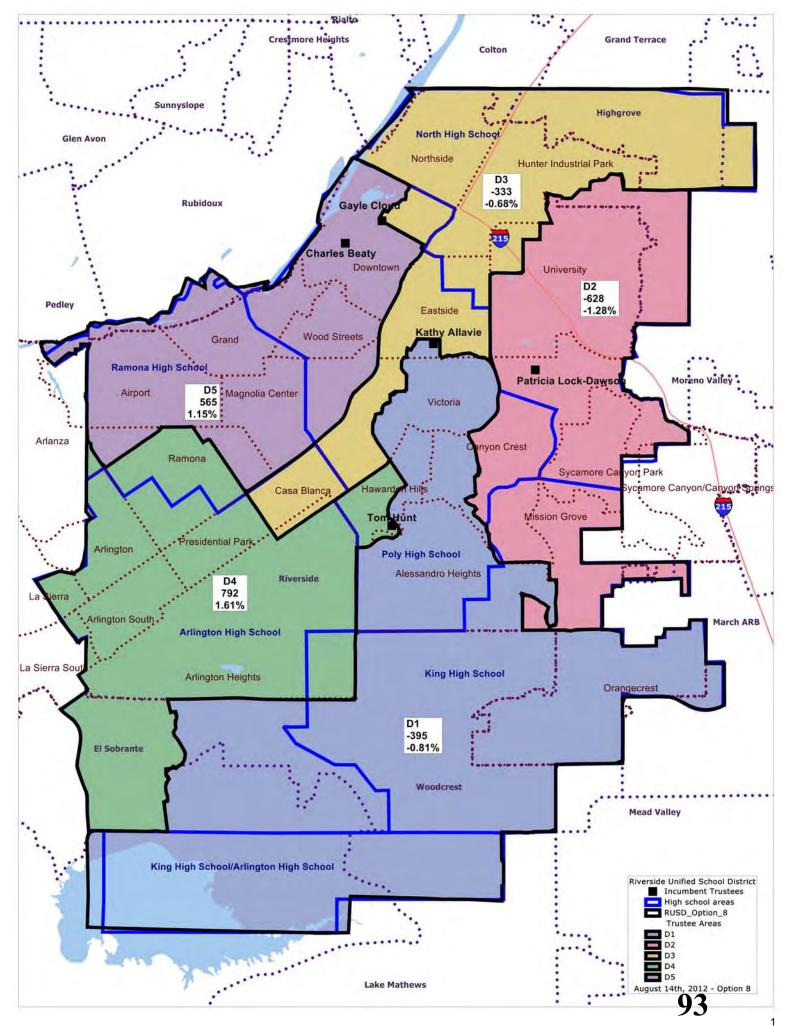
# RUSD Option 6 : Table 1

tion (2010) (2010) (2010)	4 -26 -0.05%	-273	2 -568 -1.16%	6 506 1.03%	10120 000 0
Population (2010)	49,034	48,787	48,492	49,566	001 01
Area	+	2	3	4	Ľ

real         Latino (2010)         %Latino VAP         Latino CVAP         %Latino CVAP         Latino CVAP         %Latino CVAP         % 20.65         % 317         \$25.2	IUSD	USD Option 6: Table 2	e 2						
12,363         25.21%         8,082         22.09%         7,122         20.82%         8,017         7,765	Area	Latino (2010)	%Latino (2010)	Latino VAP (2010)	%Latino VAP (2010)	Latino CVAP (2005-2009)	%Latino CVAP (2005-2009)	Latino CVAP (2006-2010)	% Latino CVAP (2006-2010)
12,547         25.72%         9,176         23.25%         5,985         22.72%         7,765           31,889         65.76%         20,171         59.88%         10,815         50.28%         11,651           25,776         52.00%         16,309         46.17%         8,301         32.83%         15,872           21,260         43.02%         14,030         37.30%         8,196         26.29%         9.462	-	12,363	25.21%	8,082	22.09%	7,122	20.82%	8.017	20.94%
31,889         65.76%         20,171         59.88%         10,815         50.28%         11,651           25,776         52.00%         16,309         46.17%         8,301         32.83%         15,872           21,260         43.02%         14,030         37.30%         8,196         26.29%         9.462	2	12,547	25.72%	9,176	23.25%	5,985	22.72%	7.765	22.41%
25,776         52.00%         16,309         46.17%         8,301         32.83%         15,872           21,260         43.02%         14,030         37.30%         8,196         26.29%         9,462	3	31,889	65.76%	20,171	59.88%	10,815	50.28%	11.651	51.13%
21,260 43.02% 14,030 37.30% 8,196 26.29% 9.462	4	25,776	52.00%	16,309	46.17%	8,301	32.83%	15.872	36.06%
	5	21,260	43.02%	14,030	37.30%	8,196	26.29%	9.462	29.29%

RUSD Option 6: Table 3

l otal Registration (2010G)	Spanish Surname Registration (2010G)	%Spanish Surname Registration (2010G)	Total Vote (2010G)	%Reg. Voter Turnout (2010G)	Spanish Surname Vote (2010G)	%Spanish Surname Vote (2010G)
27,720	4,629	16.70%	17,848	64.39%	2.504	14.03%
23,877	4,321	18.10%	12,673	53.08%	1,855	14.64%
16,832	7,252	43.08%	7,038	41.81%	2,732	38.82%
19,679	5,651	28.72%	10,449	53.10%	2,460	23.54%
21,351	5,010	23.46%	11.200	52.46%	2.045	18 26%



## RUSD Option 8 : Table 1

Area	Total Population (2010)	Deviation (2010)	%Deviation (2010)	Latino (2010)	%Latino (2010)	Latino VAP (2010)	%Latino VAP (2010)	Latino CVAP (2005-2009)	%Latino CVAP (2005-2009)
1	48,665	-395	-0.81%	12,694	26.08%	8,155	22.92%	6,639	21.85%
2	48,432	-628	-1.28%	12,453	25.71%	9,342	23.30%	6,372	22.62%
3	48,727	-333	-0.68%	32,806	67.33%	20,641	61.76%	11,162	50.48%
4	49,852	792	1.61%	23,176	46.49%	14,915	40.72%	7,869	28.78%
5	49,625	565	1.15%	22,706	45.76%	14,715	39.82%	8,377	27.46%

# RUSD Option 8: Table 2

Area	Total Registration (2010G)	Spanish Surname Registration (2010G)	%Spanish Surname Registration (2010G)	Total Vote (2010G)	%Reg. Voter Turnout (2010G)	Spanish Surname Vote (2010G)	%Spanish Surname Vote (2010G)
1	26,397	4,548	17.23%	16,671	63.15%	2,442	14.65%
2	24,030	4,408	18.34%	12,406	51.63%	1,815	14.63%
3	16,894	7,372	43.64%	7,299	43.20%	2,820	38.64%
4	20,196	5,308	26.28%	11,261	55.76%	2,433	21.61%
5	21,942	5,227	23.82%	11,571	52.73%	2,086	18.03%

## RUSD Scenario G : Table 1

Area	Total Population (2010)	Deviation (2010)	%Deviation (2010)	Latino (2010)	%Latino (2010)	Latino VAP (2010)	%Latino VAP (2010)	Latino CVAP (2005-2009)	%Latino CVAP (2005-2009)
1	49,364	304	0.62%	12,902	26.14%	8,312	23.07%	6,654	22.16%
2	49,190	130	0.27%	13,308	27.05%	9,881	24.28%	6,762	23.31%
3	48,384	-676	-1.38%	32,699	67.58%	20,566	62.06%	11,148	49.81%
4	48,977	-83	-0.17%	21,949	44.81%	14,157	39.13%	7,630	28.14%
5	49,386	326	0.66%	22,977	46.53%	14,852	40.55%	8,225	27.42%

# RUSD Scenario G: Table 2

Area	Total Registration (2010G)	Spanish Surname Registration (2010G)	%Spanish Surname Registration (2010G)	Total Vote (2010G)	%Reg. Voter Turnout (2010G)	Spanish Surname Vote (2010G)	%Spanish Surname Vote (2010G)
1	26,520	4,637	17.48%	16,574	62.50%	2,482	14.98%
2	23,947	4,513	18.85%	12,113	50.58%	1,817	15.00%
3	16,976	7,326	43.16%	7,391	43.54%	2,770	37.48%
4	20,443	5,103	24.96%	11,686	57.16%	2,366	20.25%
5	21,573	5,284	24.49%	11,444	53.05%	2,161	18.88%

## Difference between Option 8 and Scenario G: Table 1

Area	<b>Total Population</b>	Latino (2010)	%Latino (2010)	Latino VAP	%Latino VAP	Latino CVAP	%Latino CVAP
	(2010)			(2010)	(2010)	(2005-2009)	(2005-2009)
1	-699	-208	-0.05%	-157	-0.14%	-15	-0.32%
2	-758	-855	-1.34%	-539	-0.98%	-390	-0.69%
3	343	107	-0.26%	75	-0.30%	14	0.68%
4	875	1,227	1.67%	758	1.59%	239	0.64%
5	239	-271	-0.77%	-137	-0.73%	152	0.04%

Difference between Option 8 and Scenario G: Table 2

Area	Total Registration (2010G)	Spanish Surname Registration (2010G)	%Spanish Surname Registration (2010G)	Total Vote (2010G)	%Reg. Voter Turnout (2010G)	Spanish Surname Vote (2010G)	%Spanish Surname Vote (2010G)
1	-123	-89	-0.26%	97	0.66%	-40	-0.33%
2	83	-105	-0.50%	293	1.04%	-2	-0.37%
3	-82	46	0.48%	-92	-0.33%	50	1.16%
4	-247	205	1.32%	-425	-1.41%	67	1.36%
5	369	-57	-0.67%	127	-0.31%	-75	-0.86%

# **RESOLUTION NO. 2012/13-03**

# RESOLUTION OF THE BOARD OF EDUCATION OF THE RIVERSIDE UNIFIED SCHOOL DISTRICT RECOMMENDING THAT THE RIVERSIDE COUNTY COMMITTEE ON SCHOOL DISTRICT ORGANIZATION APPROVE AND ESTABLISH TRUSTEE AREAS FROM WHICH DISTRICT GOVERNING BOARD MEMBERS WILL BE ELECTED IN A BY-TRUSTEE AREA ELECTION PROCESS

**WHEREAS**, The Riverside Unified School District ("District") currently uses an at-large system of electing its governing board members; and

**WHEREAS**, In a by-trustee area system of election, candidates for the District's governing board (the "Board") must reside within a specific geographic subarea of the District called a "trustee area" and candidates are elected only by the voters of that trustee area; and

**WHEREAS**, One method of transitioning from an at-large electoral system to a by trustee area electoral system is for the school district board of trustees to petition the local county committee on school district organization by resolution to initiate the transition under California Education Code section 5019(c)(1); and

**WHEREAS**, the Riverside County Committee on School District Organization ("Committee") has indicated that it will initiate this process on behalf of the District at the District's request, and will consider any recommendation on specific trustee areas made by the District; and

**WHEREAS**, on June 18, 2012, the Board adopted Resolution No. 2011/12-87 recommending that the Committee approve a by-trustee area election process; and

**WHEREAS**, District staff and consultants have prepared proposed trustee area plans and recommendations, and community representatives have prepared proposed trustee area plans and recommendations (the "Plans") that the Board has considered (Scenarios A - K and Options 3, 6 and 8); and

**WHEREAS**, the Board has conducted public forums on May 14, 2012, May 15, 2012, and May 16, 2012, to receive public input and comment on the Plans developed at that time; and

**WHEREAS**, the Board has conducted a public hearing on May 21, 2012 to receive public input and comment on the Plans developed at that time; and

**WHEREAS**, at the Board's request, District staff and consultants met with community representatives on July 11, 2012 to garner a better understanding of community interests; and

WHEREAS, the Board has considered revised Plans on June 18, 2012, August 20, 2012 and September 4, 2012; and

**WHEREAS**, beginning May 7, 2012, the District staff posted all relevant information on the District's web site and has collected electronic messages as a means to receive public input and comment on the Plans; and

WHEREAS, the Board has considered all such public input and comment on the Plans; and

**WHEREAS**, the Board desires to adopt Plan I and hereby recommends Plan I to the Committee for its consideration based upon the findings, analysis and recommendations contained in the report attached hereto and incorporated herein as Exhibit "A"; and

**NOW THEREFORE**, be it resolved by the Board of Education of the Riverside Unified School District as follows:

- 1. That the above recitals are true and correct.
- 2. That the Board hereby adopts Plan I and recommends Plan I to the Committee for consideration and adoption.
- 3. That the Superintendent and/or his designee take all actions necessary to notify the Committee of the Board's determination forthwith and provide whatever assistance may be required by the Committee to complete the process.

ADOPTED, SIGNED AND APPROVED this 17th day of September, 2012.

Gayle CloudPresident of the Governing Board for theRiverside Unified School District

I, Kathy Allavie, Clerk of the Governing Board of the Riverside Unified School District, do hereby certify that the foregoing Resolution was adopted by the Governing Board of said District at a meeting of said Board held on the 17th day of September, 2012, and that it was so adopted by the following vote:

AYES:

NOES:

ABSTAIN:

ABSENT:

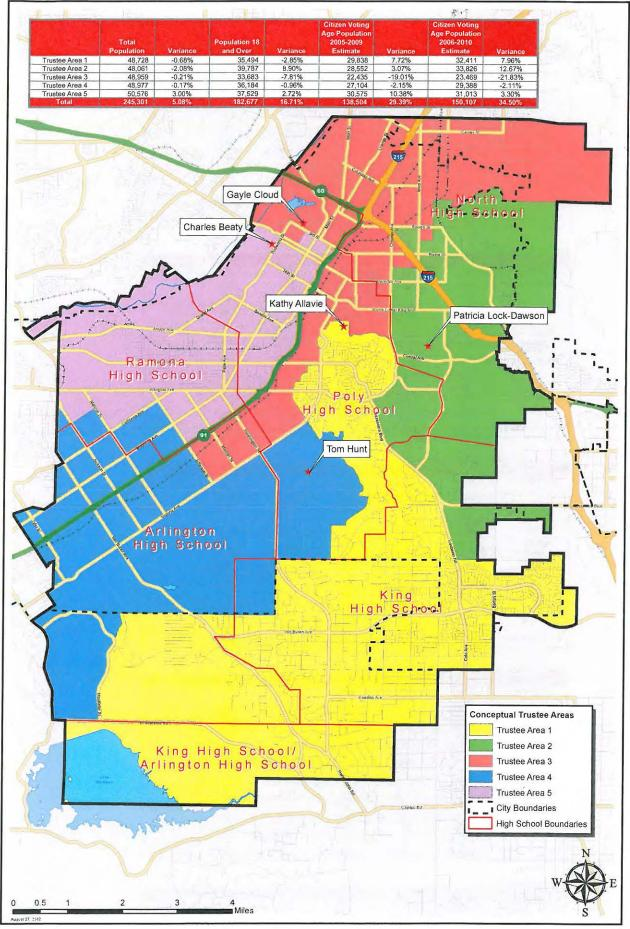
Kathy All	avie					
Clerk	of	the	Governing	Board	of	the
Riverside Unified School District						

# EXHIBIT "A"

# **REPORT ON TRUSTEE AREAS**

Conceptual Trustee Area Scenario I







#### Riverside Unified School District Conceptual Trustee Areas Scenario I

#### Total Population

	Trustee Area 1	Trustee Area 2	Trustee Area 3	Trustee Area 4	Trustee Area 5	Variance
Population	48,728	48,061	48,959	48,977	50,576	
Population Variance	-332	-999	-101	-83	1,516	
Population variance	-0.68%	-2.08%	-0.21%	-0.17%	3.00%	5.08%
Hispanic/Latino	12,749	12,893	32,712	21,949	23,532	
	26.16%	26.83%	66.82%	44.81%	46.53%	
White	26,658	19,508	9,333	19,780	20,910	
vvnite	54.71%	40.59%	19.06%	40.39%	41.34%	
Black/African American	3,347	4,447	3,802	2,627	3,371	
	6.87%	9.25%	7.77%	5.36%	6.67%	
American	146	147	182	269	257	
Indian/Alaska Native	0.30%	0.31%	0.37%	0.55%	0.51%	
Asian	4,265	9,143	1,886	2,979	1,142	
Asian	8.75%	19.02%	3.85%	6.08%	2.26%	
Native	89	156	191	173	132	
Hawaiian/Other	0.18%	0.32%	0.39%	0.35%	0.26%	
Other	96	135	95	120	83	
	0.20%	0.28%	0.19%	0.25%	0.16%	
Two or More Races	1,378	1,632	758	1,080	1,149	
	2.83%	3.40%	1.55%	2.21%	2.27%	

#### Population 18 and Over

	Trustee Area 1	Trustee Area 2	Trustee Area 3	Trustee Area 4	Trustee Area 5	Variance
Population	35,494	39,787	33,683	36,184	37,529	
Population Variance	-1,041	3,252	-2,852	-351	994	
Population variance	-2.85%	8.90%	-7.81%	-0.96%	2.72%	16.71%
Hispanic/Latino	8,196	9,589	20,613	14,157	15,213	
	23.09%	24.10%	61.20%	39.13%	40,54%	
18.8.11	20,634	16,583	7,842	16,525	17,720	
White	58.13%	41.68%	23.28%	45.67%	47.22%	
Black/African	2,443	3,603	2,841	2,058	2,575	
American	6.88%	9.06%	8.43%	5.69%	6,86%	
American	105	115	135	207	223	
Indian/Alaska Native	0.30%	0.29%	0.40%	0.57%	0,59%	
Asian	3,314	8,521	1.613	2,382	941	
Asian	9.34%	21.42%	4,79%	6.58%	2.51%	
Native	66	108	126	121	106	
Hawaiian/Other	0.19%	0.27%	0.37%	0.33%	0.28%	
Other	59	117	63	82	67	
	0.17%	0.29%	0.19%	0.23%	0.18%	
Two or More Races	677	1,151	450	652	684	
	1.91%	2.89%	1.34%	1.80%	1.82%	

#### Citizens by Voting Age Population Estimate (2005-2009)

	Trustee Area 1	Trustee Area 2	Trustee Area 3	Trustee Area 4	Trustee Area 5	Variance
Population	29,838	28,552	22,435	27,104	30,575	
Population Variance	2,137	851	-5,266	-597	2,874	
Population variance	7.72%	3.07%	-19.01%	-2.15%	10,38%	29.39%
Hispanic/Latino	6,530	6,669	11,231	7,624	8,359	
	21.88%	23.36%	50.06%	28.13%	27.34%	
White	18,166	14,729	7,367	15,826	17,417	
vvnite	60.88%	51.59%	32.84%	58.39%	56.96%	
Black/African	2,141	2,885	2,428	1,716	2,887	
American	7.18%	10.10%	10.82%	6.33%	9.44%	
American	128	63	216	171	278	
Indian/Alaska Native	0.43%	0.22%	0.96%	0.63%	0.91%	
A	2,194	3,364	917	1,233	989	
Asian	7.35%	11.78%	4.09%	4.55%	3.23%	
Native	117	115	104	21	91	
Hawaijan/Other	0.39%	0.40%	0.46%	0.08%	0.30%	
Other	N/A	N/A	N/A	N/A	N/A	
	N/A	N/A	N/A	N/A	N/A	
2	562	727	172	513	554	
Two or More Races	1.88%	2.55%	0.77%	1.89%	1.81%	

#### Citizens by Voting Age Population Estimate (2006-2010)

	Trustee Area 1	Trustee Area 2	Trustee Area 3	Trustee Area 4	Trustee Area 5	Variance
Population	32,411	33,826	23,469	29.388	31,013	
Population Variance	2,390	3,805	-6,552	-633	992	
	7.96%	12.67%	-21.83%	-2.11%	3.30%	34.50%
Hispanic/Latino	7,076	7,795	12,187	9,233	10,285	
hispanic/Latino	21.83%	23.04%	51.93%	31.42%	33.16%	
White	20,265	16,213	7,689	16,136	17,470	
VVnite	62.53%	47.93%	32.76%	54.91%	56.33%	
Black/African	2,259	3,409	2,469	2,041	2,475	
American	6.97%	10.08%	10.52%	6.95%	7.98%	
American	44	25	23	123	171	
Indian/Alaska Native	0.14%	0.07%	0.10%	0.42%	0.55%	
Asian	2,634	6,015	1,057	1,790	530	
Asian	8.13%	17.78%	4.50%	6.09%	1,71%	
Native	24	52	36	18	7	
Hawaiian/Other	0.07%	0.15%	0.15%	0.06%	0.02%	
Other	N/A	N/A	N/A	N/A	N/A	
	N/A	N/A	N/A	N/A	N/A	
Two or More Races	109	317	8	47	75	
	0.34%	0.94%	0.03%	0.16%	0.24%	

## Registered Voters<sup>[1]</sup>

 Trustee Area 1
 Trustee Area 2
 Trustee Area 3
 Trustee Area 4
 Trustee Area 5
 Variance

 Registered Voters
 26,186
 23,462
 17,262
 20,443
 22,019
 N/A

 [1] Source:
 Statwide Database, University of California, Berkeley



3380 14<sup>th</sup> Street • Riverside, CA • 92501

# Board Meeting Agenda September 17, 2012

Торіс:	Resolution No. 2012/13-13 - Resolution of the Board of Education of Riverside Unified School District Declaring Its Intention to Grant an Easement and Right-of-Way to the Riverside County Transportation Commission for a Temporary Construction Easement at 700 Highlander Drive and Declaring a Public Hearing
Presented by:	Marcus A. Ridley, Contract Analyst
Responsible Cabinet Member:	Michael H. Fine, Deputy Superintendent, Business Services and Governmental Relations
Type of Item:	Action
Short Description:	It is recommended that the Board of Education adopt Resolution No. 2012/13-13 to declare its Intention to Grant an Easement and Right-of-Way to the City of Riverside for a Temporary Construction Easement at 700 Highlander Drive and Declaring a Public Hearing.

# **DESCRIPTION OF AGENDA ITEM:**

Due to the extension of the Perris Valley Line Commuter Rail, it is necessary to grant a temporary construction easement along portions of the west and northwest property lines (along Watkins Drive) of Highland Elementary School, located at 700 Highlander Drive, to the Riverside County Transportation Commission ("County"). The temporary easement is to facilitate the construction and/or installation of tracks, catenary systems, drainage structures, utilities, signals, retaining walls, and slopes. The temporary easement also includes rehabilitation of the District's property at the conclusion of the project.

The County's right to use the property is for a period of eighteen (18) months from the Notice to Proceed. In addition to the restoration of the District's property, the County shall compensate the District in the amount of four thousand, two hundred and sixty dollars (\$4,260.00), as consideration.

The County has the option to extend the term of the easement for up to twenty-four (24) months, following the initial eighteen (18) month period. For the term extension, the County shall compensate the District in the amount of two dollars (\$2.00) per square foot, capitalized at nine percent (9%), or two hundred and thirty-seven dollars (\$237.00) per month (as rounded).

**FISCAL IMPACT:** Compensation in the amount of four thousand, two hundred and sixty dollars (\$4,260.00) will be provided to the District as consideration for the temporary easement. Compensation may increase by an additional five thousand, six hundred and eighty-eight dollars (\$5,688.00) if the option to extend the term for up to twenty-four (24) months, at a monthly rate of two hundred and thirty-seven dollars (\$237.00) per month, is exercised.

**RECOMMENDATION:** It is recommended that the Board of Education adopt Resolution 2012/13-13 - to declare its Intention to Grant an Easement and Right-of-Way to the Riverside County Transportation Commission for Temporary Construction Easement at 700 Highlander Drive, and Declaring a Public Hearing.

ADDITIONAL MATERIAL: Resolution No. 2012/13-13

Attached: Yes

# **RESOLUTION No. 2012/13-13**

# A RESOLUTION OF THE BOARD OF EDUCATION OF THE RIVERSIDE UNIFIED SCHOOL DISTRICT DECLARING ITS INTENTION TO GRANT AN EASEMENT AND RIGHT-OF-WAY TO THE RIVERSIDE COUNTY TRANSPORTATION COMMISSION FOR A TEMPORARY CONSTRUCTION EASEMENT AT 700 HIGHLANDER DRIVE, AND DECLARING A PUBLIC HEARING

RESOLVED, that it is the intention of the Board of Education pursuant to Sections 17556 through 17561, inclusive, of the Education Code, to grant an easement and right-of-way to the Riverside County Transportation Commission, a public agency of the State of California, as Grantee, its successors and assigns, an easement and right-of-way for TEMPORARY CONSTRUCTION EASEMENT purposes in, under, upon, over and along that certain real property as described in "Exhibit A" attached hereto and incorporated herein by this reference, located in the City of Riverside, County of Riverside, State of California.

NOTICE IS HEREBY GIVEN, that on the 1st day of October, 2012, at the hour of 5:30 p.m., a public meeting of the Board of Education of the Riverside Unified School District will be held in the Board Room located at 6735 Magnolia Avenue, Riverside, California, for a public hearing upon the question of granting an easement and right of way to the City of Riverside, a municipal corporation.

BE IT FURTHER RESOLVED, that staff is hereby directed to give notice of the aforesaid public meeting by posting copies of this Resolution, signed by members of the board, or by a majority thereof, in three (3) public places in the District, said posting to be completed not less than ten (10) days before the date of said public meeting, said copies to be posted at the Riverside Unified Board of Education Board Room, at the District Administration Offices, and a school site in the District, and by publishing a notice of the adoption of this Resolution once in the Press Enterprise, a newspaper of general circulation published in the Riverside Unified School District, and said publication to be made at least five (5) days before the date of said public meeting.

We certify that the Resolution above was duly adopted by the Board of Education of the Riverside Unified school District at its regular meeting held on September 17, 2012.

Mrs. Gayle Cloud, President Board of Education Mr. Tom Hunt, Member Board of Education

Dr. Charles Beaty, Vice-President Board of Education Mrs. Patricia Lock-Dawson, Member Board of Education

Mrs. Kathy Y. Allavie, Clerk Board of Education

# Exhibit "A"

## EXHIBIT 1 TO TEMPORARY CONSTRUCTION EASEMENT

## LEGAL DESCRIPTION

Real property in the City of Riverside, County of Riverside, State of California, described as follows:

Perris Valley Project 09-0461 Portion of APN: 251-060-016, 251-070-006 April 5, 2012 Page 1 of 1

#### EXHIBIT A HIGHLAND ELEMENTARY SCHOOL

#### LEGAL DESCRIPTION

Real property situated in the City of Riverside, County of Riverside, State of California, lying in Section 20, T.2 S., R.4 W., San Bernardino Base and Meridian, being portions of two parcels granted from Florence M. Groves to the Riverside City School District, first being described in that certain grant deed, recorded February 28, 1957, in Book 2047, at Page 201, of Official Records; and the second being a portion of that certain grant deed recorded October 21, 1957, in Book 2165, at Page 389, of Official Records, both in the Office of the County Recorder, Riverside County, being described as follows:

Being a strip of land of variable width lying easterly of the northeasterly right-of-way line of Parcel 3 as described in that certain Grant Deed and Grant of Easement to the Riverside County Transportation Commission, recorded March 30, 1993, as Instrument No. 116807, in said Office of the County Recorder, said northeasterly right-of-way line being more particularly described as follows:

**BEGINNING** at the intersection of the east line of the west one-half of the northwest one-quarter of said Section 20, with the said northeasterly right-of-way line of Parcel 3;

Thence along said northeasterly right-of way line, North 42°18'19" West, 295.00 feet to a point hereinafter referred to as Point 'A';

Thence continuing along said right-of-way line, North 42°18'19" West, 512.82 feet to the beginning of a curve concave northeasterly having a radius of 5,679.65 feet;

Thence northwesterly along said curve through a central angle of  $05^{\circ}01'29"$ , an arc distance of 498.09 feet to the most westerly corner of that certain parcel described in said (2165 O.R. 389).

Said strip of land shall be 20.00 feet in width lying easterly of and parallel with said right-of-way line from the Point of Beginning to Point 'A'; and 10.00 feet in width lying easterly of and parallel with said right-of-way line from Point 'A' to the northerly terminus.

Said strip of land shall also be lengthened or shortened so as to terminate southerly at the east line of said parcel described in (2047 O.R. 201), and terminate northerly at the northwesterly line of said parcel described in (2165 O.R. 389).

Containing an area of 15,782 square feet, more or less, or 0.36 acres, more or less as shown on the Plat, Exhibit "B" to Accompany Legal Description, attached and made a part hereof.

Bearings used in this description and its accompanying plat are based upon the California Coordinate System, Zone 6, North American Datum of 1983, epoch 2007.00. Distances are in ground. To obtain grid distances, multiply distances by the scale factor of 0.99997264.

**END OF DESCRIPTION** 

Prepared by: Michael A. Cusick, PLS P.L.S. No. 7885




H:\Projects\SCR090461\Survey\Boundary\Legal Descriptions, Highland School TCE.Doc, 5-Apr-12

# Exhibit "A"

# **EXHIBIT 2 TO TEMPORARY CONSTRUCTION EASEMENT**

# DEPICTION OF TEMPORARY CONSTRUCTION EASEMENT





3380 14<sup>th</sup> Street • Riverside, CA • 92501

# Board Meeting Agenda September 17, 2012

Topic:	Material revision of REACH Leadership Academy School of Math, Science and Technology Charter
Presented by:	Gloria Cowder, Director, Program Development and Extended Learning
Responsible Cabinet Member:	Mike Fine, Deputy Superintendent, Business Services and Governmental Relations
Type of Item:	Action
Short Description:	REACH has submitted a material revision of their Charter Petition in order to be eligible for funding under the Public Charter Schools Grant Program.

# **DESCRIPTION OF AGENDA ITEM:**

REACH Leadership Academy School of Math, Science and Technology is requesting a material revision of their Charter in order to be eligible for funding under the Public Charter Schools Grant Application administered by the California Department of Education. Element 8: Admission Requirements has been revised to clearly delineate: 1) students who will be exempt from the lottery, including existing students, 2) all preferences that will be employed in the lottery including existing students. The Governing Board of REACH approved the material revision at their July 30, 2012 board meeting. All material revisions of a Charter Petition require approval from the Board of Education of the authorizing agency.

# FISCAL IMPACT: None

**RECOMMENDATION:** It is recommended that the Board of Education approve the material revision of the charter of the REACH Leadership Academy School of Math, Science and Technology.

ADDITIONAL MATERIAL: Material revision of REACH Charter Petition-Admission Requirements

Attached: Yes

Material Revision to REACH Leadership Academy Charter School Petition. Approved by the REACH Leadership Academy Governing Board 30 July 2012 (*Revisions highlighted in yellow*)

# **ELEMENT 8: ADMISSION REQUIREMENTS**

# California Education Code 47605(b)(5)(H)

# I. Admission Policy

REACH Leadership Academy will admit all pupils who wish to attend the school as outlined in Education Code, section §47605(d)(2)(A).

Students shall be admitted in accordance with the provisions of law as prescribed in the Charter Schools Act or as said laws may in the future be amended. It will be a desire of REACH that students and their parents complete an agreement which stipulates the commitment to abide by all school rules, procedures, codes of behavior and dress, attendance and timeliness, participation in school activities, academic progress, and other matters deemed by the school to be essential for a successful learning environment. However, no student shall be excluded nor discouraged from attending if such an agreement is not completed.

# II. Admissions Requirements and Assurances.

There are no specific admission requirements for REACH other than submission of all proper paperwork and verification of all required health screening and immunizations. REACH shall not discriminate and will ensure that no person is subjected to discrimination on the basis of physical or mental disability, gender, nationality, race or ethnicity, color, religion, disability, sexual condition, sexual orientation, home language, or any other characteristic that is contained in the definition of hate crimes set forth in Section 422.55 of the Penal Code or against any person based upon the perception that the person has any of those characteristics or that person is associated with a person who has, or is perceived to have, any of those characteristics. [Ref. Education Code Section 47605 (d)(1)]. REACH will be non-sectarian in its programs, curriculum, and operations and will not charge tuition. REACH will adhere to all state and federal laws regarding the minimum age of students. The city or county that the student resides in will not determine admission eligibility. Enrollment and admission will remain the same for all students. Past academic performance, presence of an IEP, EL designation, or any other factor, other than expulsion from another school, will not be considered during the enrollment or admission stages.

# III. Open Enrollment

Open enrollment for REACH will commence March 1 through June 15. All pupils who wish to attend REACH and who are residents of California, regardless of place of residence will be admitted.

# IV. Public Random Lottery

Should the amount of pupils whom wish to attend REACH exceed the enrollment limit, a public random drawing (lottery) will take place to determine the school's enrollment per Education Code, Section 47605(d)(2)(B).

# **V.Lottery Process Communication**

The school will designate an application deadline of July 15, and only applications received prior to the deadline will be considered for the public random drawing. Public notice will be posted in a public location and the school website regarding the date and time of the public drawing once the deadline date has passed. All parents will be notified, within 7 days of enrollment closing, of the Lottery date and details via mail, email, and an automated phone message. The lottery will be conducted on a Saturday afternoon so all interested parties will be able to attend.

# VI. Fair Lottery Procedures

REACH will use a neutral proctor, such as the League of Women Voters to ensure the lottery procedures are fairly executed. The proctor will draw the pupil names and verify lottery procedures are fairly executed. REACH will keep a file documenting the fair execution of lottery procedures.

# VII. Lottery Preferences and Exemptions

REACH shall admit all students who wish to attend. Admission, except for in the case of a public random drawing, shall not be determined by the place of residence of the pupil or his or her parents. If there are more students who wish to attend than capacity, attendance, except for existing students of REACH, shall be determined by public random drawing by grade level. Admission preferences in the public random drawing as described in Education Code Section 47605(d)(2)(B) shall be given to the following students in the following order:

- a. Students already enrolled in REACH
- b. Children of Founding Families\*
- c. Children of REACH teachers
- d. Siblings of enrolled students
- e. Residents of the District

\*As defined by the REACH Board policy and definition of "Founding Family"

Material Revision to REACH Leadership Academy Charter School Petition. Approved by the REACH Leadership Academy Governing Board 30 July 2012 (*Revisions highlighted in yellow*)

Pursuant to federal and state guidelines, during any period of funding for the Public Charter Schools Grant Program ("PCSGP"), the following shall apply:

- 1) The public random drawing will be held as a single weighted public drawing.
  - a. Residents of the District will be given a 2:1 weighting factor, or as otherwise agreed upon with the District.
  - b. No other preferences other than "residents of the District" shall be used during the PCSGP funding period.
- The following categories of students will be exempt from the public random drawing:
  - a. Students already enrolled in REACH
  - b. Children of Founding Families
  - c. Children of REACH teachers
  - d. Siblings of enrolled students
- 3) No other exemptions other than those listed above in 2.a through 2.d shall be used during the PCSGP funding period.
- The sum of all exemptions for children of REACH teachers and children of Founding Families combined will not exceed 10% of total enrollment.

Per state law, REACH will follow school entrance age laws.

# VIII. Waiting List Development, Communication, Record Keeping

Once the grades are filled to capacity, applications will continue to be drawn and placed on a wait list in the order drawn. Should there be a waiting list for enrollment, those on that list will be offered enrollment when space is available and according to their position determined by the public random drawing.

# IX. Waiting List Communication

REACH will contact the parents/guardians of students who have been promoted off the waiting list and inform parents/guardians of the timeline in which they must respond by mail. Parents will have 10 business days to confirm enrollment acceptance and have one month to enroll their child.

# X. Lottery Procedures Record Keeping

REACH will document and keep on file the lottery procedures and fair execution of lottery procedures for review at all times.

Notwithstanding the foregoing, the school may refine lottery policies and procedures following the first year of operations in accordance with a written policy adopted by the governing authority of the school. A copy of the revised policy, designed to improve the school's lottery efforts, shall be provided to

# Material Revision to REACH Leadership Academy Charter School Petition. Approved by the REACH Leadership Academy Governing Board 30 July 2012 (*Revisions highlighted in yellow*)

Riverside Unified School District within 30 calendar days of approval by the REACH Board and prior to the enrollment period of the year in which the revised lottery policy will be implemented.

It will be at the discretion of Riverside Unified School District if any changed lottery procedures constitute a "Material Revision" to the charter. If it is deemed that such changes do constitute a Material Revision, REACH will proceed with all the proper measures to formally submit the revised policies for consideration by Riverside Unified School District.